
MEMBERSHIP REGISTRATIONS INSTRUCTIONS

Please us the following instructions to help you complete the membership registrations if you have any questions please contact me at john.stevens@nationalpal.org or call me at 908-596-8504.


IMPORTANT!!

Make sure to use your pal name for First Name and Last Name. Also use a PAL email address instead of your personal one if possible. (ex. **First Name:** National **Last Name:** PAL **Email:** Copsnkids@nationalpal.org)

1. Go to Nationalpal.org



2. Click on the Membership Tab



3. Scroll down and click on Apply For Membership

APPLY FOR MEMBERSHIP




4. Click Create Account



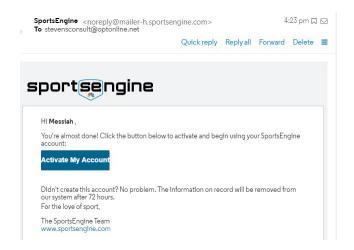
5. Complete form and click Sign Up Button



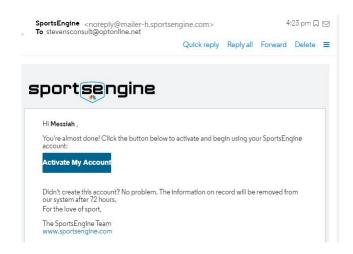
6. The following screen will appear when you click **Sign Up Button**



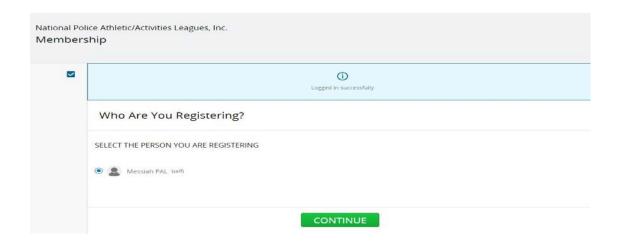
7. Retrieve the **Verification Email** from your email (example below)



8. Click on **Activate Button** in the email



9. The Activate Button will take you back to continue



Click on the **Continue Button** and complete all questions (you will need the following to complete the application):

EIN # (federal id number)

Duns Number (if you have one)

Sam.gov status (if you have one)

3 Documents (501C3, ByLaws, Chief's Letter)

Logo if you desire to upload

Click Continue

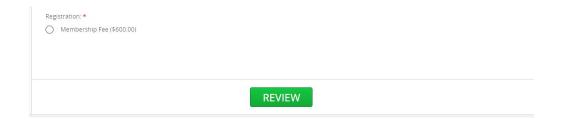
Before Checking out you can edit your answers on the Review Page

Check out button

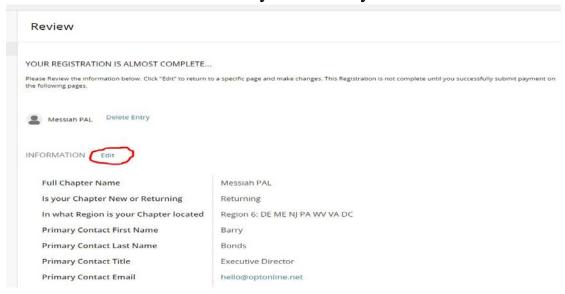
Choose Payment method (Credit Card, ACH, or Mail Check)

10. Hit the **Review Button** when questions complete

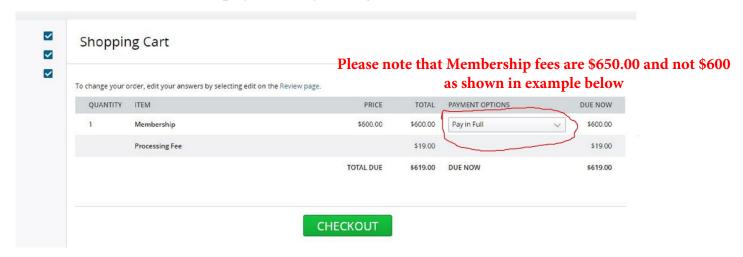
If you miss a questions (note that if there is an error you will have to reload your documents)



11. Click Continue Button after you review your answers



- 12. After review of page click **Continue Button** at bottom of page of the above picture
- 13. Pick the method of payment by using the circled **Payment Options** box below



Any questions please contact me John Stevens by email at <u>john.stevens@nationalpal.org</u> or by phone at 908-596-8504