# 2015-2016 8 & Under Membership Report



# TABLE OF CONTENTS

Background	Page 1
National Analysis	Page 2
New York Analysis	Pages 3-4
2 and 2 Challenge	Pages 5-6
New York's 2015-16 Association Performance	Pages 7-11
Local Association Analysis	Pages 12-54
Program Services Contact for Affiliate	Kevin Erlenbach
(719) 538-1119/ kevine@	@usahockey.org









This report focuses on the foundation of USA Hockey's player base – the 8 & under age category. It examines the entry-level age group at both the National and the Affiliate level for the past five seasons, as well as the past three seasons at the association level. The objective is to help all levels of USA Hockey's structure understand their past performance and create achievable growth goals for the 2016-17 season.

Recently, concentrated growth efforts in the 8 & under age category have produced positive results:

- 8 & under participation saw an increase for the third year in a row and four out of the last five seasons.
- During the 2015-16 season there were 107,703 players; the highest total in USA Hockey history.

By increasing the number of players at the 8 & under age level, associations are positively impacting growth at the older age levels. The table below demonstrates that recent growth at the 8 & under age level is improving the larger 9 to 14 age groups, thus supplementing long-term growth.

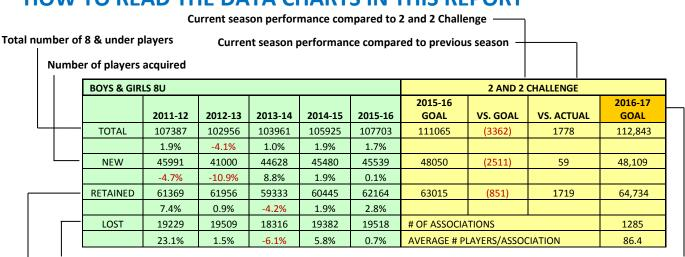
#### **TOTAL BOYS & GIRLS HOCKEY PARTICIPATION: AGES 9 THROUGH 14**

	2011-12	2012-13	2013-14	2014-15	2015-16
Participants	174,884	175,867	177,906	181,107	183,275
% increase	1.8%	0.6%	1.2%	1.8%	1.2%

In an effort to work more closely with local associations, USA Hockey has instituted the 2 and 2 Challenge. The 2 and 2 Challenge, further explained on page 5, is a comprehensive program that utilizes existing national growth programs, resources, and tools to help youth hockey leaders grow participation with their local associations. To achieve these growth goals, the 2 and 2 Challenge asks participating associations to add two new players and retain two additional players than the previous season's total.

Combining established growth initiatives with USA Hockey's American Development Model will ensure greater skill development and increased participation.

# HOW TO READ THE DATA CHARTS IN THIS REPORT



2 and 2 Challenge goals for the upcoming season, see pages 6 & 7 for more information

Number of players retained from the previous season

Number of players that left youth hockey



# 2015-16 KEY TAKEAWAYS—NATIONAL

# **Total**

- In 2015-16, the total number of players ages 8 & under increased by 1,778 (1.7%) to 107,703.
- With this increase, the 2015-16 season represents the largest total at the 8 & under level in USA Hockey history.

#### Acquisition

- New players increased from 45,480 to 45,539 in 2015-16, an addition of 59 (0.1%).
- This is the third consecutive season of growth in new players.
- This is the largest growth in new girl players from 8,299 last season to 9,341 (12.5%).

#### Retention

- Retained players increased by 1,719 (2.8%) to 62,164.
- This was a new record high for retained players.

#### **NATIONAL BOYS AND GIRLS 8U**

	2011-12	2012-13	2013-14	2014-15	2015-16
TOTAL	107387	102956	103961	105925	107703
%	1.9%	-4.1%	1.0%	1.9%	1.7%
NEW	45991	41000	44628	45480	45539
%	-4.7%	-10.9%	8.8%	1.9%	0.1%
RETAINED	61396	61956	59333	60445	62164
%	7.4%	0.9%	-4.2%	1.9%	2.8%
LOST	19229	19509	18316	19382	19518
%	23.1%	1.5%	-6.1%	5.8%	0.7%

# **NATIONAL BOYS 8U**

	2011-12	2012-13	2013-14	2014-15	2015-16
TOTAL	91199	87805	88168	89386	89353
%	1.4%	-3.7%	0.4%	1.4%	-0.04%
NEW	37875	33917	36744	37184	36198
%	-5.4%	-10.5%	8.3%	1.2%	-2.7%
RETAINED	53324	53888	51424	52202	53155
%	7.0%	1.1%	-4.6%	1.5%	1.8%
LOST	15149	15308	14559	15304	15463
%	22.7%	1.0%	-4.9%	5.1%	1.0%

#### **NATIONAL GIRLS 8U**

	2011-12	2012-13	2013-14	2014-15	2015-16
TOTAL	16188	15152	15794	16539	18350
%	4.5%	-6.4%	4.2%	4.7%	10.9%
NEW	8116	7085	7887	8299	9341
%	-1.0%	-12.7%	11.3%	5.2%	12.6%
RETAINED	8072	8067	7907	8240	9009
%	10.7%	-0.1%	-2.0%	4.2%	9.3%
LOST	4081	4201	3759	4082	4055
%	24.7%	2.9%	-10.5%	8.6%	-0.7%



# 2015-16 KEY TAKEAWAYS—NEW YORK

# Total

- The total number of players ages 8 & under in New York increased by 516 (5.0%) to 10,776.
- This is the second consecutive season New York has seen growth in total players.

#### Acquisition

- New players increased by 254 (5.8%) to 4,622.
- There was a five-year peak of new girls entering youth hockey with 851, an increase of 162 (23.5%).

#### Retention

- Retained players increased by 262 (4.4%) to 6,154.
- Both boys and girls saw growth in retention this past season.

# **NEW YORK BOYS AND GIRLS 8U**

	2011-12	2012-13	2013-14	2014-15	2015-16
TOTAL	10956	10422	10160	10260	10776
%	3.0%	-4.9%	-2.5%	1.0%	5.0%
NEW	4677	4191	4131	4368	4622
%	-1.9%	-10.4%	-1.4%	5.7%	5.8%
RETAINED	6279	6231	6029	5892	6154
%	7.0%	-0.8%	-3.2%	-2.3%	4.4%
LOST	1974	2194	2023	1970	1993
%	9.2%	11.1%	-7.8%	-2.6%	1.2%

#### **NEW YORK BOYS 8U**

	2011-12	2012-13	2013-14	2014-15	2015-16
TOTAL	9441	9044	8813	8893	9160
%	2.9%	-4.2%	-2.6%	0.9%	3.0%
NEW	3960	3538	3470	3679	3771
%	-0.5%	-10.7%	-1.9%	6.0%	2.5%
RETAINED	5481	5506	5343	5214	5389
%	5.5%	0.5%	-3.0%	-2.4%	3.4%
LOST	1576	1776	1623	1576	1636
%	9.0%	12.7%	-8.6%	-2.9%	3.8%

#### **NEW YORK GIRLS 8U**

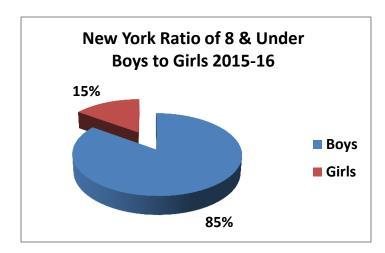
	2011-12	2012-13	2013-14	2014-15	2015-16
TOTAL	1515	1378	1347	1367	1616
%	3.8%	-9.0%	-2.2%	1.5%	18.2%
NEW	717	653	661	689	851
%	-9.1%	-8.9%	1.2%	4.2%	23.5%
RETAINED	798	725	686	678	765
%	19.1%	-9.1%	-5.4%	-1.2%	12.8%
LOST	398	418	400	394	357
%	9.9%	5.0%	-4.3%	-1.5%	-9.4%

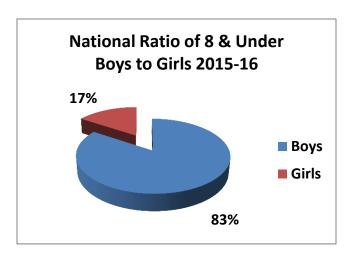


# **RATIO OF BOYS TO GIRLS—8 & UNDERS**

New York: Boys represented 85% of all 8 & under youth hockey participants, while girls represented 15%.

National: Boys represented 83% of all 8 & under youth hockey participants, while girls represented 17%.





# RETENTION INCREASES WITH AGE

Youth hockey retention increases with both age and seasons accrued. While retention rates increase from 10 & under on up, the overall growth of hockey relies on acquiring more 8 & under players.

New York's retention results for 2015-16 by age segment:

•	42.0% of all 4 Year Olds returned as 5 Year Olds	National Average 38.5%
•	56.8% of all 5 Year Olds returned as 6 Year Olds	National Average 56.2%
•	70.3% of all 6 Year Olds returned as 7 Year Olds	National Average 70.7%
•	77.5% of all 7 Year Olds returned as 8 Year Olds	National Average 77.2%

84.2% of all 10 & Under returned in 2015-16

91.1% of all 12 & Under returned in 2015-16

94.0% of all 14 & Under returned in 2015-16

National Average 92.1%

National Average 95.0%



# 2 AND 2 CHALLENGE

The 2 and 2 Challenge is a comprehensive growth program for local associations. The program guides youth hockey leadership through national programs and tools to reach their growth goals of acquiring two new players and retaining two additional players than the previous season's total.

To complete the 2 and 2 Challenge, associations utilize three programs that drive growth – **Retention**, **Acquisition** & **Conversion**.

# **RETENTION**—Welcome Back Week September 19<sup>th</sup>- 25<sup>th</sup>

Reaching out with a personal invitation to return to youth hockey is crucial. For this program, associations coordinate phone calls inviting families back to youth hockey.



# **ACQUISITION—Try Hockey For Free Days** November 12<sup>th</sup> & February 25<sup>th</sup>

Try Hockey events provide associations the opportunity to attract new families to the rink. Last season, over 26,000 kids were introduced to youth hockey through this program.



# **CONVERSION**—Transition Program

Children that sample youth hockey do not always become new hockey players. A low-cost, low-commitment program to easily transition families from trying hockey to participating in youth hockey programs will significantly increase the likelihood of adding more players. Examples of how this can be achieved is offering a Learn-to-Play program or mixing prospective players into existing beginner programs.



By taking advantage of these national programs, participating associations will be nationally recognized as achieving the 2 and 2 Challenge and be rewarded for their efforts.

To learn more and to accept the 2 and 2 Challenge, visit www.2and2Challenge.com or call (719) 538-1124.





# 2 AND 2 CHALLENGE GOALS

# **ASSOCIATION**

The 2 and 2 Challenge goals for every association are to add two new players and retain two additional players than the previous season's 8 & under player total.

Below is an example of an association that achieved their 2 and 2 Challenge goals from this past season and their new goals for 2016-17:

Previous three	e seasons re	esults —		2 an	2 and 2 Challenge results and goals		
BOYS & GIRLS_8 & UNDER				2 AND 2 CHALLENGE			
	2013-14	2014-15	2015-16	2015-16 GOAL	VS. GOAL	VS. ACTUAL	2016-17 GOAL
TOTAL	64	79	84	83	5	5	88
NEW	32	42	44	44	0	2	46
RETAINED	32	37	40	39	1	3	42
LOST	25	15	14				

If the 2 and 2 Challenge goals are achieved again in 2016-17, this program will enjoy a 4.8% increase.

• TOTAL: 46 new + 42 retained = 88 total players

• **NEW:** 44 + 2 = 46 new players

• **RETAINED:** 40 + 2 = 42 retained players

# **NEW YORK**

NEW YORK	W YORK 2015-16 2015-16 GOAL ACTUAL		2016-17 GOAL
TOTAL	10,768	10,776	11,280
NEW	4,622	4,622	4,874
RETAINED	6,146	6,154	6,406

Based on 126 associations that registered 5 players or more, the 2016-17 goals are:

• TOTAL: 10,766 + 504 = 11,280 (4.7%)

• **NEW:** 4,622 + 252 = **4,874 (5.5%)** 

• **RETAINED:** 6,154 + 252 = **6,406 (4.1%)** 

# **NATIONAL**

NATIONAL	2015-16 GOAL	2015-16 ACTUAL	2016-17 GOAL
TOTAL	111,065	107,703	112,843
NEW	48,050	45,539	48,109
RETAINED	63,015	62,164	64,734

Based on 1,285 associations that registered 5 players or more, the 2016-17 goals are:

• TOTAL: 107,703 + 5,140 = 112,843 (4.8%)

• **NEW**: 45,539 + 2,570 = **48,109 (5.6%)** 

• **RETAINED:** 62,164 + 2,570 = **64,734 (4.1%)** 



# **ASSOCIATIONS ACCOMPLISHING THEIR 2 AND 2 CHALLENGE GOALS**

While many associations experienced growth, only Aurora Ice Youth Hockey, Buffalo Bisons, Canton Pee Wee Hockey, Center State, Chazy Youth Hockey Inc., City Ice Pavilion, Clifton Park Youth Hockey Association, Fulton Youth Hockey, Ice Hockey in Harlem, Louisville Minor Hockey Association, Malone Minor Hockey, Nassau County Hockey, North Franklin Sports Inc., Olean Area Youth Hockey, Richmond Thunder, Rye Rangers Hockey Club, Saranac Lake Pee Wee Hockey, Saugerties Hockey Association, Town of Tonawanda Youth Parks and Rec Dept., Tri County Youth Hockey, Wheatfield Blades Hockey and Winter Club successfully met their 2 and 2 Challenge goals of growing by two for both new and retained players.

# **NEW YORK'S 2015-16 ASSOCIATION PERFORMANCE**

<u>Association</u>	<u>Net Growth</u>
1. Prestige Worldwide Youth Hockey	+164
2. Saugerties Hockey Association	+104
3. Superior Ice Rink Youth Hockey	+90
4. Finger Lakes Regional Hockey Association	+63
5. Webster Youth Hockey	+50
6. Thousand Island Youth Hockey Association	+48
7. Fulton Youth Hockey	+47
8. Rye Rangers Hockey Club	+42
9. Central Park Ice Hockey	+39
10. Amherst Youth Hockey	+37
11. Malone Minor Hockey	+37
12. Lockport Youth Hockey Association	+36
13. Tri County Youth Hockey	+33
14. Buffalo Bisons	+29
15. Canton Pee Wee Hockey	+29
16. Whitestown Youth Hockey Association	+28
17. Olean Area Youth Hockey	+27
18. Ice Hockey in Harlem	+26
19. Nassau County Hockey	+26
20. Wheatfield Blades Hockey	+25
21. Hudson Valley Polar Bears	+23



22. White Plains Plainsmen	+22
23. City Ice Pavilion	+21
24. Richmond Thunder (Staten Island Rangers)	+17
25. Ithaca Youth Hockey Association	+16
26. Chazy Youth Hockey Inc.	+15
27. Clifton Park Youth Hockey Association	+15
28. Louisville Minor Hockey Association	+15
29. North Franklin Sports Inc.	+14
30. Great Neck Park District Youth	+13
31. Mamaroneck (Town of)	+13
32. Gulls Amateur Hockey Association	+12
33. Town of Tonawanda Youth Parks & Rec Dept.	+12
34. Westchester Vipers Hockey Association	+12
35. Buffalo Stars Hockey Association	+10
36. Westchester Hockey Organization (Mount Vernon Hockey Club)	+10
37. Genesee Amateur Hockey Association	+9
38. Saranac Lake Pee Wee Hockey	+9
39. World Ice Arena	+9
40. Aurora Ice Youth Hockey	+8
41. Riverbank State Park	+8
42. Team Westchester Hockey Association	+8
43. Winter Club	+8
44. Center State	+7
45. Monroe County Youth Hockey	+7
46. North Country Youth Hockey Inc.	+7
47. Palisades Predators Hockey Club	+7
48. Valley Youth Hockey Association	+7
49. Brewster Hockey	+6
50. Oswego Minor Hockey Association Inc.	+6



51. Thomas Creek Ice Arena Adults	+6
52. West Point Jr. Black Knights Youth Hockey	+6
53. Lewis County	+5
54. Tupper Lake Youth Hockey	+5
55. Camillus Youth Hockey Association	+4
56. Lake Placid Youth Athletic Association	+3
57. Cheektowaga Rec Hockey	+2
58. Mamaroneck Youth Hockey	+2
59. Massena Minor Hockey Association	+2
60. North Park Hockey	+2
61. Onondaga Youth Hockey	+2
62. Binghamton Blizzard Girls Hockey Association	+1
63. Long Island Edge Skating Club	+1
64. Northern Chautauqua County Youth Hockey	+1
65. Salmon River Hockey	+1
66. Adirondack Youth Hockey Association	0
67. Auburn Hockey Club	0
68. Clinton Comets Youth Hockey Association	0
69. Dix Hills Mites	0
70. Mid State Youth Hockey Association	0
71. New York City Cyclones Inc.	0
72. Wheelchair Sports Fed-NY Sled Rangers	0
73. Bedford-Katonah Hockey Association	-1
74. CNY Bobcats	-1
75. Geneseo Livingston Blues	-1
76. Southtown Stars AHA	-1
77. Tri-Town Minor Hockey	-1
78. Cortland County Youth Hockey	-2
79. Geneva Generals Hockey Organization Inc.	-2



80. The Long Beach Lightning (New York Apple Core)	-2
81. Beaver Dam Winter Sports Club	-3
82. IceCat Amateur Hockey Club (Green Machine IceCats)	-3
83. Long Island Rebels	-3
84. Saratoga Youth Hockey Incorporated	-3
85. Cazenovia Park Hockey Association	-4
86. Corning Youth Hockey	-6
87. Southern Tier Hockey Association	-6
88. Potsdam Junior Hockey	-7
89. Tompkins Girls Hockey	-7
90. Bethlehem Youth Hockey	-9
91. Saints Hockey Club	-10
92. Elmira Hockey Association	-10
93. PAL Ice Hockey	-10
94. Suffolk Blue Knights	-10
95. Watertown Hockey Association	-10
96. Chautauqua County Youth Hockey	-11
97. The Rinx Youth Hockey Association	-11
98. Troy-Albany Youth Hockey Association	-11
99. Norfolk Norwood Minor Hockey Association	-12
100. Scarsdale Youth Hockey Association	-12
101. Skaneateles Youth Hockey Association	-12
102. Buffalo Shamrocks Hockey Club	-13
103. Plattsburgh Youth Hockey Association	-14
104. New Rochelle Lightning Hockey	-15
105. North Rockland Youth Hockey Association	-16
106. West Seneca Youth Hockey	-16
107. Canandaigua Knights Hockey	-17
108. Buffalo Regals Hockey Club	-18



109. Rochester Grizzlies Red Wings	-19
110. Aviator Sports and Recreation	-25
111. Mohawk Valley Youth Hockey Association	-25
112. Ogdensburg Minor Hockey	-28
113. Perinton Youth Hockey	-28
114. Millbrook Youth Hockey	-29
115. Ice Time Sports Complex	-30
116. Hamburg Hawks Hockey Association	-34
117. Long Island Royals	-35
118. Rochester Youth Hockey League	-38
119. Niagara Junior Purple Eagles	-41
120. St. Bernards School Hockey Club	-48
121. Schenectady Youth Hockey Association	-51
122. Rome Youth Hockey Association	-56
123. Arrows Hockey Association	-67
124. Lysander Youth Hockey Association	-67
125. New Hartford Youth Hockey	-72
126. Greater NYC Ice Hockey	-111



NYH2246	ADIRONDACK YOUTH HOCKEY ASSOCIATION

BOYS & GIRLS_8 & UNDER			2 AND 2 CHALLENGE				
	13-14	14-15	15-16	15-16 GOAL	VS. GOAL	VS. ACTUAL	16-17 GOAL
TOTAL	222	219	219	223	(4)	0	223
NEW	88	81	73	83	(10)	(8)	75
RETAINED	134	138	146	140	6	8	148
LOST	44	51	61				

BOYS_8 & UNDE	BOYS_8 & UNDER			GIRLS_8 & UNDER			
	13-14	14-15	15-16		13-14	14-15	15-16
TOTAL	187	184	180	TOTAL	35	35	39
NEW	67	66	59	NEW	21	15	14
RETAINED	120	118	121	RETAINED	14	20	25
LOST	34	39	51	LOST	10	12	10
RATIO BOYS							
TO GIRLS			82.2%				17.8%

# NYH3114 AMHERST YOUTH HOCKEY

BOYS & GIRLS_8 & UNDER			2 AND 2 CHALLENGE				
	13-14	14-15	15-16	15-16 GOAL	VS. GOAL	VS. ACTUAL	16-17 GOAL
TOTAL	208	182	219	186	33	37	223
NEW	65	55	126	57	69	71	128
RETAINED	143	127	93	129	(36)	(34)	95
LOST	86	26	9				

BOYS_8 & UNDE	BOYS_8 & UNDER			GIRLS_8 & UNDER			
	13-14	14-15	15-16		13-14	14-15	15-16
TOTAL	192	171	202	TOTAL	16	11	17
NEW	57	52	116	NEW	8	3	10
RETAINED	135	119	86	RETAINED	8	8	7
LOST	78	22	9	LOST	8	4	0
RATIO BOYS							
TO GIRLS			92.2%				7.8%

# NYH0013 ARROWS HOCKEY ASSOCIATION

BOYS & GIRLS_8 & UNDER				2 AND 2 CHALLENGE			
13-14 14-15 15-16				15-16 GOAL	VS. GOAL	VS. ACTUAL	16-17 GOAL
TOTAL	53	91	24	95	(71)	(67)	28
NEW	34	67	2	69	(67)	(65)	4
RETAINED	19	24	22	26	(4)	(2)	24
LOST	25	17	46				

BOYS_8 & UNDE	BOYS_8 & UNDER			GIRLS_8 & UNDER			
	13-14	14-15	15-16		13-14	14-15	15-16
TOTAL	53	87	24	TOTAL	0	4	0
NEW	34	63	2	NEW	0	4	0
RETAINED	19	24	22	RETAINED	0	0	0
LOST	25	17	43	LOST	0	0	3
RATIO BOYS TO GIRLS			100.0%				0.0%



BOYS & GIRLS_8 & UNDER					2 AND 2 CH	ALLENGE	
	13-14 14-15 15-16			15-16 GOAL	VS. GOAL	VS. ACTUAL	16-17 GOAL
TOTAL	52	49	49	53	(4)	0	53
NEW	16	17	19	19	0	2	21
RETAINED	36	32	30	34	(4)	(2)	32
LOST	17	11	10				

BOYS_8 & UND	BOYS_8 & UNDER				R		
	13-14	14-15	15-16		13-14	14-15	15-16
TOTAL	43	40	44	TOTAL	9	9	5
NEW	15	15	18	NEW	1	2	1
RETAINED	28	25	26	RETAINED	8	7	4
LOST	14	11	9	LOST	3	0	1
RATIO BOYS TO GIRLS			89.8%				10.2%

#### NYH3008 AURORA ICE YOUTH HOCKEY

BOYS & GIRLS_8	BOYS & GIRLS_8 & UNDER				2 AND 2 CH	ALLENGE	
13-14 14-15 15-16				15-16 GOAL	VS. GOAL	VS. ACTUAL	16-17 GOAL
TOTAL	50	39	47	43	4	8	51
NEW	21	18	22	20	2	4	24
RETAINED	29	21	25	23	2	4	27
LOST	9	9	5				

BOYS_8 & UNDE	BOYS_8 & UNDER				R		
	13-14	14-15	15-16		13-14	14-15	15-16
TOTAL	48	38	43	TOTAL	2	1	4
NEW	19	17	18	NEW	2	1	4
RETAINED	29	21	25	RETAINED	0	0	0
LOST	8	7	5	LOST	1	2	0
RATIO BOYS							
TO GIRLS			91.5%				8.5%

# NYH0036 AVIATOR SPORTS AND RECREATION

BOYS & GIRLS_8 & UNDER					2 AND 2 CH	ALLENGE			
	13-14	14-15	15-16	15-16 GOAL	VS. GOAL	VS. ACTUAL	16-17 GOAL		
TOTAL	75	59	34	63	(29)	(25)	38		
NEW	27	26	17	28	(11)	(9)	19		
RETAINED	48	33	17	35	(18)	(16)	19		
LOST	51	26	70						

BOYS_8 & UNDE	BOYS_8 & UNDER				R		
	13-14	14-15	15-16		13-14	14-15	15-16
TOTAL	73	57	34	TOTAL	2	2	0
NEW	26	24	17	NEW	1	2	0
RETAINED	47	33	17	RETAINED	1	0	0
LOST	49	25	66	LOST	2	1	4
RATIO BOYS							
TO GIRLS			100.0%				0.0%



NYH0231 BEAVER DAM	WINTER SPORTS CLUB
--------------------	--------------------

BOYS & GIRLS_8 & UNDER					2 AND 2 CH	ALLENGE	
	13-14 14-15 15-16			15-16 GOAL	VS. GOAL	VS. ACTUAL	16-17 GOAL
TOTAL	66	62	59	66	(7)	(3)	63
NEW	29	25	22	27	(5)	(3)	24
RETAINED	37	37	37	39	(2)	0	39
LOST	10	12	11				

BOYS_8 & UNDE	BOYS_8 & UNDER				₹		
	13-14	14-15	15-16		13-14	14-15	15-16
TOTAL	50	51	46	TOTAL	16	11	13
NEW	21	21	16	NEW	8	4	6
RETAINED	29	30	30	RETAINED	8	7	7
LOST	5	9	11	LOST	5	3	0
RATIO BOYS							
TO GIRLS			78.0%				22.0%

# NYH4343 BEDFORD-KATONAH YOUTH HOCKEY ASSOCIATION

BOYS & GIRLS_8	BOYS & GIRLS_8 & UNDER				2 AND 2 CH	ALLENGE	
	13-14 14-15 15-16			15-16 GOAL	VS. GOAL	VS. ACTUAL	16-17 GOAL
TOTAL	66	78	77	82	(5)	(1)	81
NEW	27	46	33	48	(15)	(13)	35
RETAINED	39	32	44	34	10	12	46
LOST	16	11	11				

BOYS_8 & UNDE	BOYS_8 & UNDER				R		
	13-14	14-15	15-16		13-14	14-15	15-16
TOTAL	57	60	60	TOTAL	12	18	17
NEW	23	34	28	NEW	4	12	5
RETAINED	31	26	32	RETAINED	8	6	12
LOST	9	9	10	LOST	7	2	1
RATIO BOYS							
TO GIRLS			77.9%				22.1%

# NYH2009 BETHLEHEM YOUTH HOCKEY

BOYS & GIRLS_8 & UNDER				2 AND 2 CHALLENGE				
	13-14	14-15	15-16	15-16 GOAL	VS. GOAL	VS. ACTUAL	16-17 GOAL	
TOTAL	86	96	87	100	(13)	(9)	91	
NEW	30	52	30	54	(24)	(22)	32	
RETAINED	56	44	57	46	11	13	59	
LOST	12	15	13					

BOYS_8 & UNDER				GIRLS_8 & UNDER				
	13-14	14-15	15-16		13-14	14-15	15-16	
TOTAL	75	89	80	TOTAL	11	7	7	
NEW	25	47	26	NEW	5	5	4	
RETAINED	50	42	54	RETAINED	6	2	3	
LOST	10	12	11	LOST	2	3	2	
RATIO BOYS								
TO GIRLS			92.0%				8.0%	



NYH1018	<b>BINGHAMTON BLIZZARD</b>	<b>GIRLS HOCKEY ASSOCIATION</b>
---------	----------------------------	---------------------------------

BOYS & GIRLS_8 & UNDER			2 AND 2 CHALLENGE				
	13-14	14-15	15-16	15-16 GOAL	VS. GOAL	VS. ACTUAL	16-17 GOAL
TOTAL	15	16	17	20	(3)	1	21
NEW	6	7	6	9	(3)	(1)	8
RETAINED	9	9	11	11	0	2	13
LOST	3	4	1				

BOYS_8 & UNDER				GIRLS_8 & UNDER				
	13-14	14-15	15-16		13-14	14-15	15-16	
TOTAL	0	0	0	TOTAL	15	16	17	
NEW	0	0	0	NEW	6	7	6	
RETAINED	0	0	0	RETAINED	9	9	11	
LOST	0	0	0	LOST	3	4	1	
RATIO BOYS TO GIRLS			0.0%				100.0%	

#### NYH0014 BREWSTER HOCKEY

BOYS & GIRLS_8 & UNDER				2 AND 2 CHALLENGE			
	13-14	14-15	15-16	15-16 GOAL	VS. GOAL	VS. ACTUAL	16-17 GOAL
TOTAL	8	36	42	40	2	6	46
NEW	7	32	20	34	(14)	(12)	22
RETAINED	1	4	22	6	16	18	24
LOST	3	3	1				

BOYS_8 & UNDE	BOYS_8 & UNDER				GIRLS_8 & UNDER				
	13-14	14-15	15-16		13-14	14-15	15-16		
TOTAL	7	33	38	TOTAL	1	3	4		
NEW	7	29	17	NEW	0	3	3		
RETAINED	0	4	21	RETAINED	1	0	1		
LOST	3	3	1	LOST	0	0	0		
RATIO BOYS									
TO GIRLS			90.5%				9.5%		

# NYH3208 BUFFALO BISONS

BOYS & GIRLS_8 & UNDER				2 AND 2 CHALLENGE				
	13-14	14-15	15-16	15-16 GOAL	VS. GOAL	VS. ACTUAL	16-17 GOAL	
TOTAL	21	58	87	62	25	29	91	
NEW	7	47	52	49	3	5	54	
RETAINED	14	11	35	13	22	24	37	
LOST	7	2	7					

BOYS_8 & UNDER			GIRLS_8 & UNDER				
	13-14	14-15	15-16		13-14	14-15	15-16
TOTAL	18	47	72	TOTAL	3	9	15
NEW	6	40	40	NEW	1	7	12
RETAINED	12	9	32	RETAINED	2	2	3
LOST	7	2	6	LOST	0	0	1
RATIO BOYS							
TO GIRLS			82.8%				17.2%



NYH3331	BUFFALO STARS HOCKEY ASSOCIATION
---------	----------------------------------

BOYS & GIRLS_8 & UNDER				2 AND 2 CHALLENGE			
	13-14	14-15	15-16	15-16 GOAL	VS. GOAL	VS. ACTUAL	16-17 GOAL
TOTAL	30	25	35	29	6	10	39
NEW	25	22	18	24	(6)	(4)	20
RETAINED	5	3	17	5	12	14	19
LOST	14	24	4				

BOYS_8 & UNDE	BOYS_8 & UNDER			GIRLS_8 & UNDER				
	13-14	14-15	15-16		13-14	14-15	15-16	
TOTAL	28	23	28	TOTAL	2	2	7	
NEW	23	20	13	NEW	2	2	5	
RETAINED	5	3	15	RETAINED	0	0	2	
LOST	13	22	4	LOST	1	2	0	
RATIO BOYS								
TO GIRLS			80.0%				20.0%	

# NYH3245 BUFFALO REGALS HOCKEY CLUB

BOYS & GIRLS_8	& UNDER				2 AND 2 CH	IALLENGE	16-17 GOAL		
	13-14	14-15	15-16	15-16 GOAL	VS. GOAL	VS. ACTUAL	16-17 GOAL		
TOTAL	75	65	47	69	(22)	(18)	51		
NEW	25	30	20	32	(12)	(10)	22		
RETAINED	50	35	27	37	(10)	(8)	29		
LOST	63	5	8						

BOYS_8 & UND	BOYS_8 & UNDER			GIRLS_8 & UNDE	R		
	13-14	14-15	15-16		13-14	14-15	15-16
TOTAL	72	63	47	TOTAL	3	2	0
NEW	24	29	20	NEW	1	1	0
RETAINED	48	34	27	RETAINED	2	1	0
LOST	58	5	7	LOST	5	0	1
RATIO BOYS							
TO GIRLS			100.0%				0.0%

# NYH3036 BUFFALO SHAMROCKS HOCKEY CLUB

BOYS & GIRLS_8	& UNDER				2 AND 2 CH	ALLENGE			
	13-14	14-15	15-16	15-16 GOAL	VS. GOAL	VS. ACTUAL	16-17 GOAL		
TOTAL	75	73	60	77	(17)	(13)	64		
NEW	23	33	18	35	(17)	(15)	20		
RETAINED	52	40	42	42	0	2	44		
LOST	25	12	18						

BOYS_8 & UND	BOYS_8 & UNDER			GIRLS_8 & UNDE	R		
	13-14	14-15	15-16		13-14	14-15	15-16
TOTAL	67	65	49	TOTAL	8	8	11
NEW	20	30	13	NEW	3	3	5
RETAINED	47	35	36	RETAINED	5	5	6
LOST	23	12	17	LOST	2	0	1
RATIO BOYS TO GIRLS			81.7%				18.3%



BOYS & GIRLS_8	& UNDER				2 AND 2 CH	ALLENGE				
	13-14	14-15	15-16	15-16 GOAL	VS. GOAL	VS. ACTUAL	16-17 GOAL			
TOTAL	99	100	104	104	0	4	108			
NEW	33	41	27	43	(16)	(14)	29			
RETAINED	66	59	77	61	16	18	79			
LOST	16	17	9							

BOYS_8 & UNDE	BOYS_8 & UNDER			GIRLS_8 & UNDE	₹		15-16		
	13-14	14-15	15-16		13-14	14-15	15-16		
TOTAL	89	93	91	TOTAL	10	7	13		
NEW	27	38	20	NEW	6	3	7		
RETAINED	62	55	71	RETAINED	4	4	6		
LOST	11	13	8	LOST	5	4	1		
RATIO BOYS									
TO GIRLS			87.5%				12.5%		

# NYH3332 CANANDAIGUA KNIGHTS HOCKEY

BOYS & GIRLS_8	& UNDER				2 AND 2 CH	IALLENGE	
	13-14	14-15	15-16	15-16 GOAL	VS. GOAL	VS. ACTUAL	16-17 GOAL
TOTAL	50	46	29	50	(21)	(17)	33
NEW	22	12	10	14	(4)	(2)	12
RETAINED	28	34	19	36	(17)	(15)	21
LOST	8	2	6				

BOYS_8 & UNDE	BOYS_8 & UNDER				R		
	13-14	14-15	15-16		13-14	14-15	15-16
TOTAL	44	41	27	TOTAL	6	5	2
NEW	20	10	9	NEW	2	2	1
RETAINED	24	31	18	RETAINED	4	3	1
LOST	8	1	6	LOST	0	1	0
RATIO BOYS							
TO GIRLS			93.1%				6.9%

# NYH2103 CANTON PEE WEE HOCKEY

BOYS & GIRLS_8	& UNDER				2 AND 2 CH	IALLENGE			
	13-14 14-15 15-16			15-16 GOAL	VS. GOAL	VS. ACTUAL	16-17 GOAL		
TOTAL	47	39	68	43	25	29	72		
NEW	24	18	39	20	19	21	41		
RETAINED	23	21	29	23	6	8	31		
LOST	21	20	9						

BOYS_8 & UNDI	BOYS_8 & UNDER			GIRLS_8 & UNDE	R		15-16		
	13-14	14-15	15-16		13-14	14-15	15-16		
TOTAL	34	30	44	TOTAL	13	9	24		
NEW	20	11	22	NEW	4	7	17		
RETAINED	14	19	22	RETAINED	9	2	7		
LOST	13	15	8	LOST	8	5	1		
RATIO BOYS TO GIRLS			64.7%				35.3%		



NYH3207	CAZENOVIA PARK HOKCEY ASSOCIATION
NYTH3ZU/	CAZENOVIA PARK HUKCET ASSUCIATION

BOYS & GIRLS_8	BOYS & GIRLS_8 & UNDER				2 AND 2 CHALLENGE			
	13-14 14-15 15-16			15-16 GOAL	VS. GOAL	VS. ACTUAL	16-17 GOAL	
TOTAL	49	40	36	44	(8)	(4)	40	
NEW	23	14	12	16	(4)	(2)	14	
RETAINED	26	26	24	28	(4)	(2)	26	
LOST	34	15	9					

BOYS_8 & UNDE	R			GIRLS_8 & UNDER				
	13-14	14-15	15-16		13-14	14-15	15-16	
TOTAL	42	36	32	TOTAL	7	4	4	
NEW	20	12	10	NEW	3	2	2	
RETAINED	22	24	22	RETAINED	4	2	2	
LOST	32	15	8	LOST	2	0	1	
RATIO BOYS								
TO GIRLS			88.9%				11.1%	

#### NYH1180 CENTER STATE

BOYS & GIRLS_8	& UNDER			2 AND 2 CHALLENGE			
	13-14 14-15 15-16				VS. GOAL	VS. ACTUAL	16-17 GOAL
TOTAL	36	28	35	32	3	7	39
NEW	1	8	12	10	2	4	14
RETAINED	35	20	23	22	1	3	25
LOST	33	6	2				

BOYS_8 & UNDE	R			GIRLS_8 & UNDER				
	13-14	14-15	15-16		13-14	14-15	15-16	
TOTAL	32	26	31	TOTAL	4	2	4	
NEW	1	7	10	NEW	0	1	2	
RETAINED	31	19	21	RETAINED	4	1	2	
LOST	29	6	0	LOST	4	0	2	
RATIO BOYS								
TO GIRLS			88.6%				11.4%	

#### NYH4011 CENTRAL PARK ICE HOCKEY

BOYS & GIRLS_8	BOYS & GIRLS_8 & UNDER				2 AND 2 CHALLENGE			
	13-14 14-15 15-16			15-16 GOAL	VS. GOAL	VS. ACTUAL	16-17 GOAL	
TOTAL	77	25	64	29	35	39	68	
NEW	44	9	54	11	43	45	56	
RETAINED	33	16	10	18	(8)	(6)	12	
LOST	19	21	6					

BOYS_8 & UND	ER			GIRLS_8 & UNDER				
	13-14	14-15	15-16		13-14	14-15	15-16	
TOTAL	56	13	44	TOTAL	21	12	20	
NEW	35	2	37	NEW	9	7	17	
RETAINED	21	11	7	RETAINED	12	5	3	
LOST	17	19	5	LOST	2	2	1	
RATIO BOYS TO GIRLS			68.8%				31.3%	



NYH3074	CHAUTAUQUA COUNTY YOUTH HOCKEY
N1030/4	CHAUTAUQUA COUNTT TOUTH HOCKET

BOYS & GIRLS_8	BOYS & GIRLS_8 & UNDER				2 AND 2 CHALLENGE			
	13-14 14-15 15-16			15-16 GOAL	VS. GOAL	VS. ACTUAL	16-17 GOAL	
TOTAL	62	108	97	112	(15)	(11)	101	
NEW	26	77	49	79	(30)	(28)	51	
RETAINED	36	31	48	33	15	17	50	
LOST	7	12	44					

BOYS_8 & UNDE	R			GIRLS_8 & UNDER				
	13-14	14-15	15-16		13-14	14-15	15-16	
TOTAL	51	95	86	TOTAL	8	13	11	
NEW	21	67	43	NEW	5	10	6	
RETAINED	33	28	43	RETAINED	3	3	5	
LOST	7	10	37	LOST	0	2	7	
RATIO BOYS								
TO GIRLS			88.7%				11.3%	

#### NYH2309 CHAZY YOUTH HOCKEY INC

BOYS & GIRLS_8	& UNDER			2 AND 2 CHALLENGE			
	13-14 14-15 15-16				VS. GOAL	VS. ACTUAL	16-17 GOAL
TOTAL	66	84	99	88	11	15	103
NEW	24	37	46	39	7	9	48
RETAINED	42	47	53	49	4	6	55
LOST	17	11	20				

BOYS_8 & UNDE	R			GIRLS_8 & UNDER				
	13-14	14-15	15-16		13-14	14-15	15-16	
TOTAL	55	59	61	TOTAL	11	25	38	
NEW	19	23	23	NEW	5	14	23	
RETAINED	36	36	38	RETAINED	6	11	15	
LOST	15	10	13	LOST	2	1	7	
RATIO BOYS								
TO GIRLS			61.6%				38.4%	

#### NYH3073 CHEEKTOWAGA REC HOCKEY

BOYS & GIRLS_8	BOYS & GIRLS_8 & UNDER				2 AND 2 CHALLENGE			
	13-14 14-15 15-16			15-16 GOAL	VS. GOAL	VS. ACTUAL	16-17 GOAL	
TOTAL	51	50	52	54	(2)	2	56	
NEW	22	25	19	27	(8)	(6)	21	
RETAINED	29	25	33	27	6	8	35	
LOST	1	12	10					

BOYS_8 & UND	BOYS_8 & UNDER				R		
	13-14	14-15	15-16		13-14	14-15	15-16
TOTAL	51	48	51	TOTAL	0	2	1
NEW	22	24	18	NEW	0	1	1
RETAINED	29	24	33	RETAINED	0	1	0
LOST	1	12	9	LOST	0	0	1
RATIO BOYS TO GIRLS			98.1%				1.9%



BOYS & GIRLS_8 & UNDER					2 AND 2 CH	ALLENGE	
13-14 14-15 15-16			15-16 GOAL	VS. GOAL	VS. ACTUAL	16-17 GOAL	
TOTAL	17	15	36	19	17	21	40
NEW	11	12	29	14	15	17	31
RETAINED	6	3	7	5	2	4	9
LOST	14	11	0				

BOYS_8 & UNDE	BOYS_8 & UNDER				₹		
	13-14	14-15	15-16		13-14	14-15	15-16
TOTAL	17	15	35	TOTAL	0	0	1
NEW	11	12	28	NEW	0	0	1
RETAINED	6	3	7	RETAINED	0	0	0
LOST	14	11	0	LOST	0	0	0
RATIO BOYS							
TO GIRLS			97.2%				2.8%

# NYH2022 CLIFTON PARK YOUTH HOCKEY ASSOCIATION

BOYS & GIRLS_8	BOYS & GIRLS_8 & UNDER				2 AND 2 CH	ALLENGE	
13-14 14-15 15-16			15-16 GOAL	VS. GOAL	VS. ACTUAL	16-17 GOAL	
TOTAL	79	96	111	100	11	15	115
NEW	38	47	50	49	1	3	52
RETAINED	41	49	61	51	10	12	63
LOST	15	18	15				

BOYS_8 & UNDER				GIRLS_8 & UNDE	R		
	13-14	14-15	15-16		13-14	14-15	15-16
TOTAL	69	85	95	TOTAL	10	11	16
NEW	34	43	41	NEW	4	4	9
RETAINED	35	42	54	RETAINED	6	7	7
LOST	11	17	13	LOST	4	1	2
RATIO BOYS							
TO GIRLS			85.6%				14.4%

# NYH1237 CLINTON COMETS YOUTH HOCKEY ASSOCIATION

BOYS & GIRLS_8	BOYS & GIRLS_8 & UNDER				2 AND 2 CH	ALLENGE	
13-14 14-15 15-16			15-16 GOAL	VS. GOAL	VS. ACTUAL	16-17 GOAL	
TOTAL	26	89	89	93	(4)	0	93
NEW	2	55	38	57	(19)	(17)	40
RETAINED	24	34	51	36	15	17	53
LOST	27	3	25				

BOYS_8 & UND	BOYS_8 & UNDER				R		
	13-14	14-15	15-16		13-14	14-15	15-16
TOTAL	24	81	77	TOTAL	2	8	12
NEW	2	49	30	NEW	0	6	8
RETAINED	22	32	47	RETAINED	2	2	4
LOST	24	2	21	LOST	3	1	4
RATIO BOYS TO GIRLS			86.5%				13.5%



NYH1040	CNY BOBCATS
NIUTOHO	CIVI DODGATS

BOYS & GIRLS_8 & UNDER					2 AND 2 CH	ALLENGE	16-17 GOAL 16 7	
13-14 14-15 15-16			15-16 GOAL	VS. GOAL	VS. ACTUAL	16-17 GOAL		
TOTAL	8	13	12	17	(5)	(1)	16	
NEW	4	10	5	12	(7)	(5)	7	
RETAINED	4	3	7	5	2	4	9	
LOST	2	1	2					

BOYS_8 & UNDE	BOYS_8 & UNDER			GIRLS_8 & UNDER	₹		
	13-14	14-15	15-16		13-14	14-15	15-16
TOTAL	0	0	0	TOTAL	8	13	12
NEW	0	0	0	NEW	4	10	5
RETAINED	0	0	0	RETAINED	4	3	7
LOST	0	0	0	LOST	2	1	2
RATIO BOYS							
TO GIRLS			0.0%				100.0%

# NYH1023 CORNING YOUTH HOCKEY

BOYS & GIRLS_8	BOYS & GIRLS_8 & UNDER				2 AND 2 CH	ALLENGE	16-17 GOAL 18 10	
13-14 14-15 15-16				15-16 GOAL	VS. GOAL	VS. ACTUAL	16-17 GOAL	
TOTAL	16	20	14	24	(10)	(6)	18	
NEW	12	9	8	11	(3)	(1)	10	
RETAINED	4	11	6	13	(7)	(5)	8	
LOST	0	0	0					

BOYS_8 & UND	BOYS_8 & UNDER				GIRLS_8 & UNDER			
	13-14	14-15	15-16		13-14	14-15	15-16	
TOTAL	13	17	9	TOTAL	3	3	5	
NEW	9	8	5	NEW	3	1	3	
RETAINED	4	9	4	RETAINED	0	2	2	
LOST	0	0	0	LOST	0	0	0	
RATIO BOYS								
TO GIRLS			64.3%				35.7%	

# NYH1213 CORTLAND COUNTY YOUTH HOCKEY

BOYS & GIRLS_8	BOYS & GIRLS_8 & UNDER			2 AND 2 CHALLENGE				
13-14 14-15 15-16			15-16 GOAL	VS. GOAL	VS. ACTUAL	16-17 GOAL		
TOTAL	37	64	62	68	(6)	(2)	66	
NEW	14	48	34	50	(19)	(17)	33	
RETAINED	23	16	31	18	13	15	33	
LOST	7	7	25					

BOYS_8 & UND	BOYS_8 & UNDER				GIRLS_8 & UNDER				
	13-14	14-15	15-16		13-14	14-15	15-16		
TOTAL	34	50	53	TOTAL	3	14	9		
NEW	13	37	26	NEW	1	11	5		
RETAINED	21	13	27	RETAINED	2	3	4		
LOST	4	7	19	LOST	3	0	6		
RATIO BOYS TO GIRLS			85.5%				14.5%		



NYH0020	DIX HILLS MITES
NITHUUZU	DIX HILLS WILLS

BOYS & GIRLS_8 & UNDER				2 AND 2 CHALLENGE				
13-14 14-15 15-16			15-16 GOAL	VS. GOAL	VS. ACTUAL	16-17 GOAL		
TOTAL	73	74	74	78	(4)	0	78	
NEW	39	38	37	40	(3)	(1)	39	
RETAINED	34	36	37	38	(1)	1	39	
LOST	17	23	22					

BOYS_8 & UNDE	BOYS_8 & UNDER				GIRLS_8 & UNDER				
	13-14	14-15	15-16		13-14	14-15	15-16		
TOTAL	66	68	73	TOTAL	7	6	1		
NEW	34	36	36	NEW	5	2	1		
RETAINED	32	32	37	RETAINED	2	4	0		
LOST	17	20	20	LOST	0	3	2		
RATIO BOYS									
TO GIRLS			98.6%				1.4%		

# NYH1086 ELMIRA HOCKEY ASSOCIATION

BOYS & GIRLS_8	BOYS & GIRLS_8 & UNDER				2 AND 2 CHALLENGE			
13-14 14-15 15-16			15-16 GOAL	VS. GOAL	VS. ACTUAL	16-17 GOAL		
TOTAL	102	104	94	108	(14)	(10)	98	
NEW	31	44	36	46	(10)	(8)	38	
RETAINED	71	60	58	62	(4)	(2)	60	
LOST	27	22	30					

BOYS_8 & UNDE	BOYS_8 & UNDER				GIRLS_8 & UNDER			
	13-14	14-15	15-16		13-14	14-15	15-16	
TOTAL	86	91	81	TOTAL	16	13	12	
NEW	23	40	31	NEW	8	4	5	
RETAINED	63	51	51	RETAINED	8	9	7	
LOST	21	17	25	LOST	6	5	5	
RATIO BOYS								
TO GIRLS			87.2%				12.8%	

#### NYH1035 FINGER LAKES REGIONAL HOCKEY ASSOCIATION

BOYS & GIRLS_8 & UNDER				2 AND 2 CHALLENGE				
13-14 14-15 15-16			15-16 GOAL	VS. GOAL	VS. ACTUAL	16-17 GOAL		
TOTAL	0	0	63	4	59	63	67	
NEW	0	0	63	2	61	63	65	
RETAINED	0	0	0	2	(2)	0	2	
LOST	0	0	0					

BOYS_8 & UND	BOYS_8 & UNDER				GIRLS_8 & UNDER				
	13-14	14-15	15-16		13-14	14-15	15-16		
TOTAL	0	0	45	TOTAL	0	0	18		
NEW	0	0	45	NEW	0	0	18		
RETAINED	0	0	0	RETAINED	0	0	0		
LOST	0	0	0	0	0	0	0		
RATIO BOYS TO GIRLS			71.4%				28.6%		



NYH1242	FULTON YOUTH HOCKEY
NYHIZ4Z	FULTON YOUTH HOCKEY

BOYS & GIRLS_8 & UNDER				2 AND 2 CHALLENGE				
13-14 14-15 15-16			15-16 GOAL	VS. GOAL	VS. ACTUAL	16-17 GOAL		
TOTAL	12	15	62	19	43	47	66	
NEW	3	7	52	9	43	45	54	
RETAINED	9	8	10	10	0	2	12	
LOST	10	2	1					

BOYS_8 & UNDE	R			GIRLS_8 & UNDER				
	13-14	14-15	15-16		13-14	14-15	15-16	
TOTAL	8	10	48	TOTAL	4	5	14	
NEW	2	6	41	NEW	1	1	11	
RETAINED	6	4	7	RETAINED	3	4	3	
LOST	10	2	1	LOST	0	0	0	
RATIO BOYS								
TO GIRLS			77.4%				22.6%	

# NYH3051 GENESEE AMATEUR HOCKEY ASSOCIATION

BOYS & GIRLS_8	BOYS & GIRLS_8 & UNDER				2 AND 2 CHALLENGE			
	13-14 14-15 15-16			15-16 GOAL	VS. GOAL	VS. ACTUAL	16-17 GOAL	
TOTAL	66	67	76	71	5	9	80	
NEW	24	40	32	42	(10)	(8)	34	
RETAINED	42	27	44	29	15	17	46	
LOST	12	27	16					

BOYS_8 & UND	BOYS_8 & UNDER				GIRLS_8 & UNDER				
	13-14	14-15	15-16		13-14	14-15	15-16		
TOTAL	60	57	63	TOTAL	6	10	13		
NEW	21	32	25	NEW	3	8	7		
RETAINED	39	25	38	RETAINED	3	2	6		
LOST	11	24	13	LOST	1	3	3		
RATIO BOYS									
TO GIRLS			82.9%				17.1%		

# NYH3232 GENESEO LIVINGSTON BLUES

BOYS & GIRLS_8	BOYS & GIRLS_8 & UNDER				2 AND 2 CHALLENGE			
	13-14 14-15 15-16			15-16 GOAL	VS. GOAL	VS. ACTUAL	16-17 GOAL	
TOTAL	55	105	104	109	(5)	(1)	108	
NEW	3	54	42	56	(14)	(12)	44	
RETAINED	52	51	62	53	9	11	64	
LOST	75	6	27					

BOYS_8 & UND	ER			GIRLS_8 & UNDER				
	13-14	14-15	15-16		13-14	14-15	15-16	
TOTAL	43	89	91	TOTAL	12	16	13	
NEW	1	44	34	NEW	2	10	8	
RETAINED	42	45	57	RETAINED	10	6	5	
LOST	63	5	19	LOST	12	1	8	
RATIO BOYS TO GIRLS			87.5%				12.5%	



NYH1319	GENEVA GENERALS HOCKEY ORGANIZATION INC

BOYS & GIRLS_8	BOYS & GIRLS_8 & UNDER				2 AND 2 CHALLENGE					
13-14 14-15 15-16				15-16 GOAL	VS. GOAL	VS. ACTUAL	16-17 GOAL			
TOTAL	49	47	45	51	(6)	(2)	49			
NEW	21	18	29	20	9	11	31			
RETAINED	28	29	16	31	(15)	(13)	18			
LOST	5	8	15							

BOYS_8 & UNDE	BOYS_8 & UNDER				GIRLS_8 & UNDER				
	13-14	14-15	15-16		13-14	14-15	15-16		
TOTAL	47	41	37	TOTAL	2	6	8		
NEW	19	13	22	NEW	2	5	7		
RETAINED	28	28	15	RETAINED	0	1	1		
LOST	3	7	12	LOST	2	1	3		
RATIO BOYS									
TO GIRLS			82.2%				17.8%		

#### NYH0079 GREATER NYC ICE HOCKEY

BOYS & GIRLS_8	BOYS & GIRLS_8 & UNDER				2 AND 2 CHALLENGE			
	13-14	14-15	15-16	15-16 GOAL	VS. GOAL	VS. ACTUAL	16-17 GOAL	
TOTAL	206	136	25	140	(115)	(111)	29	
NEW	130	71	3	73	(70)	(68)	5	
RETAINED	76	65	22	67	(45)	(43)	24	
LOST	82	116	95					

BOYS_8 & UNDE	BOYS_8 & UNDER				GIRLS_8 & UNDER				
	13-14	14-15	15-16		13-14	14-15	15-16		
TOTAL	183	125	23	TOTAL	23	11	2		
NEW	118	61	3	NEW	12	10	0		
RETAINED	65	64	20	RETAINED	11	1	2		
LOST	75	99	85	LOST	7	17	10		
RATIO BOYS									
TO GIRLS			92.0%				8.0%		

# NYH0041 GREAT NECK PARK DISTRICT YOUTH

BOYS & GIRLS_8	BOYS & GIRLS_8 & UNDER				2 AND 2 CHALLENGE			
	13-14 14-15 15-16			15-16 GOAL	VS. GOAL	VS. ACTUAL	16-17 GOAL	
TOTAL	0	0	13	4	9	13	17	
NEW	0	0	13	2	11	13	15	
RETAINED	0	0	0	2	(2)	0	2	
LOST	0	0	0					

BOYS_8 & UNDE	BOYS_8 & UNDER				GIRLS_8 & UNDER				
	13-14	14-15	15-16		13-14	14-15	15-16		
TOTAL	0	0	12	TOTAL	0	0	1		
NEW	0	0	12	NEW	0	0	1		
RETAINED	0	0	0	RETAINED	0	0	0		
LOST	0	0	0	LOST	0	0	0		
RATIO BOYS									
TO GIRLS			92.3%				7.7%		



NYH0132	GULLS AMATFUR HOCKEY ASSOCIATION

BOYS & GIRLS_8 & UNDER					2 AND 2 CH	AND 2 CHALLENGE			
13-14 14-15 15-16			15-16 GOAL	VS. GOAL	VS. ACTUAL	16-17 GOAL			
TOTAL	36	58	70	62	8	12	74		
NEW	23	44	43	46	(3)	(1)	45		
RETAINED	13	14	27	16	11	13	29		
LOST	2	3	11						

BOYS_8 & UNDE	BOYS_8 & UNDER				R		
	13-14	14-15	15-16		13-14	14-15	15-16
TOTAL	36	55	62	TOTAL	0	3	8
NEW	23	41	37	NEW	0	3	6
RETAINED	13	14	25	RETAINED	0	0	2
LOST	2	3	10	LOST	0	0	1
RATIO BOYS							
TO GIRLS			88.6%				11.4%

#### NYH3026 HAMBURG HAWKS HOCKEY ASSOCIATION

BOYS & GIRLS_8	BOYS & GIRLS_8 & UNDER				2 AND 2 CH	IALLENGE	16 17 GOAL		
13-14 14-15 15-16			15-16 GOAL	VS. GOAL	VS. ACTUAL	16-17 GOAL			
TOTAL	266	217	183	221	(38)	(34)	187		
NEW	94	68	68	70	(2)	0	70		
RETAINED	172	149	115	151	(36)	(34)	117		
LOST	53	45	54						

BOYS_8 & UNDE	BOYS_8 & UNDER				₹		
	13-14	14-15	15-16		13-14	14-15	15-16
TOTAL	244	194	158	TOTAL	22	23	25
NEW	86	59	53	NEW	8	9	15
RETAINED	158	135	105	RETAINED	14	14	10
LOST	47	42	50	LOST	6	3	4
RATIO BOYS							
TO GIRLS			86.3%				13.7%

# NYH4104 HUNDSON VALLEY POLAR BEARS

BOYS & GIRLS_8 & UNDER					2 AND 2 CH	ALLENGE	<b>16-17 GOAL</b> 27		
13-14 14-15 15-16			15-16 GOAL	VS. GOAL	VS. ACTUAL	16-17 GOAL			
TOTAL	0	0	23	4	19	23	27		
NEW	0	0	23	2	21	23	25		
RETAINED	0	0	0	2	(2)	0	2		
LOST	0	0	0						

BOYS_8 & UNDE	BOYS_8 & UNDER				र		
	13-14	14-15	15-16		13-14	14-15	15-16
TOTAL	0	0	23	TOTAL	0	0	0
NEW	0	0	23	NEW	0	0	0
RETAINED	0	0	0	RETAINED	0	0	0
LOST	0	0	0	LOST	0	0	0
RATIO BOYS							
TO GIRLS			100.0%				0.0%



NVLIOOOZ	ICECAT AMATEUR HOCKEY CLUB (GREEN MACHINE ICECATS)
NYH0007	ICECAT AMATEUR HOCKEY CLUB (GREEN MACHINE ICECATS)

	(									
BOYS & GIRLS_8 & UNDER				2 AND 2 CH	ALLENGE	<b>16-17 GOAL</b>				
13-14 14-15 15-16			15-16 GOAL	VS. GOAL	VS. ACTUAL	16-17 GOAL				
TOTAL	17	18	15	22	(7)	(3)	19			
NEW	17	8	8	10	(2)	0	10			
RETAINED	0	10	7	12	(5)	(3)	9			
LOST	0	1	4							

BOYS_8 & UNDER				GIRLS_8 & UNDE	R		15-16 0 0	
	13-14	14-15	15-16		13-14	14-15	15-16	
TOTAL	16	17	15	TOTAL	1	1	0	
NEW	16	7	8	NEW	1	1	0	
RETAINED	0	10	7	RETAINED	0	0	0	
LOST	0	1	4	LOST	0	0	0	
RATIO BOYS								
TO GIRLS			100.0%				0.0%	

#### NYH4409 ICE HOCKEY IN HARLEM

BOYS & GIRLS_8	BOYS & GIRLS_8 & UNDER				2 AND 2 CH	ALLENGE	
	13-14 14-15 15-16			15-16 GOAL	VS. GOAL	VS. ACTUAL	16-17 GOAL
TOTAL	90	49	75	53	22	26	79
NEW	49	25	40	27	13	15	42
RETAINED	41	24	35	26	9	11	37
LOST	13	38	12				

BOYS_8 & UNDE	BOYS_8 & UNDER				₹		
	13-14	14-15	15-16		13-14	14-15	15-16
TOTAL	70	36	49	TOTAL	20	15	26
NEW	35	13	27	NEW	14	12	13
RETAINED	35	21	22	RETAINED	6	3	13
LOST	11	25	6	LOST	2	13	6
RATIO BOYS							
TO GIRLS			65.3%				34.7%

# NYH4402 ICE TIME SPORTS COMPLEX

BOYS & GIRLS_8 & UNDER				2 AND 2 CHALLENGE				
13-14 14-15 15-16			15-16 GOAL	VS. GOAL	VS. ACTUAL	16-17 GOAL		
TOTAL	55	47	17	51	(34)	(30)	21	
NEW	33	22	11	24	(13)	(11)	13	
RETAINED	22	25	6	27	(21)	(19)	8	
LOST	9	13	33					

BOYS_8 & UNDER				GIRLS_8 & UNDER			
	13-14	14-15	15-16		13-14	14-15	15-16
TOTAL	53	44	15	TOTAL	2	3	2
NEW	32	19	9	NEW	1	3	2
RETAINED	21	25	6	RETAINED	1	0	0
LOST	9	11	32	LOST	0	2	1
RATIO BOYS							
TO GIRLS			88.2%				11.8%



NIVIII 011	ITHACA VOLITH HOCKEY ACCOCIATION
NYH1011	ITHACA YOUTH HOCKEY ASSOCIATION

BOYS & GIRLS_8 & UNDER				2 AND 2 CHALLENGE					
13-14 14-15 15-16			15-16 GOAL	VS. GOAL	VS. ACTUAL	16-17 GOAL			
TOTAL	153	103	119	107	12	16	123		
NEW	56	36	54	38	16	18	56		
RETAINED	97	67	65	69	(4)	(2)	67		
LOST	55	56	24						

BOYS_8 & UNDER				GIRLS_8 & UNDER			
	13-14	14-15	15-16		13-14	14-15	15-16
TOTAL	117	86	83	TOTAL	36	17	36
NEW	40	28	35	NEW	16	8	19
RETAINED	77	58	48	RETAINED	20	9	17
LOST	36	34	19	LOST	19	22	5
RATIO BOYS							
TO GIRLS			69.7%				30.3%

# NYH2301 LAKE PLACID YOUTH ATHLETIC ASSOCIATION

BOYS & GIRLS_8	BOYS & GIRLS_8 & UNDER				2 AND 2 CHALLENGE				
13-14 14-15 15-16			15-16 GOAL	VS. GOAL	VS. ACTUAL	16-17 GOAL			
TOTAL	76	43	46	47	(1)	3	50		
NEW	41	8	21	10	11	13	23		
RETAINED	35	35	25	37	(12)	(10)	27		
LOST	9	33	11						

BOYS_8 & UNDE	BOYS_8 & UNDER				GIRLS_8 & UNDER			
	13-14	14-15	15-16		13-14	14-15	15-16	
TOTAL	60	32	37	TOTAL	16	11	9	
NEW	30	4	17	NEW	11	4	4	
RETAINED	30	28	20	RETAINED	5	7	5	
LOST	6	23	7	LOST	3	10	4	
RATIO BOYS								
TO GIRLS			80.4%				19.6%	

# NYH2296 LEWIS COUNTY

BOYS & GIRLS_8 & UNDER				2 AND 2 CHALLENGE				
13-14 14-15 15-16			15-16 GOAL	VS. GOAL	VS. ACTUAL	16-17 GOAL		
TOTAL	9	11	16	15	1	5	20	
NEW	3	7	8	9	(1)	1	10	
RETAINED	6	4	8	6	2	4	10	
LOST	1	1	0					

BOYS_8 & UNDE	BOYS_8 & UNDER				GIRLS_8 & UNDER			
	13-14	14-15	15-16		13-14	14-15	15-16	
TOTAL	8	9	15	TOTAL	1	2	1	
NEW	3	6	8	NEW	0	1	0	
RETAINED	5	3	7	RETAINED	1	1	1	
LOST	1	1	0	LOST	0	0	0	
RATIO BOYS								
TO GIRLS			93.8%				6.3%	



NYH3083	LOCKPORT YOUTH HOCKEY ASSOCIATION
NYHSUXS	LUCKPUKT YUUTH HUCKFY ASSUCIATIO

BOYS & GIRLS_8 & UNDER				2 AND 2 CHALLENGE				
13-14 14-15 15-16			15-16 GOAL	VS. GOAL	VS. ACTUAL	16-17 GOAL		
TOTAL	0	0	36	4	32	36	40	
NEW	0	0	36	2	34	36	38	
RETAINED	0	0	0	2	(2)	0	2	
LOST	0	0	0					

BOYS_8 & UNDER				GIRLS_8 & UNDER				
	13-14	14-15	15-16		13-14	14-15	15-16	
TOTAL	0	0	33	TOTAL	0	0	3	
NEW	0	0	33	NEW	0	0	3	
RETAINED	0	0	0	RETAINED	0	0	0	
LOST	0	0	9	LOST	0	0	0	
RATIO BOYS								
TO GIRLS			91.7%				8.3%	

# NYH0149 THE LONG BEACH LIGHTNING (NEW YORK APPLE CORE)

BOYS & GIRLS_8 & UNDER				2 AND 2 CHALLENGE			
	13-14	14-15	15-16	15-16 GOAL	VS. GOAL	VS. ACTUAL	16-17 GOAL
TOTAL	10	21	19	25	(6)	(2)	23
NEW	6	17	9	19	(10)	(8)	11
RETAINED	4	4	10	6	4	6	12
LOST	6	2	1				

BOYS_8 & UNDER			GIRLS_8 & UNDER				
	13-14	14-15	15-16		13-14	14-15	15-16
TOTAL	10	21	19	TOTAL	0	0	0
NEW	6	17	9	NEW	0	0	0
RETAINED	4	4	10	RETAINED	0	0	0
LOST	6	2	1	LOST	0	0	0
RATIO BOYS							
TO GIRLS			100.0%				0.0%

# NYH0006 LONG ISLAND EDGE SKATING CLUB

BOYS & GIRLS_8 & UNDER				2 AND 2 CHALLENGE			
	13-14	14-15	15-16	15-16 GOAL	VS. GOAL	VS. ACTUAL	16-17 GOAL
TOTAL	24	23	24	27	(3)	1	28
NEW	14	14	15	16	(1)	1	17
RETAINED	10	9	9	11	(2)	0	11
LOST	0	0	1				

BOYS_8 & UNDER			GIRLS_8 & UNDER				
	13-14	14-15	15-16		13-14	14-15	15-16
TOTAL	22	22	24	TOTAL	2	1	0
NEW	12	14	15	NEW	2	0	0
RETAINED	10	8	9	RETAINED	0	1	0
LOST	0	0	1	LOST	0	0	0
RATIO BOYS							
TO GIRLS			100.0%				0.0%



NYH0074	LONG ISLAND REBELS

BOYS & GIRLS_8 & UNDER				2 AND 2 CHALLENGE			
	13-14	14-15	15-16	15-16 GOAL	VS. GOAL	VS. ACTUAL	16-17 GOAL
TOTAL	16	15	12	19	(7)	(3)	16
NEW	13	9	10	11	(1)	1	12
RETAINED	3	6	2	8	(6)	(4)	4
LOST	1	1	3				

BOYS_8 & UNDER			GIRLS_8 & UNDER				
	13-14	14-15	15-16		13-14	14-15	15-16
TOTAL	16	15	12	TOTAL	0	0	0
NEW	13	9	10	NEW	0	0	0
RETAINED	3	6	2	RETAINED	0	0	0
LOST	1	1	3	LOST	0	0	0
RATIO BOYS							
TO GIRLS			100.0%				0.0%

#### NYH0028 LONG ISLAND ROYALS

BOYS & GIRLS_8 & UNDER				2 AND 2 CHALLENGE			
	13-14	14-15	15-16	15-16 GOAL	VS. GOAL	VS. ACTUAL	16-17 GOAL
TOTAL	83	102	67	106	(39)	(35)	71
NEW	33	51	31	53	(22)	(20)	33
RETAINED	50	51	36	53	(17)	(15)	38
LOST	36	21	20				

BOYS_8 & UNDER			GIRLS_8 & UNDER				
	13-14	14-15	15-16		13-14	14-15	15-16
TOTAL	79	99	66	TOTAL	4	3	1
NEW	31	50	31	NEW	2	1	0
RETAINED	48	49	35	RETAINED	2	2	1
LOST	35	20	19	LOST	1	1	1
RATIO BOYS							
TO GIRLS			98.5%				1.5%

# NYH2049 LOUISVILLE MINOR HOCKEY ASSOCIATION

BOYS & GIRLS_8 & UNDER				2 AND 2 CHALLENGE			
	13-14 14-15 15-16			15-16 GOAL	VS. GOAL	VS. ACTUAL	16-17 GOAL
TOTAL	25	22	37	26	11	15	41
NEW	13	11	21	13	8	10	23
RETAINED	12	11	16	13	3	5	18
LOST	10	10	8				

BOYS_8 & UNDER			GIRLS_8 & UNDER				
	13-14	14-15	15-16		13-14	14-15	15-16
TOTAL	21	19	30	TOTAL	4	3	7
NEW	11	9	14	NEW	2	2	7
RETAINED	10	10	16	RETAINED	2	1	0
LOST	9	10	5	LOST	1	0	3
RATIO BOYS							
TO GIRLS			81.1%				18.9%



NIVITABLE	LYCANDED VOLITH HOCKEY ACCOCIATION
NYH1368	LYSANDER YOUTH HOCKEY ASSOCIATION

BOYS & GIRLS_8	& UNDER			2 AND 2 CHALLENGE						
	13-14	14-15	15-16	15-16 GOAL	VS. GOAL	VS. ACTUAL	16-17 GOAL			
TOTAL	98	103	36	107	(71)	(67)	40			
NEW	35	56	4	58	(54)	(52)	6			
RETAINED	63	47	32	49	(17)	(15)	34			
LOST	43	27	56							

BOYS_8 & UNDE	BOYS_8 & UNDER				GIRLS_8 & UNDER				
	13-14	14-15	15-16		13-14	14-15	15-16		
TOTAL	89	90	34	TOTAL	9	13	2		
NEW	29	49	4	NEW	6	7	0		
RETAINED	60	41	30	RETAINED	3	6	2		
LOST	32	23	46	LOST	11	4	10		
RATIO BOYS									
TO GIRLS			94.4%				5.6%		

#### NYH2023 MALONE MINOR HOCKEY

BOYS & GIRLS_8	& UNDER			2 AND 2 CHALLENGE				
	13-14	14-15	15-16	15-16 GOAL	VS. GOAL	VS. ACTUAL	16-17 GOAL	
TOTAL	66	77	114	81	33	37	118	
NEW	32	43	53	45	8	10	55	
RETAINED	34	34	61	36	25	27	63	
LOST	20	19	12					

BOYS_8 & UNDE	R			GIRLS_8 & UNDER				
	13-14	14-15	15-16		13-14	14-15	15-16	
TOTAL	56	64	81	TOTAL	10	13	33	
NEW	28	35	37	NEW	4	8	16	
RETAINED	28	29	44	RETAINED	6	5	17	
LOST	16	16	12	LOST	4	3	0	
RATIO BOYS								
TO GIRLS			71.1%				28.9%	

# NYH4394 MAMARONECK (TOWN OF)

BOYS & GIRLS_8	& UNDER			2 AND 2 CHALLENGE				
13-14 14-15 15-16				15-16 GOAL	VS. GOAL	VS. ACTUAL	16-17 GOAL	
TOTAL	84	72	85	76	9	13	89	
NEW	40	43	56	45	11	13	58	
RETAINED	44	29	29	31	(2)	0	31	
LOST	44	35	28					

BOYS_8 & UNDE	R			GIRLS_8 & UNDER				
	13-14	14-15	15-16		13-14	14-15	15-16	
TOTAL	71	63	77	TOTAL	13	9	8	
NEW	30	38	49	NEW	10	5	7	
RETAINED	41	25	28	RETAINED	3	4	1	
LOST	36	29	21	LOST	8	6	7	
RATIO BOYS								
TO GIRLS			90.6%				9.4%	



NYH0055 MAMARONECK YOUTH HOCKEY
---------------------------------

BOYS & GIRLS_8	& UNDER			2 AND 2 CHALLENGE				
	13-14	14-15	15-16	15-16 GOAL	VS. GOAL	VS. ACTUAL	16-17 GOAL	
TOTAL	34	30	32	34	(2)	2	36	
NEW	14	20	17	22	(5)	(3)	19	
RETAINED	20	10	15	12	3	5	17	
LOST	3	2	1					

BOYS_8 & UNDE	R			GIRLS_8 & UNDER				
	13-14	14-15	15-16		13-14	14-15	15-16	
TOTAL	28	27	26	TOTAL	6	3	6	
NEW	13	18	13	NEW	1	2	4	
RETAINED	15	9	13	RETAINED	5	1	2	
LOST	2	2	1	LOST	1	0	0	
RATIO BOYS								
TO GIRLS			81.3%				18.8%	

# NYH2016 MASSENA MINOR HOCKEY ASSOCIAITON

BOYS & GIRLS_8	& UNDER			2 AND 2 CHALLENGE				
	13-14	14-15	15-16	15-16 GOAL	VS. GOAL	VS. ACTUAL	16-17 GOAL	
TOTAL	62	60	62	64	(2)	2	66	
NEW	26	17	25	19	6	8	27	
RETAINED	36	43	37	45	(8)	(6)	39	
LOST	11	9	8					

BOYS_8 & UNDI	ER			GIRLS_8 & UNDER				
	13-14	14-15	15-16		13-14	14-15	15-16	
TOTAL	48	45	39	TOTAL	14	15	23	
NEW	18	10	12	NEW	8	7	13	
RETAINED	30	35	27	RETAINED	6	8	10	
LOST	6	2	6	LOST	5	7	2	
RATIO BOYS TO GIRLS			62.9%				37.1%	

# NYH1055 MID STATE YOUTH HOCKEY ASSOCIATION

BOYS & GIRLS_8	& UNDER			2 AND 2 CHALLENGE			
	13-14	14-15	15-16	15-16 GOAL	VS. GOAL	VS. ACTUAL	16-17 GOAL
TOTAL	126	127	127	131	(4)	0	131
NEW	68	56	50	58	(8)	(6)	52
RETAINED	58	71	77	73	4	6	79
LOST	33	25	17				

BOYS_8 & UNDE	BOYS_8 & UNDER				GIRLS_8 & UNDER			
	13-14	14-15	15-16		13-14	14-15	15-16	
TOTAL	115	119	122	TOTAL	11	8	5	
NEW	61	53	47	NEW	7	3	3	
RETAINED	54	66	75	RETAINED	4	5	2	
LOST	26	21	15	LOST	7	4	2	
RATIO BOYS								
TO GIRLS			96.1%				3.9%	



NYH4269	MILLBROOK YOUTH HOCKEY

BOYS & GIRLS_8 & UNDER				2 AND 2 CHALLENGE			
	13-14	14-15	15-16	15-16 GOAL	VS. GOAL	VS. ACTUAL	16-17 GOAL
TOTAL	63	57	28	61	(33)	(29)	32
NEW	43	31	12	33	(21)	(19)	14
RETAINED	20	26	16	28	(12)	(10)	18
LOST	3	20	21				

BOYS_8 & UNDE	BOYS_8 & UNDER				GIRLS_8 & UNDER			
	13-14	14-15	15-16		13-14	14-15	15-16	
TOTAL	53	49	25	TOTAL	10	8	3	
NEW	38	26	11	NEW	5	5	1	
RETAINED	15	23	14	RETAINED	5	3	2	
LOST	3	15	19	LOST	0	5	2	
RATIO BOYS								
TO GIRLS			89.3%				10.7%	

#### NYH1019 MOHAWK VALLEY YOUTH HOCKEY ASSOCIATION

BOYS & GIRLS_8 & UNDER				2 AND 2 CHALLENGE			
	13-14	14-15	15-16	15-16 GOAL	VS. GOAL	VS. ACTUAL	16-17 GOAL
TOTAL	27	42	17	46	(29)	(25)	21
NEW	20	25	3	27	(24)	(22)	5
RETAINED	7	17	14	19	(5)	(3)	16
LOST	16	8	20				

BOYS_8 & UNDE	BOYS_8 & UNDER				GIRLS_8 & UNDER			
	13-14	14-15	15-16		13-14	14-15	15-16	
TOTAL	25	40	17	TOTAL	2	2	0	
NEW	19	24	3	NEW	1	1	0	
RETAINED	6	16	14	RETAINED	1	1	0	
LOST	12	8	19	LOST	4	0	1	
RATIO BOYS								
TO GIRLS			100.0%				0.0%	

# NYH3112 MONROE COUNTY YOUTH HOCKEY

BOYS & GIRLS_8 & UNDER				2 AND 2 CHALLENGE			
	13-14	14-15	15-16	15-16 GOAL	VS. GOAL	VS. ACTUAL	16-17 GOAL
TOTAL	86	127	134	131	3	7	138
NEW	40	81	62	83	(21)	(19)	64
RETAINED	46	46	72	48	24	26	74
LOST	36	25	23				

BOYS_8 & UNDE	BOYS_8 & UNDER				GIRLS_8 & UNDER			
	13-14	14-15	15-16		13-14	14-15	15-16	
TOTAL	75	113	121	TOTAL	11	14	13	
NEW	33	72	55	NEW	7	9	7	
RETAINED	42	41	66	RETAINED	4	5	6	
LOST	26	21	16	LOST	10	4	7	
RATIO BOYS								
TO GIRLS			90.3%				9.7%	



NYH0080	NASSAU COUNTY HOCKEY
NYHUU8U	NASSAU COUNTY HOCKEY

BOYS & GIRLS_8 & UNDER				2 AND 2 CHALLENGE					
13-14 14-15 15-16			15-16 GOAL	VS. GOAL	VS. ACTUAL	16-17 GOAL			
TOTAL	115	112	138	116	22	26	142		
NEW	64	52	72	54	18	20	74		
RETAINED	51	60	66	62	4	6	68		
LOST	18	17	10						

BOYS_8 & UNDE	BOYS_8 & UNDER				GIRLS_8 & UNDER				
	13-14	14-15	15-16		13-14	14-15	15-16		
TOTAL	111	109	135	TOTAL	4	3	3		
NEW	62	50	69	NEW	2	2	3		
RETAINED	49	59	66	RETAINED	2	1	0		
LOST	18	16	8	LOST	0	1	2		
RATIO BOYS									
TO GIRLS			97.8%				2.2%		

#### NYH1021 NEW HARTFORD YOUTH HOCKEY

BOYS & GIRLS_8 & UNDER				2 AND 2 CHALLENGE			
	13-14	14-15	15-16	15-16 GOAL	VS. GOAL	VS. ACTUAL	16-17 GOAL
TOTAL	88	86	14	90	(76)	(72)	18
NEW	37	33	0	35	(35)	(33)	2
RETAINED	51	53	14	55	(41)	(39)	16
LOST	27	19	53				

BOYS_8 & UNDE	BOYS_8 & UNDER				R			
	13-14	14-15	15-16		13-14	14-15	15-16	
TOTAL	75	68	11	TOTAL	13	18	3	
NEW	31	23	0	NEW	6	10	0	
RETAINED	44	45	11	RETAINED	7	8	3	
LOST	20	16	39	LOST	7	3	14	
RATIO BOYS								
TO GIRLS			78.6%				21.4%	

# NYH4019 NEW ROCHELLE LIGHTNING HOCKEY

BOYS & GIRLS_8 & UNDER					2 AND 2 CHALLENGE			
13-14 14-15 15-16				15-16 GOAL	VS. GOAL	VS. ACTUAL	16-17 GOAL	
TOTAL	47	70	55	74	(19)	(15)	59	
NEW	29	49	20	51	(31)	(29)	22	
RETAINED	18	21	35	23	12	14	37	
LOST	1	13	30					

BOYS_8 & UNDE	BOYS_8 & UNDER				र					
	13-14	14-15	15-16		13-14	14-15	15-16			
TOTAL	38	55	46	TOTAL	9	15	9			
NEW	20	38	17	NEW	9	11	3			
RETAINED	18	17	29	RETAINED	0	4	6			
LOST	1	9	21	LOST	0	4	9			
RATIO BOYS										
TO GIRLS			83.6%				16.4%			



NYH0123	NEW YORK CITY CYCLONES INCE

BOYS & GIRLS_8 & UNDER					2 AND 2 CH	AND 2 CHALLENGE				
13-14 14-15 15-16				15-16 GOAL	VS. GOAL	VS. ACTUAL	16-17 GOAL			
TOTAL	18	19	19	23	(4)	0	23			
NEW	13	16	15	18	(3)	(1)	17			
RETAINED	5	3	4	5	(1)	1	6			
LOST	4	2	1							

BOYS_8 & UNDER				GIRLS_8 & UNDE	DER			
	13-14	14-15	15-16		13-14	14-15	15-16	
TOTAL	18	18	18	TOTAL	0	1	1	
NEW	13	15	15	NEW	0	1	0	
RETAINED	5	3	3	RETAINED	0	0	1	
LOST	4	2	1	LOST	0	0	0	
RATIO BOYS								
TO GIRLS			94.7%				5.3%	

#### NYH3091 NIAGARA JUNIOR PURPLE EAGLES

BOYS & GIRLS_8	BOYS & GIRLS_8 & UNDER				2 AND 2 CHALLENGE			
13-14 14-15 15-16				15-16 GOAL	VS. GOAL	VS. ACTUAL	16-17 GOAL	
TOTAL	296	243	202	247	(45)	(41)	206	
NEW	114	67	82	69	13	15	84	
RETAINED	182	176	120	178	(58)	(56)	122	
LOST	70	85	54					

BOYS_8 & UNDE	BOYS_8 & UNDER				₹				
	13-14	14-15	15-16		13-14	14-15	15-16		
TOTAL	262	204	170	TOTAL	34	39	32		
NEW	98	55	66	NEW	16	12	16		
RETAINED	164	149	104	RETAINED	18	27	16		
LOST	61	78	44	LOST	9	7	10		
RATIO BOYS									
TO GIRLS			84.2%				15.8%		

# NYH2069 NORFOLK NORWOOD MINOR HOCKEY ASSOCIAITON

BOYS & GIRLS_8	BOYS & GIRLS_8 & UNDER				2 AND 2 CHALLENGE			
	13-14 14-15 15-16				VS. GOAL	VS. ACTUAL	16-17 GOAL	
TOTAL	42	34	22	38	(16)	(12)	26	
NEW	12	11	16	13	3	5	18	
RETAINED	30	23	6	25	(19)	(17)	8	
LOST	10	10	17					

BOYS_8 & UNDER				GIRLS_8 & UNDE	₹		15-16		
	13-14	14-15	15-16		13-14	14-15	15-16		
TOTAL	32	22	16	TOTAL	10	12	6		
NEW	7	6	12	NEW	5	5	4		
RETAINED	25	16	4	RETAINED	5	7	2		
LOST	7	8	9	LOST	3	2	8		
RATIO BOYS									
TO GIRLS			72.7%				27.3%		



NYH2214 NORTH COUNTRY YOUTH HOCKEY INC
--

BOYS & GIRLS_8 & UNDER				2 AND 2 CHALLENGE			
13-14 14-15 15-16				15-16 GOAL	VS. GOAL	VS. ACTUAL	16-17 GOAL
TOTAL	49	48	55	52	3	7	59
NEW	28	31	23	33	(10)	(8)	25
RETAINED	21	17	32	19	13	15	34
LOST	2	22	12				

BOYS_8 & UNDER			GIRLS_8 & UNDER				
	13-14	14-15	15-16		13-14	14-15	15-16
TOTAL	36	38	42	TOTAL	13	10	13
NEW	19	24	18	NEW	9	7	5
RETAINED	17	14	24	RETAINED	4	3	8
LOST	1	15	10	LOST	1	7	2
RATIO BOYS							
TO GIRLS			76.4%				23.6%

#### NYH3247 NORTHERN CHAUTAUQUA COUNTY YOUTH HOCKEY

BOYS & GIRLS_8 & UNDER				2 AND 2 CHALLENGE			
	13-14	14-15	15-16	15-16 GOAL	VS. GOAL	VS. ACTUAL	16-17 GOAL
TOTAL	54	46	47	50	(3)	1	51
NEW	16	17	14	19	(5)	(3)	16
RETAINED	38	29	33	31	2	4	35
LOST	9	7	6				

BOYS_8 & UNDER			GIRLS_8 & UNDER				
	13-14	14-15	15-16		13-14	14-15	15-16
TOTAL	48	40	41	TOTAL	6	6	6
NEW	13	12	12	NEW	3	5	2
RETAINED	35	28	29	RETAINED	3	1	4
LOST	7	7	5	LOST	2	0	1
RATIO BOYS							
TO GIRLS			87.2%				12.8%

# NYH2182 NORTH FRANKLIN SPORTS INC

BOYS & GIRLS_8 & UNDER				2 AND 2 CHALLENGE			
	13-14	14-15	15-16	15-16 GOAL	VS. GOAL	VS. ACTUAL	16-17 GOAL
TOTAL	56	60	74	64	10	14	78
NEW	26	28	36	30	6	8	38
RETAINED	30	32	38	34	4	6	40
LOST	24	10	14				

BOYS_8 & UNDER			GIRLS_8 & UNDER				
	13-14	14-15	15-16		13-14	14-15	15-16
TOTAL	44	47	52	TOTAL	12	13	22
NEW	17	22	23	NEW	9	6	13
RETAINED	27	25	29	RETAINED	3	7	9
LOST	18	6	11	LOST	6	4	3
RATIO BOYS							
TO GIRLS			70.3%				29.7%



NYH4033	NORTH PARK HOCKEY

BOYS & GIRLS 8 & UNDER				2 AND 2 CHALLENGE			
13-14 14-15 15-16			15-16 GOAL	VS. GOAL	VS. ACTUAL	16-17 GOAL	
TOTAL	62	60	62	64	(2)	2	66
NEW	30	24	23	26	(3)	(1)	25
RETAINED	32	36	39	38	1	3	41
LOST	17	11	5				

BOYS_8 & UNDE	BOYS_8 & UNDER				₹			
	13-14	14-15	15-16		13-14	14-15	15-16	
TOTAL	57	56	61	TOTAL	5	4	1	
NEW	28	21	23	NEW	2	3	0	
RETAINED	29	35	38	RETAINED	3	1	1	
LOST	17	8	3	LOST	0	3	2	
RATIO BOYS								
TO GIRLS			98.4%				1.6%	

### NYH4020 NORTH ROCKLAND YOUTH HOCKEY ASSOCIAITON

BOYS & GIRLS_8 & UNDER				2 AND 2 CHALLENGE			
	13-14 14-15 15-16			15-16 GOAL	VS. GOAL	VS. ACTUAL	16-17 GOAL
TOTAL	34	43	27	47	(20)	(16)	31
NEW	18	23	6	25	(19)	(17)	8
RETAINED	16	20	21	22	(1)	1	23
LOST	7	7	17				

BOYS_8 & UNDE	BOYS_8 & UNDER				R				
	13-14	14-15	15-16		13-14	14-15	15-16		
TOTAL	30	38	27	TOTAL	4	5	0		
NEW	16	19	6	NEW	2	4	0		
RETAINED	14	19	21	RETAINED	2	1	0		
LOST	6	5	14	LOST	1	2	3		
RATIO BOYS									
TO GIRLS			100.0%				0.0%		

## NYH2072 OGDENSBURG MINOR HOCKEY

BOYS & GIRLS_8 & UNDER			2 AND 2 CHALLENGE				
	13-14 14-15 15-16			15-16 GOAL	VS. GOAL	VS. ACTUAL	16-17 GOAL
TOTAL	78	85	57	89	(32)	(28)	61
NEW	17	32	11	34	(23)	(21)	13
RETAINED	61	53	46	55	(9)	(7)	48
LOST	22	15	23				

BOYS_8 & UNDE	BOYS_8 & UNDER				₹		<b>14-15 15-16</b> 18 5		
	13-14	14-15	15-16		13-14	14-15	15-16		
TOTAL	71	67	52	TOTAL	7	18	5		
NEW	14	21	11	NEW	3	11	0		
RETAINED	57	46	41	RETAINED	4	7	5		
LOST	15	14	14	LOST	7	1	9		
RATIO BOYS									
TO GIRLS			91.2%				8.8%		



NIVI 12047	OLEAN ADEA VOLITILLIOCKEV
NYH3047	OLEAN AREA YOUTH HOCKEY

BOYS & GIRLS_8 & UNDER				2 AND 2 CHALLENGE					
13-14 14-15 15-16			15-16 GOAL	VS. GOAL	VS. ACTUAL	16-17 GOAL			
TOTAL	28	30	57	34	23	27	61		
NEW	4	17	35	19	16	18	37		
RETAINED	24	13	22	15	7	9	24		
LOST	12	3	1						

BOYS_8 & UNDE	BOYS_8 & UNDER			GIRLS_8 & UNDER	₹		15-16		
	13-14	14-15	15-16		13-14	14-15	15-16		
TOTAL	22	19	44	TOTAL	6	11	13		
NEW	3	10	26	NEW	1	7	9		
RETAINED	19	9	18	RETAINED	5	4	4		
LOST	10	3	0	LOST	2	0	1		
RATIO BOYS									
TO GIRLS			77.2%				22.8%		

#### NYH1007 ONONDAGA YOUTH HOCKEY

BOYS & GIRLS_8	BOYS & GIRLS_8 & UNDER			2 AND 2 CHALLENGE			
	13-14 14-15 15-16			15-16 GOAL	VS. GOAL	VS. ACTUAL	16-17 GOAL
TOTAL	43	44	46	48	(2)	2	50
NEW	25	27	15	29	(14)	(12)	17
RETAINED	18	17	31	19	12	14	33
LOST	22	16	10				

BOYS_8 & UNDE	BOYS_8 & UNDER			GIRLS_8 & UNDER	₹		<b>15-16</b> 5 3	
	13-14	14-15	15-16		13-14	14-15	15-16	
TOTAL	33	40	41	TOTAL	10	4	5	
NEW	20	25	12	NEW	5	2	3	
RETAINED	13	15	29	RETAINED	5	2	2	
LOST	17	11	9	LOST	5	5	1	
RATIO BOYS								
TO GIRLS			89.1%				10.9%	

## NYH1152 OSWEGO MINOR HOCKEY ASSOCIATION INC

BOYS & GIRLS_8 & UNDER				2 AND 2 CHALLENGE							
13-14 14-15 15-16				15-16 GOAL	VS. GOAL	VS. ACTUAL	16-17 GOAL				
TOTAL	111	114	120	118	2	6	124				
NEW	34	37	45	39	6	8	47				
RETAINED	77	77	75	79	(4)	(2)	77				
LOST	20	12	19								

BOYS_8 & UNDE	BOYS_8 & UNDER				GIRLS_8 & UNDER				
	13-14	14-15	15-16		13-14	14-15	15-16		
TOTAL	81	87	88	TOTAL	30	27	32		
NEW	26	30	32	NEW	8	7	13		
RETAINED	55	57	56	RETAINED	22	20	19		
LOST	16	7	15	LOST	4	5	4		
RATIO BOYS									
TO GIRLS			73.3%				26.7%		



NIVILIONCO	DAL ICE HOCKEY
NYH0068	PAL ICE HOCKEY

BOYS & GIRLS_8 & UNDER				2 AND 2 CHALLENGE			
13-14 14-15 15-16				15-16 GOAL	VS. GOAL	VS. ACTUAL	16-17 GOAL
TOTAL	16	21	11	25	(14)	(10)	15
NEW	11	19	10	21	(11)	(9)	12
RETAINED	5	2	1	4	(3)	(1)	3
LOST	1	0	1				

BOYS_8 & UNDE	BOYS_8 & UNDER				GIRLS_8 & UNDER				
	13-14	14-15	15-16		13-14	14-15	15-16		
TOTAL	16	21	11	TOTAL	0	0	0		
NEW	11	19	10	NEW	0	0	0		
RETAINED	5	2	1	RETAINED	0	0	0		
LOST	1	0	1	LOST	0	0	0		
RATIO BOYS									
TO GIRLS			100.0%				0.0%		

# NYH4404 PALISADES PREDATORS HOCKEY CLUB

BOYS & GIRLS_8 & UNDER				2 AND 2 CHALLENGE				
13-14 14-15 15-16			15-16 GOAL	VS. GOAL	VS. ACTUAL	16-17 GOAL		
TOTAL	39	31	38	35	3	7	42	
NEW	18	16	14	18	(4)	(2)	16	
RETAINED	21	15	24	17	7	9	26	
LOST	4	9	6					

BOYS_8 & UNDE	BOYS_8 & UNDER				GIRLS_8 & UNDER				
	13-14	14-15	15-16		13-14	14-15	15-16		
TOTAL	35	29	36	TOTAL	4	2	2		
NEW	17	15	12	NEW	1	1	2		
RETAINED	18	14	24	RETAINED	3	1	0		
LOST	4	8	6	LOST	0	1	0		
RATIO BOYS									
TO GIRLS			94.7%				5.3%		

### NYH3143 PERINTON YOUTH HOCKEY

BOYS & GIRLS_8 & UNDER				2 AND 2 CHALLENGE				
13-14 14-15 15-16			15-16 GOAL	VS. GOAL	VS. ACTUAL	16-17 GOAL		
TOTAL	158	169	141	173	(32)	(28)	145	
NEW	61	65	40	67	(27)	(25)	42	
RETAINED	97	104	101	106	(5)	(3)	103	
LOST	45	22	18					

BOYS_8 & UNDE	BOYS_8 & UNDER				GIRLS_8 & UNDER				
	13-14	14-15	15-16		13-14	14-15	15-16		
TOTAL	150	157	131	TOTAL	8	12	10		
NEW	57	57	34	NEW	4	8	6		
RETAINED	93	100	97	RETAINED	4	4	4		
LOST	38	20	15	LOST	7	2	3		
RATIO BOYS									
TO GIRLS			92.9%				7.1%		



NYH222	PLATTSBURGH YOUTH HOCKEY ASSOCIATION

BOYS & GIRLS_8 & UNDER				2 AND 2 CHALLENGE			
	13-14	14-15	15-16	15-16 GOAL	VS. GOAL	VS. ACTUAL	16-17 GOAL
TOTAL	130	127	113	131	(18)	(14)	117
NEW	51	51	48	53	(5)	(3)	50
RETAINED	79	76	65	78	(13)	(11)	67
LOST	39	36	46				

BOYS_8 & UNDE	BOYS_8 & UNDER				GIRLS_8 & UNDER				
	13-14	14-15	15-16		13-14	14-15	15-16		
TOTAL	112	108	95	TOTAL	18	19	18		
NEW	41	40	37	NEW	10	11	11		
RETAINED	71	68	58	RETAINED	8	8	7		
LOST	31	28	37	LOST	8	8	9		
RATIO BOYS									
TO GIRLS			84.1%				15.9%		

#### NYH2015 POTSDAM JUNIOR HOCKEY

BOYS & GIRLS_8 & UNDER			2 AND 2 CHALLENGE				
	13-14	14-15	15-16	15-16 GOAL	VS. GOAL	VS. ACTUAL	16-17 GOAL
TOTAL	60	61	54	65	(11)	(7)	58
NEW	19	17	17	19	(2)	0	19
RETAINED	41	44	37	46	(9)	(7)	39
LOST	7	8	10				

BOYS_8 & UNDE	BOYS_8 & UNDER			GIRLS_8 & UNDER			
	13-14	14-15	15-16		13-14	14-15	15-16
TOTAL	46	49	44	TOTAL	14	12	10
NEW	16	14	14	NEW	3	3	3
RETAINED	30	35	30	RETAINED	11	9	7
LOST	6	5	8	LOST	1	3	2
RATIO BOYS							
TO GIRLS			81.5%				18.5%

## NYH0096 PRESTIGE WORLDWIDE YOUTH HOCKEY

BOYS & GIRLS_8 & UNDER				2 AND 2 CHALLENGE			
	13-14	14-15	15-16	15-16 GOAL	VS. GOAL	VS. ACTUAL	16-17 GOAL
TOTAL	0	0	164	4	160	164	168
NEW	0	0	108	2	106	108	110
RETAINED	0	0	56	2	54	56	58
LOST	0	0	0				

BOYS_8 & UNDE	BOYS_8 & UNDER			GIRLS_8 & UNDER			
	13-14	14-15	15-16		13-14	14-15	15-16
TOTAL	0	0	151	TOTAL	0	0	13
NEW	0	0	99	NEW	0	0	9
RETAINED	0	0	52	RETAINED	0	0	4
LOST	0	0	0	LOST	0	0	0
RATIO BOYS							
TO GIRLS			92.1%				7.9%



NYH0088	RICHMOND THUNDER (STATEN ISLAND RANGERS)

BOYS & GIRLS_8 & UNDER			2 AND 2 CHALLENGE				
	13-14	14-15	15-16	15-16 GOAL	VS. GOAL	VS. ACTUAL	16-17 GOAL
TOTAL	16	41	58	45	13	17	62
NEW	9	32	37	34	3	5	39
RETAINED	7	9	21	11	10	12	23
LOST	7	1	9				

BOYS_8 & UNDER			GIRLS_8 & UNDER				
	13-14	14-15	15-16		13-14	14-15	15-16
TOTAL	16	40	58	TOTAL	0	1	0
NEW	9	31	37	NEW	0	1	0
RETAINED	7	9	21	RETAINED	0	0	0
LOST	7	1	9	LOST	0	0	0
RATIO BOYS							
TO GIRLS			100.0%				0.0%

#### NYH0017 THE RINX YOUTH HOCKEY ASSOCIATION

BOYS & GIRLS_8 & UNDER			2 AND 2 CHALLENGE				
	13-14	14-15	15-16	15-16 GOAL	VS. GOAL	VS. ACTUAL	16-17 GOAL
TOTAL	105	137	126	141	(15)	(11)	130
NEW	58	90	88	92	(4)	(2)	90
RETAINED	47	47	38	49	(11)	(9)	40
LOST	7	12	45				

BOYS_8 & UNDER			GIRLS_8 & UNDER				
	13-14	14-15	15-16		13-14	14-15	15-16
TOTAL	99	132	117	TOTAL	6	5	9
NEW	55	86	82	NEW	3	4	6
RETAINED	44	46	35	RETAINED	3	1	3
LOST	7	11	45	LOST	0	1	0
RATIO BOYS							
TO GIRLS			92.9%				7.1%

## NYH4410 RIVERBANK STATE PARK

BOYS & GIRLS_8 & UNDER			2 AND 2 CHALLENGE				
	13-14	14-15	15-16	15-16 GOAL	VS. GOAL	VS. ACTUAL	16-17 GOAL
TOTAL	10	20	28	24	4	8	32
NEW	8	15	16	17	(1)	1	18
RETAINED	2	5	12	7	5	7	14
LOST	3	1	1				

BOYS_8 & UNDE	BOYS_8 & UNDER			GIRLS_8 & UNDER			
	13-14	14-15	15-16		13-14	14-15	15-16
TOTAL	7	13	21	TOTAL	3	7	7
NEW	5	10	13	NEW	3	5	3
RETAINED	2	3	8	RETAINED	0	2	4
LOST	1	0	1	LOST	2	1	0
RATIO BOYS							
TO GIRLS			75.0%				25.0%



NIV/112020	DOCUECTED CONTRACTOR DED MUNICO
NYH3029	ROCHESTER GRIZZILIES RED WINGS

BOYS & GIRLS_8	& UNDER			2 AND 2 CHALLENGE			
	13-14	14-15	15-16	15-16 GOAL	VS. GOAL	VS. ACTUAL	16-17 GOAL
TOTAL	46	32	13	36	(23)	(19)	17
NEW	29	16	8	18	(10)	(8)	10
RETAINED	17	16	5	18	(13)	(11)	7
LOST	1	3	9				

BOYS_8 & UNDE	R			GIRLS_8 & UNDER				
	13-14	14-15	15-16		13-14	14-15	15-16	
TOTAL	43	30	10	TOTAL	3	2	3	
NEW	28	14	5	NEW	1	2	3	
RETAINED	15	16	5	RETAINED	2	0	0	
LOST	1	3	8	LOST	0	0	1	
RATIO BOYS								
TO GIRLS			76.9%				23.1%	

# NYH3053 ROCHESTER YOUTH HOCKEY LEAGUE

BOYS & GIRLS_8	& UNDER			2 AND 2 CHALLENGE			
	13-14	14-15	15-16	15-16 GOAL	VS. GOAL	VS. ACTUAL	16-17 GOAL
TOTAL	108	125	87	129	(42)	(38)	91
NEW	55	58	34	60	(26)	(24)	36
RETAINED	53	67	53	69	(16)	(14)	55
LOST	23	15	34				

BOYS_8 & UNDE	R			GIRLS_8 & UNDER				
	13-14	14-15	15-16		13-14	14-15	15-16	
TOTAL	98	107	77	TOTAL	10	18	10	
NEW	50	45	28	NEW	5	13	6	
RETAINED	48	62	49	RETAINED	5	5	4	
LOST	21	14	29	LOST	2	1	5	
RATIO BOYS								
TO GIRLS			88.5%				11.5%	

## NYH1251 ROME YOUTH HOCKEY ASSOCIATION

BOYS & GIRLS_8	& UNDER			2 AND 2 CHALLENGE			
	13-14	14-15	15-16	15-16 GOAL	VS. GOAL	VS. ACTUAL	16-17 GOAL
TOTAL	116	156	100	160	(60)	(56)	104
NEW	91	94	41	96	(55)	(53)	43
RETAINED	25	62	59	64	(5)	(3)	61
LOST	19	42	73				

BOYS_8 & UNDE	R			GIRLS_8 & UNDER				
	13-14	14-15	15-16		13-14	14-15	15-16	
TOTAL	89	131	76	TOTAL	27	25	24	
NEW	67	77	27	NEW	24	17	14	
RETAINED	22	54	49	RETAINED	3	8	10	
LOST	12	28	59	LOST	7	14	14	
RATIO BOYS								
TO GIRLS			76.0%				24.0%	



BOYS & GIRLS_8	& UNDER			2 AND 2 CHALLENGE			
	13-14 14-15 15-16			15-16 GOAL	VS. GOAL	VS. ACTUAL	16-17 GOAL
TOTAL	72	88	130	92	38	42	134
NEW	46	52	79	54	25	27	81
RETAINED	26	36	51	38	13	15	53
LOST	6	10	11				

BOYS_8 & UNDE	R			GIRLS_8 & UNDER				
	13-14	14-15	15-16		13-14	14-15	15-16	
TOTAL	71	80	112	TOTAL	1	8	18	
NEW	45	45	67	NEW	1	7	12	
RETAINED	26	35	45	RETAINED	0	1	6	
LOST	5	10	10	LOST	1	0	1	
RATIO BOYS								
TO GIRLS			86.2%				13.8%	

### NYH3119 SAINTS HOCKEY CLUB

BOYS & GIRLS_8	& UNDER			2 AND 2 CHALLENGE			
	13-14 14-15 15-16			15-16 GOAL	VS. GOAL	VS. ACTUAL	16-17 GOAL
TOTAL	123	135	125	139	(14)	(10)	129
NEW	60	67	446	69	(23)	(21)	48
RETAINED	63	68	79	70	9	11	81
LOST	12	6	11				

BOYS_8 & UNDE	R			GIRLS_8 & UNDER				
	13-14	14-15	15-16		13-14	14-15	15-16	
TOTAL	115	126	117	TOTAL	8	9	8	
NEW	57	60	44	NEW	3	7	2	
RETAINED	58	66	73	RETAINED	5	2	6	
LOST	11	6	11	LOST	1	0	0	
RATIO BOYS								
TO GIRLS			93.6%				6.4%	

#### NYH1093 SALMON RIVER HOCKEY

BOYS & GIRLS_8	& UNDER			2 AND 2 CHALLENGE			
	13-14	14-15	15-16	15-16 GOAL	VS. GOAL	VS. ACTUAL	16-17 GOAL
TOTAL	42	46	47	50	(3)	1	51
NEW	18	21	21	23	(2)	0	23
RETAINED	24	25	26	27	(1)	1	28
LOST	13	5	14				

BOYS_8 & UNDER				GIRLS_8 & UNDER			
	13-14	14-15	15-16		15-16		
TOTAL	35	34	36	TOTAL	7	12	11
NEW	14	15	16	NEW	4	6	5
RETAINED	21	19	20	RETAINED	3	6	6
LOST	9	4	10	LOST	4	1	4
RATIO BOYS							
TO GIRLS			76.6%				23.4%



NYH2122	SARANAC LAKE PEE WEE HOCKEY

BOYS & GIRLS_8 & UNDER				2 AND 2 CHALLENGE				
13-14 14-15 15-16			15-16 GOAL	VS. GOAL	VS. ACTUAL	16-17 GOAL		
TOTAL	71	40	49	44	5	9	53	
NEW	29	11	18	13	5	7	20	
RETAINED	42	29	31	31	0	2	33	
LOST	30	27	12					

BOYS_8 & UNDE	BOYS_8 & UNDER				GIRLS_8 & UNDER			
13-14 14-15 15-16 13-14 14-15					14-15	15-16		
TOTAL	43	25	32	TOTAL	28	15	17	
NEW	17	5	12	NEW	12	6	6	
RETAINED	26	20	20	RETAINED	16	9	11	
LOST	15	13	5	LOST	15	14	7	
RATIO BOYS								
TO GIRLS			65.3%				34.7%	

#### NYH2075 SARATOGA YOUTH HOCKEY INCORPORATED

BOYS & GIRLS_8 & UNDER				2 AND 2 CHALLENGE				
13-14 14-15 15-16			15-16 GOAL	VS. GOAL	VS. ACTUAL	16-17 GOAL		
TOTAL	86	130	127	134	(7)	(3)	131	
NEW	41	73	52	75	(23)	(21)	54	
RETAINED	45	57	75	59	16	18	77	
LOST	10	16	23					

BOYS_8 & UNDER				GIRLS_8 & UNDER			
	13-14	14-15	15-16		13-14	14-15	15-16
TOTAL	72	103	104	TOTAL	14	27	23
NEW	34	56	41	NEW	7	17	11
RETAINED	38	47	63	RETAINED	710	12	4
10	13	17	9	LOST	0	3	6
RATIO BOYS							
TO GIRLS			81.9%				18.1%

### NYH4285 SAUGERTIES HOCKEY ASSOCIATION

BOYS & GIRLS_8 & UNDER				2 AND 2 CHALLENGE			
13-14 14-15 15-16			15-16 GOAL	VS. GOAL	VS. ACTUAL	16-17 GOAL	
TOTAL	0	66	170	70	100	104	174
NEW	0	48	127	50	77	79	129
RETAINED	0	18	43	20	23	25	45
LOST	0	0	11				

BOYS_8 & UNDE	BOYS_8 & UNDER				GIRLS_8 & UNDER			
	13-14	14-15	15-16		15-16			
TOTAL	0	55	138	TOTAL	0	11	32	
NEW	0	40	98	NEW	0	8	29	
RETAINED	0	15	40	RETAINED	0	3	3	
LOST	0	0	5	LOST	0	0	6	
RATIO BOYS								
TO GIRLS			81.2%				18.8%	



NYH4009	SCARSDALE YOUTH HOCKEY ASSOCIATION INC

BOYS & GIRLS_8 & UNDER				2 AND 2 CHALLENGE				
13-14 14-15 15-16			15-16 GOAL	VS. GOAL	VS. ACTUAL	16-17 GOAL		
TOTAL	48	46	34	50	(16)	(12)	38	
NEW	17	23	16	25	(9)	(7)	18	
RETAINED	31	23	18	25	(7)	(5)	20	
LOST	6	4	11					

BOYS_8 & UNDE	BOYS_8 & UNDER				GIRLS_8 & UNDER			
13-14 14-15 15-16					13-14	14-15	15-16	
TOTAL	41	40	31	TOTAL	7	6	3	
NEW	14	22	15	NEW	3	1	1	
RETAINED	27	18	16	RETAINED	4	5	2	
LOST	4	4	7	LOST	2	0	4	
RATIO BOYS								
TO GIRLS			91.2%				8.8%	

### NYH2012 SCHENECTADY YOUTH HOCKEY ASSOCIATION

BOYS & GIRLS_8 & UNDER				2 AND 2 CHALLENGE			
13-14 14-15 15-16			15-16 GOAL	VS. GOAL	VS. ACTUAL	16-17 GOAL	
TOTAL	39	99	48	103	(55)	(51)	52
NEW	14	69	5	71	(66)	(64)	7
RETAINED	25	30	43	32	11	13	45
LOST	25	2	25				

BOYS_8 & UNDER				GIRLS_8 & UNDE	DER			
	13-14	14-15	15-16		13-14	14-15	15-16	
TOTAL	37	85	44	TOTAL	2	14	4	
NEW	12	57	4	NEW	2	12	1	
RETAINED	25	28	40	RETAINED	0	2	3	
LOST	24	2	22	LOST	1	0	3	
RATIO BOYS								
TO GIRLS			91.7%				8.3%	

## NYH1084 SKANEATELES YOUTH HOCKEY ASSOCIATION

11111200-1	THE CONTROL OF THE CO									
BOYS & GIRLS_8	BOYS & GIRLS_8 & UNDER				2 AND 2 CHALLENGE					
13-14 14-15 15-16			15-16 GOAL	VS. GOAL	VS. ACTUAL	16-17 GOAL				
TOTAL	105	96	84	100	(16)	(12)	88			
NEW	34	29	27	31	(4)	(2)	29			
RETAINED	71	67	57	69	(12)	(10)	59			
LOST	18	17	20							

BOYS_8 & UNDE	BOYS_8 & UNDER				.S_8 & UNDER			
	13-14	14-15	15-16		15-16			
TOTAL	86	79	66	TOTAL	19	17	18	
NEW	27	18	22	NEW	7	11	5	
RETAINED	59	61	44	RETAINED	12	6	13	
LOST	12	10	17	LOST	6	7	3	
RATIO BOYS								
TO GIRLS			78.6%				21.4%	



	NYH1110	SOUTHERN TIER HOCKEY ASSOCIATION
--	---------	----------------------------------

BOYS & GIRLS_8 & UNDER				2 AND 2 CHALLENGE			
	13-14 14-15 15-16			15-16 GOAL	VS. GOAL	VS. ACTUAL	16-17 GOAL
TOTAL	170	160	154	164	(10)	(6)	158
NEW	50	55	41	57	(16)	(14)	43
RETAINED	120	105	113	107	6	8	115
LOST	22	16	101				

BOYS_8 & UNDE	BOYS_8 & UNDER				R			
	13-14	14-15	15-16		15-16			
TOTAL	162	148	142	TOTAL	8	12	12	
NEW	48	50	39	NEW	2	5	2	
RETAINED	114	98	103	RETAINED	6	7	10	
LOST	21	16	10	LOST	1	0	0	
RATIO BOYS								
TO GIRLS			92.2%				7.8%	

### NYH3383 SOUTHTOWNS STARS AHA

BOYS & GIRLS_8 & UNDER					2 AND 2 CHALLENGE			
13-14 14-15 15-16			15-16 GOAL	VS. GOAL	VS. ACTUAL	16-17 GOAL		
TOTAL	65	59	58	63	(5)	(1)	62	
NEW	42	22	23	24	(1)	1	25	
RETAINED	23	37	35	39	(4)	(2)	37	
LOST	17	13	13					

BOYS_8 & UNDER				GIRLS_8 & UNDE	_8 & UNDER			
	13-14	14-15	15-16		13-14	14-15	15-16	
TOTAL	60	57	56	TOTAL	5	2	2	
NEW	40	20	22	NEW	2	2	1	
RETAINED	20	37	34	RETAINED	3	0	1	
LOST	16	12	12	LOST	1	1	1	
RATIO BOYS								
TO GIRLS			96.6%				3.4%	

### NYH4087 ST BERNARDS SCHOOL HOCKEY CLUB

BOYS & GIRLS_8 & UNDER					2 AND 2 CHALLENGE			
	13-14 14-15 15-16			15-16 GOAL	VS. GOAL	VS. ACTUAL	16-17 GOAL	
TOTAL	58	54	6	58	(52)	(48)	10	
NEW	24	24	5	26	(21)	(19)	7	
RETAINED	34	30	1	32	(31)	(29)	3	
LOST	13	22	44					

BOYS_8 & UNDER				GIRLS_8 & UNDE	LS_8 & UNDER			
	13-14	14-15	15-16		15-16			
TOTAL	58	53	6	TOTAL	0	1	0	
NEW	24	23	5	NEW	0	1	0	
RETAINED	34	30	1	RETAINED	0	0	0	
LOST	13	20	43	LOST	0	2	1	
RATIO BOYS								
TO GIRLS			100.0%				0.0%	



BOYS & GIRLS_8 & UNDER					2 AND 2 CHALLENGE			
13-14 14-15 15-16			15-16 GOAL	VS. GOAL	VS. ACTUAL	16-17 GOAL		
TOTAL	61	64	54	68	(14)	(10)	58	
NEW	44	40	33	42	(9)	(7)	35	
RETAINED	17	24	21	26	(5)	(3)	23	
LOST	7	13	15					

BOYS_8 & UNDI	BOYS_8 & UNDER				GIRLS_8 & UNDER			
	13-14	14-15	15-16		13-14	14-15	15-16	
TOTAL	58	64	52	TOTAL	3	0	2	
NEW	43	40	31	NEW	1	0	2	
RETAINED	15	24	21	RETAINED	2	0	0	
LOST	7	12	15	LOST	0	1	0	
RATIO BOYS TO GIRLS			96.3%				3.7%	

### NYH0094 SUPERIOR ICE RINK YOUTH HOCKEY

BOYS & GIRLS_8	BOYS & GIRLS_8 & UNDER				2 AND 2 CHALLENGE				
13-14 14-15 15-16			15-16 GOAL	VS. GOAL	VS. ACTUAL	16-17 GOAL			
TOTAL	0	0	90	4	86	90	94		
NEW	0	0	72	2	70	72	74		
RETAINED	0	0	17	2	15	17	19		
LOST	0	0	19						

BOYS_8 & UNDE	BOYS_8 & UNDER				GIRLS_8 & UNDER			
	13-14	14-15	15-16		13-14	14-15	15-16	
TOTAL	0	0	86	TOTAL	0	0	4	
NEW	0	0	69	NEW	0	0	3	
RETAINED	0	01=	16	RETAINED	0	0	1	
LOST	0	0	19	LOST	0	0	0	
RATIO BOYS								
TO GIRLS			95.6%				4.4%	

## NYH0002 TEAM WESTCHESTER HOCKEY ASSOCIATION

BOYS & GIRLS_8	BOYS & GIRLS_8 & UNDER				2 AND 2 CHALLENGE				
13-14 14-15 15-16			15-16 GOAL	VS. GOAL	VS. ACTUAL	16-17 GOAL			
TOTAL	0	11	19	15	4	8	23		
NEW	0	11	19	13	6	8	21		
RETAINED	0	0	0	2	(2)	0	2		
LOST	0	0	0						

BOYS_8 & UNDE	BOYS_8 & UNDER				GIRLS_8 & UNDER				
	13-14	14-15	15-16		13-14	14-15	15-16		
TOTAL	0	0	10	TOTAL	0	1	4		
NEW	0	10	15	NEW	0	1	4		
RETAINED	0	0	0	RETAINED	0	0	0		
LOST	0	0	0	LOST	0	0	0		
RATIO BOYS									
TO GIRLS			78.9%				21.1%		



NYH3009	THOMAS CREEK ICE	ADENIA ADILITO
NYH3UU9	THUIVIAS CREEK ICE	AKENA ADULIS

BOYS & GIRLS_8 & UNDER				2 AND 2 CHALLENGE			
13-14 14-15 15-16			15-16 GOAL	VS. GOAL	VS. ACTUAL	16-17 GOAL	
TOTAL	0	0	6	4	2	6	10
NEW	0	0	6	2	4	6	8
RETAINED	0	0	0	2	(2)	0	2
LOST	0	0	0				

BOYS_8 & UNDI	BOYS_8 & UNDER				GIRLS_8 & UNDER				
	13-14	14-15	15-16		13-14	14-15	15-16		
TOTAL	0	0	6	TOTAL	0	0	0		
NEW	0	0	6	NEW	0	0	0		
RETAINED	0	0	0	RETAINED	0	0	0		
LOST	0	0	0	LOST	0	0	0		
RATIO BOYS TO GIRLS			100.0%				0.0%		

#### NYH2116 THOUSAND ISLAND YOUTH HOCKEY ASSOCIATION

BOYS & GIRLS_8	BOYS & GIRLS_8 & UNDER				2 AND 2 CHALLENGE			
13-14 14-15 15-16			15-16 GOAL	VS. GOAL	VS. ACTUAL	16-17 GOAL		
TOTAL	57	58	106	62	44	48	110	
NEW	26	23	72	25	47	49	74	
RETAINED	31	35	34	37	(3)	(1)	36	
LOST	12	12	18					

BOYS_8 & UNDE	BOYS_8 & UNDER				GIRLS_8 & UNDER			
	13-14	14-15	15-16		13-14	14-15	15-16	
TOTAL	37	43	77	TOTAL	20	15	29	
NEW	17	18	53	NEW	9	5	19	
RETAINED	20	25	24	RETAINED	11	10	10	
LOST	9	6	12	LOST	3	6	6	
RATIO BOYS								
TO GIRLS			72.6%				27.4%	

#### NYH1036 TOMPKINS GIRLS HOCKEY

BOYS & GIRLS_8	BOYS & GIRLS_8 & UNDER				2 AND 2 CHALLENGE			
13-14 14-15 15-16			15-16 GOAL	VS. GOAL	VS. ACTUAL	16-17 GOAL		
TOTAL	56	21	14	25	(11)	(7)	18	
NEW	33	6	3	8	(5)	(3)	5	
RETAINED	23	15	11	17	(6)	(4)	13	
LOST	6	32	5					

BOYS_8 & UNDI	BOYS_8 & UNDER				GIRLS_8 & UNDER				
	13-14	14-15	15-16		13-14	14-15	15-16		
TOTAL	0	0	0	TOTAL	56	21	14		
NEW	0	0	0	NEW	33	6	3		
RETAINED	0	0	0	RETAINED	23	15	11		
LOST	0	0	0	LOST	6	32	5		
RATIO BOYS TO GIRLS			0.0%				100.0%		



NYH3056	TOWN OF TONAWANDA YOUTH PARKS & REC DEP	-
NYH3U5b	TOWN OF TONAWANDA YOUTH PARKS & REC DEP	

BOYS & GIRLS_8 & UNDER				2 AND 2 CHALLENGE			
	13-14	14-15	15-16	15-16 GOAL	VS. GOAL	VS. ACTUAL	16-17 GOAL
TOTAL	135	122	134	126	8	12	138
NEW	53	52	58	54	4	6	60
RETAINED	82	70	76	72	4	6	78
LOST	21	14	12				

BOYS_8 & UNDE	BOYS_8 & UNDER				GIRLS_8 & UNDER			
	13-14	14-15	15-16		13-14	14-15	15-16	
TOTAL	122	110	113	TOTAL	13	12	21	
NEW	42	47	45	NEW	11	5	13	
RETAINED	80	63	68	RETAINED	2	7	8	
LOST	19	13	11	LOST	2	1	1	
RATIO BOYS TO GIRLS			84.3%				15.7%	

### NYH3187 TRI-COUNTY YOUTH HOCKEY

BOYS & GIRLS_8	& UNDER			2 AND 2 CHALLENGE			
	13-14	14-15	15-16	15-16 GOAL	VS. GOAL	VS. ACTUAL	16-17 GOAL
TOTAL	21	25	58	29	29	33	62
NEW	11	10	38	12	26	28	40
RETAINED	10	15	20	17	3	5	22
LOST	23	6	0				

BOYS_8 & UNDE	BOYS_8 & UNDER				GIRLS_8 & UNDER			
	13-14	14-15	15-16		13-14	14-15	15-16	
TOTAL	18	19	46	TOTAL	3	6	12	
NEW	10	6	28	NEW	1	4	10	
RETAINED	8	13	18	RETAINED	2	2	2	
LOST	21	6	0	LOST	2	0	0	
RATIO BOYS								
TO GIRLS			79.3%				20.7%	

## NYH2078 TRI-TOWN MINOR HOCKEY

BOYS & GIRLS_8 & UNDER				2 AND 2 CHALLENGE			
	13-14	14-15	15-16	15-16 GOAL	VS. GOAL	VS. ACTUAL	16-17 GOAL
TOTAL	32	31	30	35	(5)	(1)	34
NEW	9	10	11	12	(1)	1	13
RETAINED	23	21	19	23	(4)	(2)	21
LOST	2	3	3				

BOYS_8 & UNDE	BOYS_8 & UNDER				GIRLS_8 & UNDER			
	13-14	14-15	15-16		13-14	14-15	15-16	
TOTAL	24	23	21	TOTAL	8	8	9	
NEW	4	8	8	NEW	5	2	3	
RETAINED	20	15	13	RETAINED	3	6	6	
LOST	1	2	1	LOST	1	1	2	
RATIO BOYS								
TO GIRLS			70.0%				30.0%	



BOYS & GIRLS_8 & UNDER				2 AND 2 CHALLENGE			
	13-14	14-15	15-16	15-16 GOAL	VS. GOAL	VS. ACTUAL	16-17 GOAL
TOTAL	105	170	159	174	(15)	(11)	163
NEW	62	103	72	105	(33)	(31)	74
RETAINED	43	67	87	69	18	20	89
LOST	33	38	66				

BOYS_8 & UNDI	BOYS_8 & UNDER				GIRLS_8 & UNDER			
	13-14	14-15	15-16		13-14	14-15	15-16	
TOTAL	94	142	136	TOTAL	11	28	23	
NEW	56	81	62	NEW	6	22	10	
RETAINED	38	61	74	RETAINED	5	6	13	
LOST	28	31	53	LOST	5	7	13	
RATIO BOYS TO GIRLS			85.5%				14.5%	

### NYH2043 TUPPER LAKE YOUTH HOCKEY

BOYS & GIRLS_8	& UNDER			2 AND 2 CHALLENGE			
	13-14	14-15	15-16	15-16 GOAL	VS. GOAL	VS. ACTUAL	16-17 GOAL
TOTAL	52	49	54	53	1	5	58
NEW	22	15	19	17	2	4	21
RETAINED	30	34	35	36	(1)	1	37
LOST	14	11	11				

BOYS_8 & UNDE	BOYS_8 & UNDER				GIRLS_8 & UNDER			
	13-14	14-15	15-16		13-14	14-15	15-16	
TOTAL	43	41	46	TOTAL	9	8	8	
NEW	16	13	14	NEW	6	2	5	
RETAINED	27	28	32	RETAINED	3	6	3	
LOST	10	8	8	LOST	4	3	3	
RATIO BOYS								
TO GIRLS			85.2%				14.8%	

## NYH1320 VALLEY YOUTH HOCKEY ASSOCIATION

BOYS & GIRLS_8	BOYS & GIRLS_8 & UNDER				2 AND 2 CHALLENGE				
	13-14	14-15	15-16	15-16 GOAL	VS. GOAL	VS. ACTUAL	16-17 GOAL		
TOTAL	121	130	137	134	3	7	141		
NEW	60	62	69	64	5	7	71		
RETAINED	61	68	68	70	(2)	0	70		
LOST	42	27	39						

BOYS_8 & UNDE	BOYS_8 & UNDER				GIRLS_8 & UNDER				
	13-14	14-15	15-16		13-14	14-15	15-16		
TOTAL	100	100	111	TOTAL	21	30	26		
NEW	47	43	55	NEW	13	19	14		
RETAINED	53	57	56	RETAINED	8	11	12		
LOST	26	18	25	LOST	16	9	14		
RATIO BOYS									
TO GIRLS			81.0%				19.0%		



NYH2244	WATERTOWN HOCKEY ASSOCIATION	
N I U Z Z 4 4	WATER TOWN HOCKET ASSOCIATION	

BOYS & GIRLS_8 & UNDER				2 AND 2 CHALLENGE			
	13-14	14-15	15-16	15-16 GOAL	VS. GOAL	VS. ACTUAL	16-17 GOAL
TOTAL	26	36	26	40	(14)	(10)	30
NEW	13	21	13	23	(10)	(8)	15
RETAINED	13	15	13	17	(4)	(2)	(15)
LOST	7	4	15				

BOYS_8 & UNDI	BOYS_8 & UNDER				GIRLS_8 & UNDER				
	13-14	14-15	15-16		13-14	14-15	15-16		
TOTAL	22	31	23	TOTAL	4	5	3		
NEW	12	17	12	NEW	1	4	1		
RETAINED	10	14	11	RETAINED	3	1	2		
LOST	5	2	13	LOST	2	2	2		
RATIO BOYS TO GIRLS			88.5%				11.5%		

#### NYH3127 WEBSTER YOUTH HOCKEY

BOYS & GIRLS_8	BOYS & GIRLS_8 & UNDER				2 AND 2 CHALLENGE				
	13-14	14-15	15-16	15-16 GOAL	VS. GOAL	VS. ACTUAL	16-17 GOAL		
TOTAL	125	79	129	83	46	50	133		
NEW	38	18	78	20	58	60	80		
RETAINED	87	61	51	63	(12)	(10)	53		
LOST	16	30	6						

BOYS_8 & UNDE	BOYS_8 & UNDER			GIRLS_8 & UNDER			
	13-14	14-15	15-16		13-14	14-15	15-16
TOTAL	111	71	109	TOTAL	14	8	20
NEW	32	15	61	NEW	6	3	17
RETAINED	79	56	48	RETAINED	8	5	3
LOST	12	26	3	LOST	4	4	3
RATIO BOYS TO GIRLS			84.5%				15.5%

## NYH4100 WESTCHESTER HOCKEY ORGANZATION (MOUNT VERNON HOCKEY CLUB)

BOYS & GIRLS_8 & UNDER				2 AND 2 CHALLENGE				
	13-14	14-15	15-16	15-16 GOAL	VS. GOAL	VS. ACTUAL	16-17 GOAL	
TOTAL	0	0	10	3	6	10	14	
NEW	0	0	7	2	5	7	9	
RETAINED	0	0	3	2	1	3	5	
LOST	0	0	0					

BOYS_8 & UNDE	BOYS_8 & UNDER			GIRLS_8 & UNDER				
	13-14	14-15	15-16		13-14	14-15	15-16	
TOTAL	0	0	8	TOTAL	0	0	2	
NEW	0	0	5	NEW	0	0	2	
RETAINED	0	0	3	RETAINED	0	0	0	
LOST	0	0	0	LOST	0	0	0	
RATIO BOYS								
TO GIRLS			80.0%				20.0%	



NYH4012 WES	STCHESTER VIPERS HO	OCKEY ASSOCIATION
-------------	---------------------	-------------------

BOYS & GIRLS_8 & UNDER				2 AND 2 CHALLENGE				
	13-14	14-15	15-16	15-16 GOAL	VS. GOAL	VS. ACTUAL	16-17 GOAL	
TOTAL	9	31	43	35	8	12	47	
NEW	9	27	25	29	(4)	(2)	27	
RETAINED	0	4	18	6	12	14	20	
LOST	16	0	0					

BOYS_8 & UNDI	BOYS_8 & UNDER				GIRLS_8 & UNDER				
	13-14	14-15	15-16		13-14	14-15	15-16		
TOTAL	9	31	41	TOTAL	0	0	2		
NEW	9	27	23	NEW	0	0	2		
RETAINED	0	4	18	RETAINED	0	0	0		
LOST	16	0	0	LOST	0	0	0		
RATIO BOYS TO GIRLS			95.3%				4.7%		

#### NYH4029 WEST POINT JR BLACK KNIGHTS YOUTH HOCKEY

BOYS & GIRLS_8 & UNDER				2 AND 2 CHALLENGE				
	13-14	14-15	15-16	15-16 GOAL	VS. GOAL	VS. ACTUAL	16-17 GOAL	
TOTAL	13	7	13	11	2	6	17	
NEW	6	3	9	5	4	6	11	
RETAINED	7	4	4	6	(2)	0	6	
LOST	2	3	2					

BOYS_8 & UNDER			GIRLS_8 & UNDER				
	13-14	14-15	15-16		13-14	14-15	15-16
TOTAL	9	4	12	TOTAL	4	3	1
NEW	5	2	8	NEW	1	1	1
RETAINED	4	2	4	RETAINED	3	2	0
LOST	2	2	1	LOST	0	1	1
RATIO BOYS							
TO GIRLS			92.3%				7.7%

## NYH3019 WEST SENECA YOUTH HOCKEY

BOYS & GIRLS_8 & UNDER				2 AND 2 CHALLENGE			
	13-14	14-15	15-16	15-16 GOAL	VS. GOAL	VS. ACTUAL	16-17 GOAL
TOTAL	167	143	127	147	(20)	(16)	131
NEW	68	53	71	55	16	18	73
RETAINED	99	90	56	92	(36)	(34)	58
LOST	25	23	30				

BOYS_8 & UNDER			GIRLS_8 & UNDER				
	13-14	14-15	15-16		13-14	14-15	15-16
TOTAL	159	136	119	TOTAL	8	7	8
NEW	65	50	66	NEW	3	3	5
RETAINED	94	86	53	RETAINED	5	4	3
LOST	21	22	29	LOST	4	1	1
RATIO BOYS TO GIRLS			93.7%				6.3%



NIVITAGA	WILL ATELE D DI ADEC HOCKEY
NYH3163	WHEATFIELD BLADES HOCKEY

BOYS & GIRLS_8 & UNDER				2 AND 2 CHALLENGE			
	13-14	14-15	15-16	15-16 GOAL	VS. GOAL	VS. ACTUAL	16-17 GOAL
TOTAL	30	7	32	11	21	25	36
NEW	10	3	26	5	21	23	28
RETAINED	20	4	6	6	0	2	8
LOST	63	17	0				

BOYS_8 & UNDI	BOYS_8 & UNDER			GIRLS_8 & UNDER			
	13-14	14-15	15-16		13-14	14-15	15-16
TOTAL	28	6	32	TOTAL	2	1	0
NEW	9	2	26	NEW	1	1	0
RETAINED	19	4	6	RETAINED	1	0	0
LOST	61	16	0	LOST	2	1	0
RATIO BOYS TO GIRLS			100.0%				0.0%

### NYH0087 WHEELCHAIR SPORTS FED – NY SLED RANGERS

BOYS & GIRLS_8 & UNDER			2 AND 2 CHALLENGE				
	13-14	14-15	15-16	15-16 GOAL	VS. GOAL	VS. ACTUAL	16-17 GOAL
TOTAL	5	9	9	13	(4)	0	13
NEW	1	3	5	5	0	2	7
RETAINED	4	6	4	8	(4)	(2)	6
LOST	1	0	2				

BOYS_8 & UNDER			GIRLS_8 & UNDER				
	13-14	14-15	15-16		13-14	14-15	15-16
TOTAL	5	8	8	TOTAL	0	1	1
NEW	1	3	4	NEW	0	0	1
RETAINED	4	5	4	RETAINED	0	1	0
LOST	0	0	2	LOST	1	0	0
RATIO BOYS							
TO GIRLS			88.9%				11.1%

## NYH4401 WHITE PLAINS PLAINSMEN

BOYS & GIRLS_8 & UNDER				2 AND 2 CHALLENGE			
	13-14	14-15	15-16	15-16 GOAL	VS. GOAL	VS. ACTUAL	16-17 GOAL
TOTAL	29	25	47	29	18	22	51
NEW	14	13	34	15	19	21	36
RETAINED	15	12	13	14	(1)	1	15
LOST	3	1	1				

BOYS_8 & UNDER			GIRLS_8 & UNDER				
	13-14	14-15	15-16		13-14	14-15	15-16
TOTAL	26	24	42	TOTAL	3	1	5
NEW	13	12	29	NEW	1	1	5
RETAINED	13	12	13	RETAINED	2	0	0
LOST	2	1	0	LOST	1	0	1
RATIO BOYS TO GIRLS			89.4%				10.6%



NYH1096	WHITESTOWN YOUTH HOCKEY ASSOCIATION

BOYS & GIRLS_8 & UNDER				2 AND 2 CHALLENGE			
	13-14	14-15	15-16	15-16 GOAL	VS. GOAL	VS. ACTUAL	16-17 GOAL
TOTAL	65	48	76	52	24	28	80
NEW	37	11	38	13	25	27	40
RETAINED	28	37	38	39	(1)	1	40
LOST	16	17	7				

BOYS_8 & UNDER				GIRLS_8 & UNDER				
	13-14	14-15	15-16		13-14	14-15	15-16	
TOTAL	60	40	70	TOTAL	5	8	6	
NEW	33	7	35	NEW	4	4	3	
RETAINED	27	33	35	RETAINED	1	4	3	
LOST	10	17	3	LOST	6	0	4	
RATIO BOYS								
TO GIRLS			92.1%				7.9%	

#### NYH0277 WINTER CLUB

BOYS & GIRLS_8 & UNDER				2 AND 2 CHALLENGE			
	13-14	14-15	15-16	15-16 GOAL	VS. GOAL	VS. ACTUAL	16-17 GOAL
TOTAL	62	59	67	63	4	8	71
NEW	59	21	24	23	1	3	26
RETAINED	3	38	43	40	3	5	45
LOST	0	5	4				

BOYS_8 & UNDER				GIRLS_8 & UNDE	RLS_8 & UNDER			
	13-14	14-15	15-16		13-14	14-15	15-16	
TOTAL	46	39	46	TOTAL	16	20	21	
NEW	43	12	14	NEW	16	9	10	
RETAINED	3	27	32	RETAINED	0	11	11	
LOST	0	5	1	LOST	0	0	3	
RATIO BOYS								
TO GIRLS			68.7%				31.3%	

## NYH0012 WORLD ICE ARENA

BOYS & GIRLS_8 & UNDER				2 AND 2 CHALLENGE			
	13-14	14-15	15-16	15-16 GOAL	VS. GOAL	VS. ACTUAL	16-17 GOAL
TOTAL	0	0	9	4	5	9	13
NEW	0	0	9	2	7	9	11
RETAINED	0	0	0	2	(2)	0	2
LOST	0	0	1				

BOYS_8 & UNDER				GIRLS_8 & UNDER				
	13-14	14-15	15-16		13-14	14-15	15-16	
TOTAL	0	0	9	TOTAL	0	0	0	
NEW	0	0	9	NEW	0	0	0	
RETAINED	0	0	0	RETAINED	0	0	0	
LOST	0	0	1	LOST	0	0	0	
RATIO BOYS								
TO GIRLS			100.0%				0.0%	