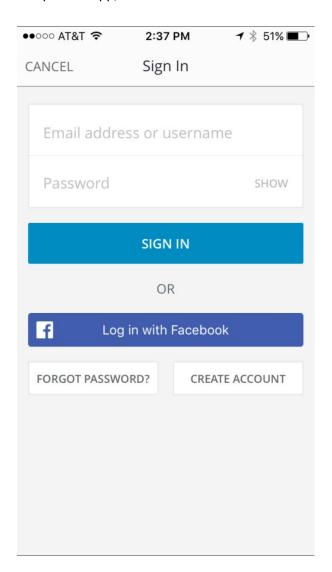
## Sending messages to your team using SportsEngine App version

1. Download the SportsEngine App in your mobile store

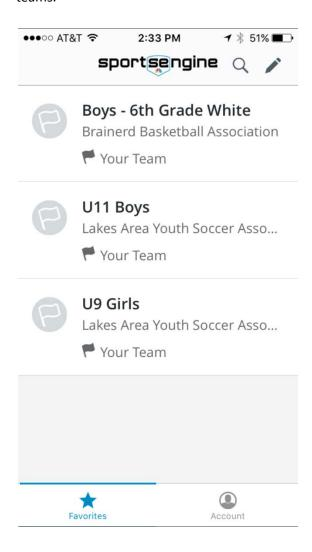


2. Open the app, and click on Account on the bottom to login.



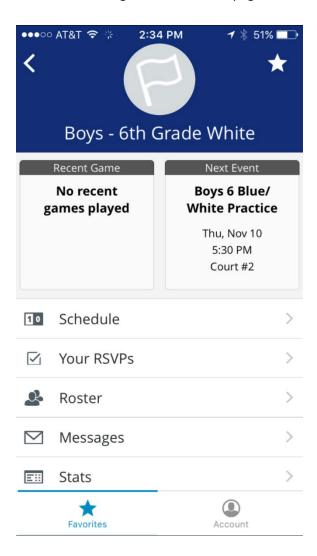
3. You may need to search for your team. Type Brainerd Basketball, and this should bring up a list of all of the possible Brainerd Basketball Association teams. Select yours, and make it a Favorite.

4. This is what the initial screen will look like after you have successfully logged in and have Favorite teams.

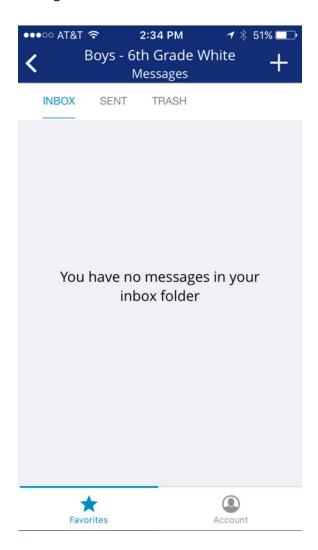


Select your team.

5. Click on Messages from the team page.



6. Here is the message screen. Tap on the Plus sign on the top right of the screen to start a new message.



7. You can select whom to send the message (All Players and Staff is the first option), and type away. Send is on the top right of the screen.



