2016-2017 8 & Under Membership Report



TABLE OF CONTENTS

| Background | Page 1 |
|--|---------------|
| National Analysis | Page 2 |
| Michigan Analysis | Pages 3-4 |
| 2 and 2 Challenge | Page 5 |
| Michigan's 2016-17 Association Performance | Pages 6-8 |
| Local Association Analysis | Pages 9-38 |
| Program Services Contact for Affiliate | |
| (719) 538-1119/ KevinE@ | usahockey.org |









This report focuses on the foundation of USA Hockey's player base – the 8 & under age category. It examines the entry-level age group at both the National and the Affiliate level for the past five seasons, as well as the past three seasons at the local association level. The objective is to help all levels of USA Hockey's structure understand their past performance and create achievable growth goals for the 2017-18 season.

TOTAL BOYS & GIRLS HOCKEY PARTICIPATION: AGES 8 & UNDER

| | 2012-13 | 2013-14 | 2014-15 | 2015-16 | 2016-17 |
|--------------|---------|---------|---------|---------|---------|
| Participants | 102,956 | 103,961 | 105,925 | 107,703 | 115,694 |
| % increase | -4.1% | 1.0% | 1.9% | 1.7% | 7.4% |

Recently, concentrated growth efforts in the 8 & under age category have produced positive results:

- 8 & under participation saw an increase for the fourth year in a row.
- During the 2016-17 season there were 115,694 players; the highest total in USA Hockey's 80 year history.

By increasing the number of players at the 8 & under age level, associations are positively impacting growth at the older age levels. The table below demonstrates that recent growth at the 8 & under age level is improving the larger 9 to 14 age groups, thus supplementing long-term growth.

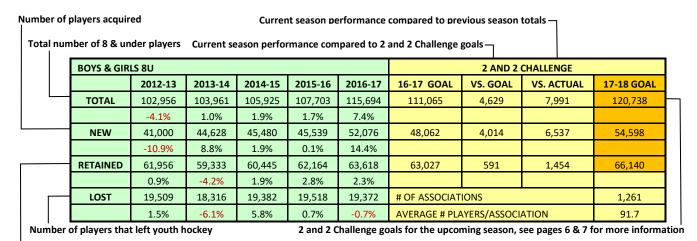
TOTAL BOYS & GIRLS HOCKEY PARTICIPATION: AGES 9 THROUGH 14

| | 2012-13 | 2013-14 | 2014-15 | 2015-16 | 2016-17 |
|---------------------|---------|---------|---------|---------|---------|
| Participants | 175,867 | 177,906 | 181,107 | 183,275 | 184,502 |
| % increase | 0.6% | 1.2% | 1.8% | 1.2% | 0.7% |

2 AND 2 CHALLENGE REPORTING

In an effort to work more closely with local associations, USA Hockey has instituted the 2 and 2 Challenge. The 2 and 2 Challenge, further explained on page 5, is a comprehensive program that utilizes existing national growth programs, resources, and tools to help youth hockey leaders grow participation with their local associations. To achieve these growth goals, the 2 and 2 Challenge asks participating associations to add two new players and retain two additional players than the previous season's total.

By combining established growth initiatives with USA Hockey's American Development Model, associations are poised to acquire players and retain those players through age-appropriate developmental principles.



Number of players retained from the previous season



2016-17 KEY TAKEAWAYS—NATIONAL

Total

- In 2016-17, the total number of players ages 8 & under increased by 7,991 (+7.4%) to 115,694.
- With this increase, the 2016-17 season represents the largest total at the 8 & under level in USA Hockey history.
- In addition, girls' participation surpassed the unprecedented 20,000-player mark for a new record total.

Acquisition

- New players increased from 45,539 to 52,076 in 2016-17, an addition of 6,537 (+14.4%).
- This marks the fourth consecutive season of growth in new players.
- USA Hockey saw a record level of growth with new girl participants from 9,341 last season to 10,731 (+14.9%).

Retained

- Retained players increased by 1,454 (+2.3%) to 63,618.
- This was a new record high for retained players.

NATIONAL BOYS AND GIRLS 8U

| | 2012-13 | 2013-14 | 2014-15 | 2015-16 | 2016-17 |
|----------|---------|---------|---------|---------|---------|
| TOTAL | 102,956 | 103,961 | 105,925 | 107,703 | 115,694 |
| % | -4.1% | 1.0% | 1.9% | 1.7% | 7.4% |
| NEW | 41,000 | 44,628 | 45,480 | 45,539 | 52,076 |
| % | -10.9% | 8.8% | 1.9% | 0.1% | 14.4% |
| RETAINED | 61,956 | 59,333 | 60,445 | 62,164 | 63,618 |
| % | 0.9% | -4.2% | 1.9% | 2.8% | 2.3% |
| LOST | 19,509 | 18,316 | 19,382 | 19,518 | 19,372 |
| % | 1.5% | -6.1% | 5.8% | 0.7% | -0.7% |

NATIONAL BOYS 8U

| | 2012-13 | 2013-14 | 2014-15 | 2015-16 | 2016-17 |
|----------|---------|---------|---------|---------|---------|
| TOTAL | 87,805 | 88,168 | 89,386 | 89,353 | 95,136 |
| % | -3.7% | 0.4% | 1.4% | -0.04% | 6.5% |
| NEW | 33,917 | 36,744 | 37,184 | 36,198 | 41,346 |
| % | -10.5% | 8.3% | 1.2% | -2.7% | 14.2% |
| RETAINED | 53,888 | 51,424 | 52,202 | 53,155 | 53,790 |
| % | 1.1% | -4.6% | 1.5% | 1.8% | 1.2% |
| LOST | 15,308 | 14,559 | 15,304 | 15,463 | 14,792 |
| % | 1.0% | -4.9% | 5.1% | 1.0% | -4.3% |

NATIONAL GIRLS 8U

| | 2012-13 | 2013-14 | 2014-15 | 2015-16 | 2016-17 |
|----------|---------|---------|---------|---------|---------|
| TOTAL | 15,152 | 15,794 | 16,539 | 18,350 | 20,558 |
| % | -6.4% | 4.2% | 4.7% | 10.9% | 12.0% |
| NEW | 7,085 | 7,887 | 8,299 | 9,341 | 10,731 |
| % | -12.7% | 11.3% | 5.2% | 12.6% | 14.9% |
| RETAINED | 8,067 | 7,907 | 8,240 | 9,009 | 9,827 |
| % | -0.1% | -2.0% | 4.2% | 9.3% | 9.1% |
| LOST | 4,201 | 3,759 | 4,082 | 4,055 | 4,581 |
| % | 2.9% | -10.5% | 8.6% | -0.7% | 13.0% |



2016-17 KEY TAKEAWAYS—MICHIGAN

Total

- The total number of players ages 8 & under in Michigan increased by 462 (+6.3%) to 7,751.
- In addition, girls' participation increased by 204 (+21.5%) for a new record high.

Acquisition

- New players increased by 445 (+14.8%) to 3,457.
- The number of new girl participants grew from 512 last season to 652 (+27.3%).

Retention

• Retained players increased by 17 (+0.4%) to 4,294.

MICHIGAN BOYS AND GIRLS 8U

| | 2012-13 | 2013-14 | 2014-15 | 2015-16 | 2016-17 |
|----------|---------|---------|---------|---------|---------|
| TOTAL | 7,880 | 7,316 | 7,277 | 7,289 | 7,751 |
| % | -6.7% | -7.2% | -0.5% | 0.2% | 6.3% |
| NEW | 2,837 | 2,887 | 2,942 | 3,012 | 3,457 |
| % | -10.4% | 1.8% | 1.9% | 2.4% | 14.8% |
| RETAINED | 5,043 | 4,429 | 4,335 | 4,277 | 4,294 |
| % | -4.5% | -12.2% | -2.1% | -1.3% | 0.4% |
| LOST | 1,425 | 1,553 | 1,463 | 1,513 | 1,464 |
| % | -16.0% | 9.0% | -5.8% | 3.4% | -3.2% |

MICHIGAN BOYS 8U

| | 2012-13 | 2013-14 | 2014-15 | 2015-16 | 2016-17 |
|----------|---------|---------|---------|---------|---------|
| TOTAL | 7,035 | 6,446 | 6,429 | 6,341 | 6,599 |
| % | -7.4% | -8.4% | -0.3% | -1.4% | 4.1% |
| NEW | 2,408 | 2,444 | 2,506 | 2,500 | 2,805 |
| % | -12.5% | 1.5% | 2.5% | -0.2% | 12.2% |
| RETAINED | 4,627 | 4,002 | 3,923 | 3,841 | 3,794 |
| % | -4.4% | -13.5% | -2.0% | -2.1% | -1.2% |
| LOST | 1,185 | 1,307 | 1,195 | 1,261 | 1,189 |
| % | -16.0% | 10.3% | -8.6% | 5.5% | -5.7% |

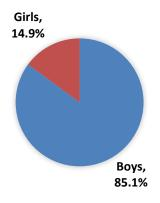
MICHIGAN GIRLS 8U

| | 2012-13 | 2013-14 | 2014-15 | 2015-16 | 2016-17 |
|----------|---------|---------|---------|---------|---------|
| TOTAL | 845 | 870 | 848 | 948 | 1,152 |
| % | -0.6% | 3.0% | -2.5% | 11.8% | 21.5% |
| NEW | 429 | 443 | 436 | 512 | 652 |
| % | 3.9% | 3.3% | -1.6% | 17.4% | 27.3% |
| RETAINED | 416 | 427 | 412 | 436 | 500 |
| % | -4.8% | 2.6% | -3.5% | 5.8% | 14.7% |
| LOST | 240 | 246 | 268 | 252 | 275 |
| % | -15.8% | 2.5% | 8.9% | -6.0% | 9.1% |

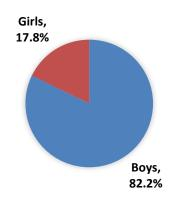


RATIO OF GIRLS TO BOYS—8 & UNDER

MICHIGAN RATIO OF 8 & UNDER GIRLS TO BOYS 2016-17



NATIONAL RATIO OF 8 & UNDER GIRLS TO BOYS 2016-17



RETENTION INCREASES WITH AGE

Youth hockey retention increases with both age and seasons played. While retention rates are consistently maintained from 10U, 12U and 14U age levels, the overall growth of hockey relies on acquiring more 8 & under players.

Michigan's retention results for 2016-17 by age segment in comparison to National average:

| MICHIGAN RETENTION | AGE SEGMENT | NATIONAL AVERAGE |
|-----------------------|-------------------------------------|------------------|
| 36.8% | 4 Year Olds returned as 5 Year Olds | 35.6% |
| 55.9% | 5 Year Olds returned as 6 Year Olds | 53.6% |
| 70.5% | 6 Year Olds returned as 7 Year Olds | 68.3% |
| 77.0% | 7 Year Olds returned as 8 Year Olds | 74.9% |
| 89.4% | 10 & Under | 87.0% |
| 94.8% | 12 & Under | 93.0% |
| 96.7% | 14 & Under | 95.6% |

2 AND 2 CHALLENGE GOALS FOR 2017-18 SEASON

MICHIGAN

TOTAL 7,657 7,751 8,107 NEW 3,196 3,457 3,635 RETAINED 4,461 4,294 4,472

Based on 89 associations that registered 5 players or more, the Michigan 2017-18 goals are:

TOTAL: 7,751 + 356 = **8,107** (+4.6%) NEW: 3,457 + 178 = **3,635** (+5.1%) RETAINED: 4,294 + 178 = **4,472** (+4.1%)

NATIONAL

| | 16-17 GOAL | 16-17 ACTUAL | 17-18 GOAL |
|----------|------------|--------------|------------|
| TOTAL | 111,065 | 115,694 | 120,738 |
| NEW | 48,062 | 52,076 | 54,598 |
| RETAINED | 63,027 | 63,618 | 66,140 |

Based on 1,261 associations that registered 5 players or more, the National 2017-18 goals are:

TOTAL: 115,694 + 5,044 = **120,738** (+4.4%)
NEW: 52,076 + 2,522 = **54,598** (+4.8%)
RETAINED: 63,618 + 2,522 = **66,140** (+4.0%)



2 AND 2 CHALLENGE

The 2 and 2 Challenge is a comprehensive growth program for local associations. The program guides youth hockey leadership through national programs and tools to reach their growth goals of acquiring two new players and retaining two additional players than the previous season's total.



To complete the 2 and 2 Challenge, associations utilize three programs that drive growth – **Retention**, **Acquisition** & **Conversion**.



RETENTION—*Welcome Back Week* (September 18th - 24th)

Reaching out with a personal invitation to return to youth hockey is crucial. For this program, associations coordinate phone calls inviting families back to youth hockey.



ACQUISITION—Try Hockey For Free Days (November 4th & March 3rd)

Try Hockey events provide associations the opportunity to attract new families to the rink. Last season, over 26,000 kids were introduced to youth hockey through this program.



CONVERSION—Transition Program (Followed by Try Hockey For Free Days)

Children that sample youth hockey do not always become new hockey players. A low-cost, low-commitment program to easily transition families from trying hockey to participating in youth hockey programs will significantly increase the likelihood of adding more players. Examples of how this can be achieved is offering a Learn-to-Play program or mixing prospective players into existing beginner programs.

By taking advantage of these national programs, participating associations will be nationally recognized as achieving the 2 and 2 Challenge and be rewarded for their efforts.

To learn more and to accept the 2 and 2 Challenge, visit www.2and2Challenge.com or call (719) 538-1124.

2 AND 2 CHALLENGE GOALS—ASSOCIATION

The 2 and 2 Challenge goals for every association are to add two new players and retain two additional players than the previous season's 8 & under player total.

Below is an example of an association that achieved their 2 and 2 Challenge goals from the 2016-17 past season and their new goals for 2017-18 season:

Previous three seasons results

2 and 2 Challenge results and goals

| BOYS & GIRLS 8 | & UNDER | | | 2 AND 2 CHALLENGE | | | |
|----------------|---------|---------|---------|-------------------|----------|------------|------------|
| | 2014-15 | 2015-16 | 2016-17 | 16-17 GOAL | VS. GOAL | VS. ACTUAL | 17-18 GOAL |
| TOTAL | 64 | 79 | 84 | 83 | 1 | 5 | 88 |
| NEW | 32 | 42 | 44 | 44 | 0 | 2 | 46 |
| RETAINED | 32 | 37 | 40 | 39 | 1 | 3 | 42 |
| LOST | 25 | 15 | 14 | | | | |

If the 2 and 2 Challenge goals are achieved again in 2017-18, this program will enjoy a 4.8% increase.

TOTAL: 46 new + 42 retained = 88 total players

NEW: 44 + 2 = 46 new players

RETAINED: 40 + 2 = 42 retained players



ASSOCIATIONS ACCOMPLISHING THEIR 2 AND 2 CHALLENGE GOALS

While many associations experienced growth, only the associations highlighted below successfully met their 2 and 2 Challenge goals by adding two new players and retaining two additional players than the previous season's total.

MICHIGAN'S 2016-17 ASSOCIATION PERFORMANCE

| 1. Fox Motors Hockey Club 2. Port Huron Minor Hockey Association 3. Belle Tire 4. Junior Lumberjacks 4. Junior Lumberjacks 5. Amateur Hockey Association Mt Pleasant 6. Compuware Youth League 7. USA Hockey Club of Michigan 8. Gladwin Area Hockey Association 8. Gladwin Area Hockey Association 9. HB Hockey Club Achieved 9. HB Hockey Club Achieved 9. HB Hockey Association 10. Livonia Hockey Association 11. Trenton Hockey Association 12. Downriver Hockey Association 12. Downriver Hockey Association 13. Livingston County Hockey Association 14. Dearborn Hockey Association 14. Dearborn Hockey Association 15. Novi Ice Arena Adult Hockey League 16. Suburban Ice Macomb 17. Orchard Lake United 18. Eastern Michigan Hockey Association 19. Cadillac Area Hockey Association 19. Company Hockey Association 19. Achieved 114 22. Royal Oak Hockey Association 24. Kensington Valley Hockey Association 25. Greater Flint Hockey Association 26. Grosse Ile Hockey Association 27. Grand Rapids Blades 28. Holland Hockey Association 29. Kalkaska 29. Kalkaska 20. Munising Hockey Association 29. Kalkaska 29. Kalkaska 29. Kalkaska 20. KohA 30. Munising Hockey Association 30. Munising Hockey Association 30. Munising Hockey Association 30. Munising Hockey Association 31. Grand Tarevrse Hockey Association 32. KohA 33. Grand Tarevrse Hockey Association 34. Grand Valley Manteur Hockey Association 34. Grand Valley Manteur Hockey Association 35. Monroe Hockey Association 36. Hollowed 37. Monroe Hockey Association 38. Grand Tarevrse Hockey Association 39. Monroe Hockey Association 40. Hollowed 41. Hollowed 42. Hollowed 43. Kohleved 45. Hollowed 46. Hollowed 46. Hollowed 47. Hollowed 48. Hollowed 49. Hollowed 49. Hollowed 49. Hollowed 40. Hollowed | | <u>Association</u> | 2 and 2 Challenge Goals | Net Growth |
|--|-----|---|-------------------------|------------|
| 3. Belle Tire +73 4. Junior Lumberjacks +44 5. Amateur Hockey Association Mt Pleasant +42 6. Compuware Youth League +33 7. USA Hockey Club of Michigan +33 8. Gladwin Area Hockey Association Achieved +32 9. HB Hockey Club Achieved +32 10. Livonia Hockey Association +32 11. Trenton Hockey Association +29 12. Downriver Hockey Association +27 13. Livingston County Hockey Association Achieved +26 14. Dearborn Hockey Association Achieved +25 15. Novi Ice Arena Adult Hockey League Achieved +23 16. Suburban Ice Macomb +22 17. Orchard Lake United +19 +19 18. Eastern Michigan Hockey Association +15 19. Cadillac Area Hockey Association Achieved +14 20. Huron County Hockey Association Achieved +14 21. Marquette Junior Hockey Corp +14 22. Royal Oak Hockey Association +12 24. Kensington Valley Hockey Association +12 25. Greater Flint Hockey Association | 1. | Fox Motors Hockey Club | Achieved | +149 |
| 4. Junior Lumberjacks 5. Amateur Hockey Association Mt Pleasant 6. Compuware Youth League 7. USA Hockey Club of Michigan 8. Gladwin Area Hockey Association 8. Gladwin Area Hockey Association 9. HB Hockey Club of Michigan 10. Livonia Hockey Association 11. Trenton Hockey Association 12. Downriver Hockey Association 12. Downriver Hockey Association 13. Livingston County Hockey Association 14. Dearborn Hockey Association 15. Novi Ice Arena Adult Hockey League 16. Suburban Ice Macomb 17. Orchard Lake United 18. Eastern Michigan Hockey Association 18. Eastern Michigan Hockey Association 19. Cadillac Area Hockey Association 19. Cadillac Area Hockey Association 10. Huron County Hockey Association 10. Horette Junior Hockey Corp 11. Achieved 11. Marquette Junior Hockey Corp 12. Royal Oak Hockey Association 14. Can Achieved 14. Can Achieved 14. Can Achieved 14. Can Achieved Association 15. Greater Filint Hockey Association 16. Grosse lle Hockey Association 17. Grand Rapids Blades 18. Holland Hockey Association 19. Grand Rapids Blades 19. Kalkaska 19. Kalkaska 10. Munising Hockey Association 10. Munising Hockey Association 10. KoHA 11. Huron Hockey & Skating Association 12. KOHA 13. Grand Valley Amateur Hockey Association 14. Can Achieved 15. Achieved 16. Grand Valley Amateur Hockey Association 17. Grand Rapids Blades 18. Holland Traverse Hockey Association 19. Achieved 16. Grand Rapids Blades 17. Grand Rapids Blades 18. Holland Traverse Hockey Association 19. Achieved 19. Ac | 2. | Port Huron Minor Hockey Association | Achieved | +106 |
| 5. Amateur Hockey Association Mt Pleasant 6. Compuware Youth League 7. USA Hockey Club of Michigan 8. Gladwin Area Hockey Association 8. Gladwin Area Hockey Association 9. HB Hockey Club 10. Livonia Hockey Association 11. Trenton Hockey Association 12. Downriver Hockey Association 12. Downriver Hockey Association 13. Livingston County Hockey Association 14. Dearborn Hockey Association 14. Dearborn Hockey Association 15. Novi Ice Arena Adult Hockey League 16. Suburban Ice Macomb 17. Orchard Lake United 18. Eastern Michigan Hockey Association 19. Cadillac Area Hockey Association 19. Cadillac Area Hockey Association 20. Huron County Hockey Association 21. Marquette Junior Hockey Corp 22. Royal Oak Hockey Association 23. Dickinson Amateur Hockey Association 24. Kensington Valley Hockey Association 25. Greater Flint Hockey Association 26. Grosse Ile Hockey Association 27. Grand Rapids Blades 28. Holland Hockey Association 39. Kalkaska 30. Munising Hockey Association 30. Kohla 31. Huron Hockey & Skating Association 31. Huron Hockey Association 32. KOHA 33. Grand Traverse Hockey Association 34. Grand Valley Amateur Hockey Association 35. Grand Traverse Hockey Association 36. Grond Traverse Hockey Association 37. Grand Rapids Blades 38. Grand Traverse Hockey Association 39. KOHA 30. Grand Valley Amateur Hockey Association 30. Grand Traverse Hockey Association 30. Grand Traverse Hockey Association 30. Grand Valley Amateur Hockey Association 31. Huron Hockey & Skating Association 32. KOHA 33. Grand Traverse Hockey Association 45. | 3. | Belle Tire | | +73 |
| 6. Compuware Youth League +33 7. USA Hockey Club of Michigan +33 8. Gladwin Area Hockey Association Achieved +32 9. HB Hockey Club Achieved +32 10. Livonia Hockey Association +22 11. Trenton Hockey Association +29 12. Downriver Hockey Association +27 13. Livingston County Hockey Association Achieved +26 14. Dearborn Hockey Association Achieved +25 15. Novi Ice Arena Adult Hockey League Achieved +23 16. Suburban Ice Macomb +22 17. Orchard Lake United +19 18. Eastern Michigan Hockey Association Achieved +14 20. Huron County Hockey Association Achieved +14 21. Marquette Junior Hockey Corp +14 22. Royal Oak Hockey Association Achieved +14 23. Dickinson Amateur Hockey Association Achieved +14 24. Kensington Valley Hockey Association +10 25. Greater Flint Hockey Association +10 26. Grosse Ile Hockey Association +10 27. Grand Rapids Blades +8 28. Holland Hockey Association +8 29. Kalkaska Achieved +7 30. Munising Hockey Association Achieved +7 31. Huron Hockey & Skating Association Achieved +7 32. Munising Hockey Association Achieved +6 33. Grand Traverse Hockey Association +6 34. Grand Valley Amateur Hockey Association +5 34. Grand Valley Amateur Hockey Association +5 34. Grand Valley Amateur Hockey Association +5 35. Grand Traverse Hockey Association +6 36. KOHA +6 37. Grand Valley Amateur Hockey Association +5 38. Grand Traverse Hockey Association +5 39. Grand Valley Amateur Hockey Association +5 30. Grand Valley Amateur Hockey Association +5 30. Grand Traverse Hockey Association +5 30. Grand Valley Amateur Hockey Association +5 30. Grand Valley Amateur Hockey Association +5 | 4. | Junior Lumberjacks | | +44 |
| 7. USA Hockey Club of Michigan+338. Gladwin Area Hockey AssociationAchieved+329. HB Hockey ClubAchieved+3210. Livonia Hockey Association+3211. Trenton Hockey Association+2912. Downriver Hockey Association+2713. Livingston County Hockey AssociationAchieved+2614. Dearborn Hockey AssociationAchieved+2515. Novi Ice Arena Adult Hockey LeagueAchieved+2316. Suburban Ice Macomb+2217. Orchard Lake United+1918. Eastern Michigan Hockey Association+1519. Cadillac Area Hockey AssociationAchieved+1420. Huron County Hockey AssociationAchieved+1421. Marquette Junior Hockey Corp+1422. Royal Oak Hockey AssociationAchieved+1423. Dickinson Amateur Hockey Association+1224. Kensington Valley Hockey Association+1225. Greater Flint Hockey Association+1226. Grosse Ile Hockey Association+1227. Grand Rapids Blades+828. Holland Hockey Association+829. KalkaskaAchieved+730. Munising Hockey Association+829. KalkaskaAchieved+731. Huron Hockey & Skating AssociationAchieved+632. KOHA+633. Grand Traverse Hockey Association+5 | 5. | Amateur Hockey Association Mt Pleasant | | +42 |
| 8. Gladwin Area Hockey Association Achieved +32 9. HB Hockey Club Achieved +32 10. Livonia Hockey Association +32 11. Trenton Hockey Association +29 12. Downriver Hockey Association +27 13. Livingston County Hockey Association Achieved +26 14. Dearborn Hockey Association Achieved +25 15. Novi Ice Arena Adult Hockey League Achieved +23 16. Suburban Ice Macomb +22 17. Orchard Lake United +19 18. Eastern Michigan Hockey Association Achieved +14 20. Huron County Hockey Association Achieved +14 21. Marquette Junior Hockey Association Achieved +14 22. Royal Oak Hockey Association Achieved +14 23. Dickinson Amateur Hockey Association Achieved +14 24. Kensington Valley Hockey Association Achieved +12 25. Greater Flint Hockey Association +12 26. Grosse Ile Hockey Association +12 27. Grand Rapids Blades +8 28. Holland Hockey Association +8 29. Kalkaska Achieved +7 30. Munising Hockey Association Achieved +6 32. KOHA +6 33. Grand Traverse Hockey Association +6 34. Grand Valley Amateur Hockey Association +6 35. Grand Traverse Hockey Association +6 36. Grand Valley Amateur Hockey Association +7 31. Huron Hockey Association +8 33. Grand Traverse Hockey Association +6 34. Grand Valley Amateur Hockey Association +5 34. Grand Valley Amateur Hockey Association +5 | 6. | Compuware Youth League | | +33 |
| 9. HB Hockey Club | 7. | USA Hockey Club of Michigan | | +33 |
| 10. Livonia Hockey Association +32 11. Trenton Hockey Association +29 12. Downriver Hockey Association +27 13. Livingston County Hockey Association Achieved +26 14. Dearborn Hockey Association Achieved +25 15. Novi Ice Arena Adult Hockey League Achieved +23 16. Suburban Ice Macomb +22 17. Orchard Lake United +119 18. Eastern Michigan Hockey Association Achieved +14 20. Huron County Hockey Association Achieved +14 21. Marquette Junior Hockey Association Achieved +14 22. Royal Oak Hockey Association Achieved +14 23. Dickinson Amateur Hockey Association Achieved +14 24. Kensington Valley Hockey Association +12 24. Kensington Valley Hockey Association +12 25. Greater Flint Hockey Association +12 26. Grosse Ile Hockey Association +10 26. Grosse Ile Hockey Association +9 27. Grand Rapids Blades +8 28. Holland Hockey Association +8 29. Kalkaska Achieved +7 30. Munising Hockey Association Achieved +6 32. KOHA +6 33. Grand Traverse Hockey Association +5 34. Grand Valley Amateur Hockey Association +5 35. Grand Valley Amateur Hockey Association +6 35. Grand Traverse Hockey Association +7 31. Huron Hockey Association +6 33. Grand Traverse Hockey Association +5 34. Grand Valley Amateur Hockey Association +5 | 8. | Gladwin Area Hockey Association | Achieved | +32 |
| 11. Trenton Hockey Association +29 12. Downriver Hockey Association +27 13. Livingston County Hockey Association Achieved +26 14. Dearborn Hockey Association Achieved +25 15. Novi Ice Arena Adult Hockey League Achieved +23 16. Suburban Ice Macomb +22 17. Orchard Lake United +19 18. Eastern Michigan Hockey Association Achieved +14 20. Huron County Hockey Association Achieved +14 20. Huron County Hockey Association Achieved +14 21. Marquette Junior Hockey Corp +14 22. Royal Oak Hockey Association Achieved +14 23. Dickinson Amateur Hockey Association Achieved +14 24. Kensington Valley Hockey Association +12 25. Greater Flint Hockey Association +12 26. Grosse Ile Hockey Association +10 26. Grosse Ile Hockey Association +9 27. Grand Rapids Blades +8 28. Holland Hockey Association +8 29. Kalkaska Achieved +7 30. Munising Hockey Association +8 29. Kalkaska Achieved +7 31. Huron Hockey & Skating Association Achieved +6 32. KOHA +6 33. Grand Traverse Hockey Association +5 34. Grand Valley Amateur Hockey Association +5 | 9. | HB Hockey Club | Achieved | +32 |
| 12. Downriver Hockey Association +27 13. Livingston County Hockey Association Achieved +26 14. Dearborn Hockey Association Achieved +25 15. Novi Ice Arena Adult Hockey League Achieved +23 16. Suburban Ice Macomb +22 17. Orchard Lake United +19 18. Eastern Michigan Hockey Association Achieved +14 20. Cadillac Area Hockey Association Achieved +14 20. Huron County Hockey Association Achieved +14 21. Marquette Junior Hockey Corp +14 22. Royal Oak Hockey Association Achieved +14 23. Dickinson Amateur Hockey Association Achieved +14 24. Kensington Valley Hockey Association +12 25. Greater Flint Hockey Association +12 26. Grosse Ile Hockey Association +10 26. Grosse Ile Hockey Association +10 27. Grand Rapids Blades +8 28. Holland Hockey Association +8 29. Kalkaska Achieved +7 30. Munising Hockey Association +7 31. Huron Hockey & Skating Association Achieved +6 32. KOHA +6 33. Grand Traverse Hockey Association +5 34. Grand Valley Amateur Hockey Association +5 | 10. | Livonia Hockey Association | | +32 |
| 13. Livingston County Hockey Association Achieved +26 14. Dearborn Hockey Association Achieved +25 15. Novi Ice Arena Adult Hockey League Achieved +23 16. Suburban Ice Macomb +22 17. Orchard Lake United +19 18. Eastern Michigan Hockey Association +15 19. Cadillac Area Hockey Association Achieved +14 20. Huron County Hockey Association Achieved +14 21. Marquette Junior Hockey Corp +14 22. Royal Oak Hockey Association Achieved +14 23. Dickinson Amateur Hockey Association Achieved +14 24. Kensington Valley Hockey Association +12 24. Kensington Valley Hockey Association +12 25. Greater Flint Hockey Association +12 26. Grosse Ile Hockey Association +10 26. Grosse Ile Hockey Association +9 27. Grand Rapids Blades +8 28. Holland Hockey Association +8 29. Kalkaska Achieved +7 30. Munising Hockey Association +7 31. Huron Hockey & Skating Association Achieved +6 32. KOHA +6 33. Grand Traverse Hockey Association +5 34. Grand Valley Amateur Hockey Association +5 | 11. | Trenton Hockey Association | | +29 |
| 14. Dearborn Hockey Association Achieved +25 15. Novi Ice Arena Adult Hockey League Achieved +23 16. Suburban Ice Macomb +22 17. Orchard Lake United +19 18. Eastern Michigan Hockey Association +15 19. Cadillac Area Hockey Association Achieved +14 20. Huron County Hockey Association Achieved +14 21. Marquette Junior Hockey Corp +14 22. Royal Oak Hockey Association Achieved +14 23. Dickinson Amateur Hockey Association Achieved +12 24. Kensington Valley Hockey Association +12 25. Greater Flint Hockey Association +12 26. Grosse Ile Hockey Association +10 27. Grand Rapids Blades +8 28. Holland Hockey Association +8 29. Kalkaska Achieved +7 30. Munising Hockey Association +7 31. Huron Hockey & Skating Association Achieved +6 32. KOHA +6 33. Grand Traverse Hockey Association +5 34. Grand Valley Amateur Hockey Association +5 | 12. | Downriver Hockey Association | | +27 |
| 15. Novi Ice Arena Adult Hockey League 4.23 16. Suburban Ice Macomb +22 17. Orchard Lake United +19 18. Eastern Michigan Hockey Association +15 19. Cadillac Area Hockey Association Achieved +14 20. Huron County Hockey Association Achieved +14 21. Marquette Junior Hockey Corp +14 22. Royal Oak Hockey Association Achieved +14 23. Dickinson Amateur Hockey Association Achieved +12 24. Kensington Valley Hockey Association +12 25. Greater Flint Hockey Association +12 26. Grosse Ile Hockey Association +10 27. Grand Rapids Blades +8 28. Holland Hockey Association +8 29. Kalkaska Achieved +7 30. Munising Hockey Association +7 31. Huron Hockey Association Achieved +6 32. KOHA +6 33. Grand Traverse Hockey Association +5 34. Grand Valley Amateur Hockey Association +5 34. Grand Valley Amateur Hockey Association +5 | 13. | Livingston County Hockey Association | Achieved | +26 |
| 16. Suburban Ice Macomb +22 17. Orchard Lake United +19 18. Eastern Michigan Hockey Association +15 19. Cadillac Area Hockey Association Achieved +14 20. Huron County Hockey Association Achieved +14 21. Marquette Junior Hockey Corp +14 22. Royal Oak Hockey Association Achieved +14 23. Dickinson Amateur Hockey Association Achieved +14 24. Kensington Valley Hockey Association +12 25. Greater Flint Hockey Association +12 26. Grosse Ile Hockey Association +10 27. Grand Rapids Blades +8 28. Holland Hockey Association +8 29. Kalkaska Achieved +7 30. Munising Hockey Association +7 31. Huron Hockey Association Achieved +6 32. KOHA +6 33. Grand Traverse Hockey Association +5 34. Grand Valley Amateur Hockey Association +5 | 14. | Dearborn Hockey Association | Achieved | +25 |
| 17. Orchard Lake United +19 18. Eastern Michigan Hockey Association +15 19. Cadillac Area Hockey Association Achieved +14 20. Huron County Hockey Association Achieved +14 21. Marquette Junior Hockey Corp +14 22. Royal Oak Hockey Association Achieved +14 23. Dickinson Amateur Hockey Association +12 24. Kensington Valley Hockey Association +12 25. Greater Flint Hockey Association +10 26. Grosse Ile Hockey Association +10 27. Grand Rapids Blades +8 28. Holland Hockey Association +8 29. Kalkaska Achieved +7 30. Munising Hockey Association +7 31. Huron Hockey & Skating Association Achieved +6 32. KOHA +6 33. Grand Traverse Hockey Association +5 34. Grand Valley Amateur Hockey Association +5 | 15. | Novi Ice Arena Adult Hockey League | Achieved | +23 |
| 18. Eastern Michigan Hockey Association +15 19. Cadillac Area Hockey Association Achieved +14 20. Huron County Hockey Association Achieved +14 21. Marquette Junior Hockey Corp +14 22. Royal Oak Hockey Association Achieved +14 23. Dickinson Amateur Hockey Association +12 24. Kensington Valley Hockey Association +12 25. Greater Flint Hockey Association +10 26. Grosse Ile Hockey Association +10 27. Grand Rapids Blades +8 28. Holland Hockey Association +8 29. Kalkaska Achieved +7 30. Munising Hockey Association +7 31. Huron Hockey & Skating Association Achieved +6 32. KOHA +6 33. Grand Traverse Hockey Association +5 34. Grand Valley Amateur Hockey Association +5 | 16. | Suburban Ice Macomb | | +22 |
| 19. Cadillac Area Hockey Association Achieved +14 20. Huron County Hockey Association Achieved +14 21. Marquette Junior Hockey Corp +14 22. Royal Oak Hockey Association Achieved +14 23. Dickinson Amateur Hockey Association +12 24. Kensington Valley Hockey Association +12 25. Greater Flint Hockey Association +10 26. Grosse Ile Hockey Association +10 27. Grand Rapids Blades +8 28. Holland Hockey Association +8 29. Kalkaska Achieved +7 30. Munising Hockey Association +7 31. Huron Hockey & Skating Association Achieved +6 32. KOHA +6 33. Grand Traverse Hockey Association +5 34. Grand Valley Amateur Hockey Association +5 | 17. | Orchard Lake United | | +19 |
| 20. Huron County Hockey Association Achieved +14 21. Marquette Junior Hockey Corp +14 22. Royal Oak Hockey Association Achieved +14 23. Dickinson Amateur Hockey Association +12 24. Kensington Valley Hockey Association +12 25. Greater Flint Hockey Association +10 26. Grosse Ile Hockey Association +9 27. Grand Rapids Blades +8 28. Holland Hockey Association +8 29. Kalkaska Achieved +7 30. Munising Hockey Association +7 31. Huron Hockey & Skating Association Achieved +6 32. KOHA +6 33. Grand Traverse Hockey Association +5 34. Grand Valley Amateur Hockey Association +5 | 18. | Eastern Michigan Hockey Association | | +15 |
| 21. Marquette Junior Hockey Corp +14 22. Royal Oak Hockey Association Achieved +14 23. Dickinson Amateur Hockey Association +12 24. Kensington Valley Hockey Association +12 25. Greater Flint Hockey Association +10 26. Grosse Ile Hockey Association +9 27. Grand Rapids Blades +8 28. Holland Hockey Association +8 29. Kalkaska Achieved +7 30. Munising Hockey Association +7 31. Huron Hockey & Skating Association Achieved +6 32. KOHA +6 33. Grand Traverse Hockey Association +5 34. Grand Valley Amateur Hockey Association +5 | 19. | Cadillac Area Hockey Association | Achieved | +14 |
| 22. Royal Oak Hockey Association Achieved +14 23. Dickinson Amateur Hockey Association +12 24. Kensington Valley Hockey Association +12 25. Greater Flint Hockey Association +10 26. Grosse lle Hockey Association +9 27. Grand Rapids Blades +8 28. Holland Hockey Association +8 29. Kalkaska Achieved +7 30. Munising Hockey Association +7 31. Huron Hockey & Skating Association Achieved +6 32. KOHA +6 33. Grand Traverse Hockey Association +5 34. Grand Valley Amateur Hockey Association +5 | 20. | Huron County Hockey Association | Achieved | +14 |
| 23. Dickinson Amateur Hockey Association +12 24. Kensington Valley Hockey Association +12 25. Greater Flint Hockey Association +10 26. Grosse Ile Hockey Association +9 27. Grand Rapids Blades +8 28. Holland Hockey Association +8 29. Kalkaska Achieved +7 30. Munising Hockey Association +7 31. Huron Hockey & Skating Association Achieved +6 32. KOHA +6 33. Grand Traverse Hockey Association +5 34. Grand Valley Amateur Hockey Association +5 | 21. | Marquette Junior Hockey Corp | | +14 |
| 24. Kensington Valley Hockey Association +12 25. Greater Flint Hockey Association +10 26. Grosse Ile Hockey Association +9 27. Grand Rapids Blades +8 28. Holland Hockey Association +8 29. Kalkaska Achieved +7 30. Munising Hockey Association +7 31. Huron Hockey & Skating Association Achieved +6 32. KOHA +6 33. Grand Traverse Hockey Association +5 34. Grand Valley Amateur Hockey Association +5 | 22. | Royal Oak Hockey Association | Achieved | +14 |
| 25. Greater Flint Hockey Association +10 26. Grosse Ile Hockey Association +9 27. Grand Rapids Blades +8 28. Holland Hockey Association +8 29. Kalkaska Achieved +7 30. Munising Hockey Association +7 31. Huron Hockey & Skating Association Achieved +6 32. KOHA +6 33. Grand Traverse Hockey Association +5 34. Grand Valley Amateur Hockey Association +5 | 23. | Dickinson Amateur Hockey Association | | +12 |
| 26. Grosse Ile Hockey Association +9 27. Grand Rapids Blades +8 28. Holland Hockey Association +8 29. Kalkaska Achieved +7 30. Munising Hockey Association +7 31. Huron Hockey & Skating Association Achieved +6 32. KOHA +6 33. Grand Traverse Hockey Association +5 34. Grand Valley Amateur Hockey Association +5 | 24. | Kensington Valley Hockey Association | | +12 |
| 27. Grand Rapids Blades +8 28. Holland Hockey Association +8 29. Kalkaska Achieved +7 30. Munising Hockey Association +7 31. Huron Hockey & Skating Association Achieved +6 32. KOHA +6 33. Grand Traverse Hockey Association +5 34. Grand Valley Amateur Hockey Association +5 | 25. | Greater Flint Hockey Association | | +10 |
| 28. Holland Hockey Association +8 29. Kalkaska Achieved +7 30. Munising Hockey Association +7 31. Huron Hockey & Skating Association Achieved +6 32. KOHA +6 33. Grand Traverse Hockey Association +5 34. Grand Valley Amateur Hockey Association +5 | 26. | Grosse Ile Hockey Association | | +9 |
| 29. Kalkaska Achieved +7 30. Munising Hockey Association +7 31. Huron Hockey & Skating Association Achieved +6 32. KOHA +6 33. Grand Traverse Hockey Association +5 34. Grand Valley Amateur Hockey Association +5 | 27. | Grand Rapids Blades | | +8 |
| 30. Munising Hockey Association +7 31. Huron Hockey & Skating Association Achieved +6 32. KOHA +6 33. Grand Traverse Hockey Association +5 34. Grand Valley Amateur Hockey Association +5 | 28. | Holland Hockey Association | | +8 |
| 31. Huron Hockey & Skating Association Achieved +6 32. KOHA 33. Grand Traverse Hockey Association +5 34. Grand Valley Amateur Hockey Association +5 | 29. | Kalkaska | Achieved | +7 |
| 32. KOHA +6 33. Grand Traverse Hockey Association +5 34. Grand Valley Amateur Hockey Association +5 | 30. | Munising Hockey Association | | +7 |
| 33. Grand Traverse Hockey Association +5 34. Grand Valley Amateur Hockey Association +5 | 31. | Huron Hockey & Skating Association | Achieved | +6 |
| 34. Grand Valley Amateur Hockey Association +5 | 32. | КОНА | | +6 |
| | 33. | Grand Traverse Hockey Association | | +5 |
| 35. Monroe Hockey Association Achieved +5 | 34. | Grand Valley Amateur Hockey Association | | +5 |
| | 35. | Monroe Hockey Association | Achieved | +5 |



| 36. | Sanilac County Hockey Association | +5 |
|-----|---|-----|
| 37. | St Ignace Hockey Association | +5 |
| 38. | Iron Amateur Hockey Association | +3 |
| 39. | Metro Jets | +3 |
| 40. | Mt Clemens Hockey Association | +3 |
| 41. | Otsego County Hockey Association | +3 |
| 42. | Petoskey Area Hockey Association | +3 |
| 43. | Rockford Hockey Association | +3 |
| 44. | Berrien Area Hockey Association | +2 |
| 45. | Escanaba Area Junior Hockey | +2 |
| 46. | Jackson Area Hockey Association | +2 |
| 47. | Manistique Hockey Assn | +2 |
| 48. | Midland Amateur Hockey League | +2 |
| 49. | Tahquamenon Area Hockey | +1 |
| 50. | Cheboygan Hockey Association | 0 |
| 51. | Grand Rapids Amateur Hockey | 0 |
| 52. | Adrian Youth Hockey Association | -1 |
| 53. | Birmingham Hockey Association D4 | -1 |
| 54. | Calumet Hockey Association | -1 |
| 55. | Hockey Association at West Kent H.A.W.K | -2 |
| 56. | Iron Range Hockey Association | -3 |
| 57. | Little Caesar's Farmington Hills Hockey Association | -3 |
| 58. | Michigan Special Hockey | -3 |
| 59. | Polar Bear Youth Hockey | -4 |
| 60. | Suburban Hockey Group – Rochester | -4 |
| 61. | Wyandotte Warriors Hockey Association | -4 |
| 62. | Ann Arbor Amateur hockey Association | -6 |
| 63. | Novi Youth Hockey Association | -6 |
| 64. | West Shore Amateur Hockey Association | -7 |
| 65. | Copper Country Junior Hockey Association | -8 |
| 66. | Keweenaw Bay Hockey Association | -8 |
| 67. | Lansing Hockey Club | -8 |
| 68. | Michigan Ice Hawks Hockey Club | -8 |
| 69. | Ontonagon Amateur Hockey Association | -8 |
| 70. | Detroit Ice Dreams | -10 |
| 71. | Troy Hockey Association | -10 |
| 72. | Oakland Junior Grizzlies | -11 |
| 73. | Redford Township Hockey | -11 |
| 74. | St Clair Shores Youth | -12 |
| 75. | Alpena Hockey Association | -13 |
| 76. | Canton Victory Honda Hockey Club | -14 |
| 77. | Grosse Pointe Hockey Association | -14 |

| | HOCKEY |
|---|--------|
| 78. Westland Hockey Association | -16 |
| 79. Allen Park Hockey Association | -18 |
| 80. Bay County Hockey Association | -18 |
| 81. Lapeer County Hockey Association | -18 |
| 82. SOO Michigan Hockey Association | -18 |
| 83. Garden City Hockey Association | -19 |
| 84. Plymouth-Canton Hockey Association | -23 |
| 85. Greater Saginaw Amateur Hockey Assn | -28 |
| 86. Clark Park Detroit Hockey Association | -31 |
| 87. Greater Battle Creek Ice Hockey | -36 |
| 88. Chelsea | -41 |
| 89. Lakeland Hockey | -50 |



MIH6328 ADRIAN YOUTH HOCKEY ASSOCIATION

| The state of the s | | | | | | | | | | |
|--|---------|-------|-------|-------------------|----------|------------|------------|--|--|--|
| BOYS & GIRLS_8 | & UNDER | | | 2 AND 2 CHALLENGE | | | | | | |
| | 14-15 | 15-16 | 16-17 | 16-17 GOAL | VS. GOAL | VS. ACTUAL | 17-18 GOAL | | | |
| TOTAL | 46 | 39 | 38 | 43 | (5) | (1) | 42 | | | |
| NEW | 3 | 10 | 11 | 12 | (1) | 1 | 13 | | | |
| RETAINED | 43 | 29 | 27 | 31 | (4) | (2) | 29 | | | |
| LOST | 30 | 6 | 2 | | | | | | | |

| BOYS_8 & UNDER | | | | GIRLS_8 & UNDER | | | | |
|----------------|-------|-------|---------|-----------------|-------|-------|-------|--|
| | 14-15 | 15-16 | 16-17 | | 14-15 | 15-16 | 16-17 | |
| TOTAL | 39 | 34 | 36 | TOTAL | 7 | 5 | 2 | |
| NEW | 2 | 10 | 10 | NEW | 1 | 0 | 1 | |
| RETAINED | 37 | 24 | 26 | RETAINED | 6 | 5 | 1 | |
| LOST | 27 | 5 | 1 | LOST | 3 | 1 | 1 | |
| RATIO BOYS | | | 0.4.70/ | | | | 5.20/ | |
| TO GIRLS | | | 94.7% | | | | 5.3% | |

MIH2001 ALLEN PARK HOCKEY ASSOCIATION

| BOYS & GIRLS_8 | & UNDER | | | 2 AND 2 CHALLENGE | | | |
|----------------|---------|-------|-------|-------------------|----------|------------|------------|
| | 14-15 | 15-16 | 16-17 | 16-17 GOAL | VS. GOAL | VS. ACTUAL | 17-18 GOAL |
| TOTAL | 9 | 82 | 64 | 86 | (22) | (18) | 68 |
| NEW | 1 | 60 | 38 | 62 | (24) | (22) | 40 |
| RETAINED | 8 | 22 | 26 | 24 | 2 | 4 | 28 |
| LOST | 18 | 4 | 53 | | | | |

| BOYS_8 & UNDE | BOYS_8 & UNDER | | | | GIRLS_8 & UNDER | | | | |
|------------------------|----------------|-------|-------|----------|-----------------|-------|-------|--|--|
| | 14-15 | 15-16 | 16-17 | | 14-15 | 15-16 | 16-17 | | |
| TOTAL | 9 | 77 | 55 | TOTAL | 0 | 5 | 9 | | |
| NEW | 1 | 56 | 31 | NEW | 0 | 4 | 7 | | |
| RETAINED | 8 | 21 | 24 | RETAINED | 0 | 1 | 2 | | |
| LOST | 18 | 4 | 50 | LOST | 0 | 0 | 3 | | |
| RATIO BOYS TO GIRLS | | | 85.9% | | | | 14.1% | | |

MIH7004 ALPENA HOCKEY ASSOCIATION

| BOYS & GIRLS_8 | & UNDER | | | 2 AND 2 CHALLENGE | | | |
|----------------|---------|-------|-------|-------------------|----------|------------|------------|
| | 14-15 | 15-16 | 16-17 | 16-17 GOAL | VS. GOAL | VS. ACTUAL | 17-18 GOAL |
| TOTAL | 88 | 89 | 76 | 93 | (17) | (13) | 80 |
| NEW | 43 | 30 | 18 | 32 | (14) | (12) | 20 |
| RETAINED | 45 | 59 | 58 | 61 | (3) | (1) | 60 |
| LOST | 19 | 21 | 12 | | | | |

| BOYS_8 & UNDER | | | | GIRLS_8 & UNDER | | | | |
|----------------|-------|-------|-------|-----------------|-------|-------|-------|--|
| | 14-15 | 15-16 | 16-17 | | 14-15 | 15-16 | 16-17 | |
| TOTAL | 76 | 80 | 62 | TOTAL | 12 | 9 | 14 | |
| NEW | 36 | 27 | 12 | NEW | 7 | 3 | 6 | |
| RETAINED | 40 | 53 | 50 | RETAINED | 5 | 6 | 8 | |
| LOST | 13 | 18 | 12 | LOST | 6 | 3 | 0 | |
| RATIO BOYS | | | | | | | | |
| TO GIRLS | | | 81.6% | | | | 18.4% | |



MIH5013 AMATEUR HOCKEY ASSOCIATION MT PLEASANT

| BOYS & GIRLS_8 | & UNDER | | | 2 AND 2 CHALLENGE | | | |
|----------------|---------|-------|-------|-------------------|----------|------------|------------|
| | 14-15 | 15-16 | 16-17 | 16-17 GOAL | VS. GOAL | VS. ACTUAL | 17-18 GOAL |
| TOTAL | 37 | 16 | 58 | 20 | 38 | 42 | 62 |
| NEW | 12 | 2 | 47 | 4 | 43 | 45 | 49 |
| RETAINED | 25 | 14 | 11 | 16 | (5) | (3) | 13 |
| LOST | 24 | 15 | 2 | | | | |

| BOYS_8 & UNDER | | | | GIRLS_8 & UNDER | | | | |
|------------------------|-------|-------|-------|-----------------|-------|-------|-------|--|
| | 14-15 | 15-16 | 16-17 | | 14-15 | 15-16 | 16-17 | |
| TOTAL | 37 | 16 | 51 | TOTAL | 0 | 0 | 7 | |
| NEW | 12 | 2 | 40 | NEW | 0 | 0 | 7 | |
| RETAINED | 25 | 14 | 11 | RETAINED | 0 | 0 | 0 | |
| LOST | 24 | 15 | 2 | LOST | 0 | 0 | 0 | |
| RATIO BOYS TO GIRLS | | | 87.9% | | | | 12.1% | |

MIH6001 ANN ARBOR AMATEUR HOCKEY ASSOCIATION

| BOYS & GIRLS_8 | & UNDER | | | 2 AND 2 CHALLENGE | | | |
|----------------|---------|-------|-------|-------------------|----------|------------|------------|
| | 14-15 | 15-16 | 16-17 | 16-17 GOAL | VS. GOAL | VS. ACTUAL | 17-18 GOAL |
| TOTAL | 192 | 210 | 204 | 214 | (10) | (6) | 208 |
| NEW | 78 | 91 | 53 | 93 | (40) | (38) | 55 |
| RETAINED | 114 | 119 | 151 | 121 | 30 | 32 | 153 |
| LOST | 50 | 41 | 29 | | | | |

| BOYS_8 & UNDE | R | | | GIRLS_8 & UNDER | | | | |
|------------------------|-------|-------|-------|-----------------|-------|-------|-------|--|
| | 14-15 | 15-16 | 16-17 | | 14-15 | 15-16 | 16-17 | |
| TOTAL | 156 | 169 | 165 | TOTAL | 36 | 41 | 39 | |
| NEW | 66 | 75 | 42 | NEW | 12 | 16 | 11 | |
| RETAINED | 90 | 94 | 123 | RETAINED | 24 | 25 | 28 | |
| LOST | 41 | 36 | 18 | LOST | 9 | 5 | 11 | |
| RATIO BOYS TO GIRLS | | | 80.9% | | | | 19.1% | |

MIH5025 BAY COUNTY HOCKEY ASSOCIATION

| BOYS & GIRLS_8 | BOYS & GIRLS_8 & UNDER | | | | 2 AND 2 CHALLENGE | | | |
|----------------|------------------------|-------|-------|------------|-------------------|------------|------------|--|
| | 14-15 | 15-16 | 16-17 | 16-17 GOAL | VS. GOAL | VS. ACTUAL | 17-18 GOAL | |
| TOTAL | 75 | 58 | 40 | 62 | (22) | (18) | 44 | |
| NEW | 27 | 24 | 12 | 26 | (14) | (12) | 14 | |
| RETAINED | 48 | 34 | 28 | 36 | (8) | (6) | 30 | |
| LOST | 12 | 16 | 14 | | | | | |

| BOYS_8 & UNDE | R | | | GIRLS_8 & UNDER | | | | |
|---------------|-------|-------|-------|-----------------|-------|-------|-------|--|
| | 14-15 | 15-16 | 16-17 | | 14-15 | 15-16 | 16-17 | |
| TOTAL | 69 | 52 | 38 | TOTAL | 6 | 6 | 2 | |
| NEW | 23 | 20 | 12 | NEW | 4 | 4 | 0 | |
| RETAINED | 46 | 32 | 26 | RETAINED | 2 | 2 | 2 | |
| LOST | 9 | 14 | 11 | LOST | 3 | 2 | 3 | |
| RATIO BOYS | | | | | | | | |
| TO GIRLS | | | 95.0% | | | | 5.0% | |



| MIH2045 | BELLE | TIRE |
|---------|-------|------|
|---------|-------|------|

| BOYS & GIRLS_8 | BOYS & GIRLS_8 & UNDER | | | | 2 AND 2 CHALLENGE | | | |
|----------------|------------------------|---|----|------------|-------------------|------------|------------|--|
| | 14-15 15-16 16-17 | | | 16-17 GOAL | VS. GOAL | VS. ACTUAL | 17-18 GOAL | |
| TOTAL | 0 | 0 | 73 | 4 | 69 | 73 | 77 | |
| NEW | 0 | 0 | 62 | 2 | 60 | 62 | 64 | |
| RETAINED | 0 | 0 | 11 | 2 | 9 | 11 | 13 | |
| LOST | 0 | 0 | 1 | | | | | |

| BOYS_8 & UNDE | BOYS_8 & UNDER | | | | GIRLS_8 & UNDER | | | | |
|------------------------|----------------|-------|-------|----------|-----------------|-------|-------|--|--|
| | 14-15 | 15-16 | 16-17 | | 14-15 | 15-16 | 16-17 | | |
| TOTAL | 0 | 0 | 51 | TOTAL | 0 | 0 | 22 | | |
| NEW | 0 | 0 | 43 | NEW | 0 | 0 | 19 | | |
| RETAINED | 0 | 0 | 8 | RETAINED | 0 | 0 | 3 | | |
| LOST | 0 | 0 | 0 | LOST | 0 | 0 | 1 | | |
| RATIO BOYS TO GIRLS | | | 69.9% | | | | 30.1% | | |

MIH6326 BERRIEN AREA HOCKEY ASSOCIATION

| BOYS & GIRLS_8 | BOYS & GIRLS_8 & UNDER | | | | 2 AND 2 CHALLENGE | | | |
|----------------|------------------------|----|----|------------|-------------------|------------|------------|--|
| | 14-15 15-16 16-17 | | | 16-17 GOAL | VS. GOAL | VS. ACTUAL | 17-18 GOAL | |
| TOTAL | 80 | 67 | 69 | 71 | (2) | 2 | 73 | |
| NEW | 36 | 25 | 34 | 27 | 7 | 9 | 36 | |
| RETAINED | 44 | 42 | 35 | 44 | (9) | (7) | 37 | |
| LOST | 32 | 17 | 16 | | | | | |

| BOYS_8 & UNDE | BOYS_8 & UNDER | | | | GIRLS_8 & UNDER | | | | |
|------------------------|----------------|-------|-------|----------|-----------------|-------|-------|--|--|
| | 14-15 | 15-16 | 16-17 | | 14-15 | 15-16 | 16-17 | | |
| TOTAL | 65 | 57 | 60 | TOTAL | 15 | 10 | 9 | | |
| NEW | 30 | 19 | 30 | NEW | 6 | 6 | 4 | | |
| RETAINED | 35 | 38 | 30 | RETAINED | 9 | 4 | 5 | | |
| LOST | 27 | 12 | 13 | LOST | 5 | 5 | 3 | | |
| RATIO BOYS TO GIRLS | | | 87.0% | | | | 13.0% | | |

MIH4001 BIRMINGHAM HOCKEY ASSOCIATION D4

| BOYS & GIRLS_8 | BOYS & GIRLS_8 & UNDER | | | | 2 AND 2 CHALLENGE | | | |
|----------------|------------------------|-----|-----|------------|-------------------|------------|------------|--|
| | 14-15 15-16 16-17 | | | 16-17 GOAL | VS. GOAL | VS. ACTUAL | 17-18 GOAL | |
| TOTAL | 136 | 126 | 125 | 130 | (5) | (1) | 129 | |
| NEW | 45 | 70 | 56 | 72 | (16) | (14) | 58 | |
| RETAINED | 91 | 56 | 69 | 58 | 11 | 13 | 71 | |
| LOST | 38 | 32 | 36 | | | | | |

| BOYS_8 & UNDE | R | | | GIRLS_8 & UNDER | | | | |
|---------------|-------|-------|-------|-----------------|-------|-------|-------|--|
| | 14-15 | 15-16 | 16-17 | | 14-15 | 15-16 | 16-17 | |
| TOTAL | 132 | 123 | 122 | TOTAL | 4 | 3 | 3 | |
| NEW | 44 | 67 | 53 | NEW | 1 | 3 | 3 | |
| RETAINED | 88 | 56 | 69 | RETAINED | 3 | 0 | 0 | |
| LOST | 36 | 31 | 36 | LOST | 2 | 1 | 0 | |
| RATIO BOYS | | | | | | | | |
| TO GIRLS | | | 97.6% | | | | 2.4% | |



MIH7011 CADILLAC AREA HOCKEY ASSOCIATION

| BOYS & GIRLS_8 | BOYS & GIRLS_8 & UNDER | | | | 2 AND 2 CHALLENGE | | | | | | |
|----------------|------------------------|-------|-------|------------|-------------------|------------|------------|--|--|--|--|
| | 14-15 | 15-16 | 16-17 | 16-17 GOAL | VS. GOAL | VS. ACTUAL | 17-18 GOAL | | | | |
| TOTAL | 31 | 36 | 50 | 40 | 10 | 14 | 54 | | | | |
| NEW | 14 | 16 | 27 | 18 | 9 | 11 | 29 | | | | |
| RETAINED | 17 | 20 | 23 | 22 | 1 | 3 | 25 | | | | |
| LOST | 4 | 2 | 1 | | | | | | | | |

| BOYS_8 & UNDE | R | | | GIRLS_8 & UNDER | | | | |
|---------------|-------|-------|-------|-----------------|-------|-------|-------|--|
| | 14-15 | 15-16 | 16-17 | | 14-15 | 15-16 | 16-17 | |
| TOTAL | 29 | 32 | 39 | TOTAL | 2 | 4 | 11 | |
| NEW | 12 | 13 | 20 | NEW | 2 | 3 | 7 | |
| RETAINED | 17 | 19 | 19 | RETAINED | 0 | 1 | 4 | |
| LOST | 3 | 1 | 1 | LOST | 1 | 1 | 0 | |
| RATIO BOYS | | | | | | | | |
| TO GIRLS | | | 78.0% | | | | 22.0% | |

MIH8512 CALUMET HOCKEY ASSOCIATION

| BOYS & GIRLS_8 | BOYS & GIRLS_8 & UNDER | | | | 2 AND 2 CHALLENGE | | | |
|-------------------|------------------------|----|----|------------|-------------------|------------|------------|--|
| 14-15 15-16 16-17 | | | | 16-17 GOAL | VS. GOAL | VS. ACTUAL | 17-18 GOAL | |
| TOTAL | 73 | 59 | 58 | 63 | (5) | (1) | 62 | |
| NEW | 26 | 15 | 19 | 17 | 2 | 4 | 21 | |
| RETAINED | 47 | 44 | 39 | 46 | (7) | (5) | 41 | |
| LOST | 9 | 10 | 4 | | | | | |

| BOYS_8 & UNDE | BOYS_8 & UNDER | | | | GIRLS_8 & UNDER | | | | |
|---------------|----------------|-------|-------|----------|-----------------|-------|-------|--|--|
| | 14-15 | 15-16 | 16-17 | | 14-15 | 15-16 | 16-17 | | |
| TOTAL | 66 | 55 | 55 | TOTAL | 7 | 4 | 3 | | |
| NEW | 23 | 14 | 17 | NEW | 3 | 1 | 2 | | |
| RETAINED | 43 | 41 | 38 | RETAINED | 4 | 3 | 1 | | |
| LOST | 7 | 7 | 3 | LOST | 2 | 3 | 1 | | |
| RATIO BOYS | | | | | | | | | |
| TO GIRLS | | | 94.8% | | | | 5.2% | | |

MIH4014 CANTON VICTORY HONDA HOCKEY CLUB

| BOYS & GIRLS_8 | & UNDER | | | 2 AND 2 CHALLENGE | | | |
|-------------------|---------|----|----|-------------------|----------|------------|------------|
| 14-15 15-16 16-17 | | | | 16-17 GOAL | VS. GOAL | VS. ACTUAL | 17-18 GOAL |
| TOTAL | 22 | 50 | 36 | 54 | (18) | (14) | 40 |
| NEW | 18 | 25 | 24 | 27 | (3) | (1) | 26 |
| RETAINED | 4 | 25 | 12 | 27 | (15) | (13) | 14 |
| LOST | 32 | 8 | 4 | | | | |

| BOYS_8 & UNDE | BOYS_8 & UNDER | | | | GIRLS_8 & UNDER | | | | |
|---------------|----------------|-------|-------|----------|-----------------|-------|-------|--|--|
| | 14-15 | 15-16 | 16-17 | | 14-15 | 15-16 | 16-17 | | |
| TOTAL | 20 | 46 | 31 | TOTAL | 2 | 4 | 5 | | |
| NEW | 17 | 22 | 20 | NEW | 1 | 3 | 4 | | |
| RETAINED | 3 | 24 | 11 | RETAINED | 1 | 1 | 1 | | |
| LOST | 32 | 7 | 4 | LOST | 0 | 1 | 0 | | |
| RATIO BOYS | | | | | | | | | |
| TO GIRLS | | | 86.1% | | | | 13.9% | | |



MIH7508 CHEBOYGAN HOCKEY ASSOCIATION

| BOYS & GIRLS_8 | & UNDER | | | 2 AND 2 CHALLENGE | | | | | | | |
|-------------------|---------|----|----|-------------------|----------|------------|------------|--|--|--|--|
| 14-15 15-16 16-17 | | | | 16-17 GOAL | VS. GOAL | VS. ACTUAL | 17-18 GOAL | | | | |
| TOTAL | 53 | 35 | 35 | 39 | (4) | 0 | 39 | | | | |
| NEW | 31 | 10 | 15 | 12 | 3 | 5 | 17 | | | | |
| RETAINED | 22 | 25 | 20 | 27 | (7) | (5) | 22 | | | | |
| LOST | 11 | 20 | 7 | | | | | | | | |

| BOYS_8 & UNDE | BOYS_8 & UNDER | | | | GIRLS_8 & UNDER | | | | |
|------------------------|-------------------|----|-------|----------|-----------------|-------|-------|--|--|
| | 14-15 15-16 16-17 | | | | 14-15 | 15-16 | 16-17 | | |
| TOTAL | 37 | 28 | 29 | TOTAL | 16 | 7 | 6 | | |
| NEW | 20 | 10 | 11 | NEW | 11 | 0 | 4 | | |
| RETAINED | 17 | 18 | 18 | RETAINED | 5 | 7 | 2 | | |
| LOST | 8 | 13 | 5 | LOST | 3 | 7 | 2 | | |
| RATIO BOYS TO GIRLS | | | 82.9% | | | | 17.1% | | |

MIH6009 CHELSEA

| BOYS & GIRLS_8 | BOYS & GIRLS_8 & UNDER | | | | 2 AND 2 CHALLENGE | | | |
|----------------|------------------------|-------|-------|------------|-------------------|------------|------------|--|
| | 14-15 | 15-16 | 16-17 | 16-17 GOAL | VS. GOAL | VS. ACTUAL | 17-18 GOAL | |
| TOTAL | 119 | 154 | 113 | 158 | (45) | (41) | 117 | |
| NEW | 52 | 92 | 28 | 94 | (66) | (64) | 30 | |
| RETAINED | 67 | 62 | 85 | 64 | 21 | 23 | 87 | |
| LOST | 35 | 36 | 58 | | | | | |

| BOYS_8 & UNDE | BOYS_8 & UNDER | | | GIRLS_8 & UNDER | | | | |
|------------------------|----------------|-------|-------|-----------------|-------|-------|-------|--|
| | 14-15 | 15-16 | 16-17 | | 14-15 | 15-16 | 16-17 | |
| TOTAL | 108 | 135 | 100 | TOTAL | 11 | 19 | 13 | |
| NEW | 46 | 82 | 24 | NEW | 6 | 10 | 4 | |
| RETAINED | 62 | 53 | 76 | RETAINED | 5 | 9 | 9 | |
| LOST | 30 | 32 | 49 | LOST | 5 | 4 | 9 | |
| RATIO BOYS TO GIRLS | | | 88.5% | | | | 11.5% | |

MIH2038 CLARK PARK DETROIT HOCKEY ASSOCIATION

| BOYS & GIRLS_8 | & UNDER | | | 2 AND 2 CHALLENGE | | | |
|-------------------|---------|----|----|-------------------|----------|------------|------------|
| 14-15 15-16 16-17 | | | | 16-17 GOAL | VS. GOAL | VS. ACTUAL | 17-18 GOAL |
| TOTAL | 48 | 73 | 42 | 77 | (35) | (31) | 46 |
| NEW | 31 | 48 | 17 | 50 | (33) | (31) | 19 |
| RETAINED | 17 | 25 | 25 | 27 | (2) | 0 | 27 |
| LOST | 21 | 24 | 45 | | | | |

| BOYS_8 & UNDE | BOYS_8 & UNDER | | | | GIRLS_8 & UNDER | | | | |
|------------------------|----------------|-------|-------|----------|-----------------|-------|-------|--|--|
| | 14-15 | 15-16 | 16-17 | | 14-15 | 15-16 | 16-17 | | |
| TOTAL | 34 | 44 | 25 | TOTAL | 14 | 29 | 17 | | |
| NEW | 24 | 31 | 9 | NEW | 7 | 17 | 8 | | |
| RETAINED | 10 | 13 | 16 | RETAINED | 7 | 12 | 9 | | |
| LOST | 14 | 20 | 27 | LOST | 7 | 4 | 18 | | |
| RATIO BOYS TO GIRLS | | | 59.5% | | | | 40.5% | | |



MIH4041 COMPUWARE YOUTH LEAGUE

| BOYS & GIRLS_8 | & UNDER | | | 2 AND 2 CHALLENGE | | | | | | |
|----------------|-------------------|-----|-----|-------------------|----------|------------|------------|--|--|--|
| | 14-15 15-16 16-17 | | | | VS. GOAL | VS. ACTUAL | 17-18 GOAL | | | |
| TOTAL | 72 | 108 | 141 | 112 | 29 | 33 | 145 | | | |
| NEW | 27 | 69 | 62 | 71 | (9) | (7) | 64 | | | |
| RETAINED | 45 | 39 | 79 | 41 | 38 | 40 | 81 | | | |
| LOST | 33 | 30 | 53 | | | | | | | |

| BOYS_8 & UNDE | BOYS_8 & UNDER | | | | GIRLS_8 & UNDER | | | | |
|---------------|----------------|-------|-------|----------|-----------------|-------|-------|--|--|
| | 14-15 | 15-16 | 16-17 | | 14-15 | 15-16 | 16-17 | | |
| TOTAL | 67 | 99 | 129 | TOTAL | 5 | 9 | 12 | | |
| NEW | 25 | 63 | 55 | NEW | 2 | 6 | 7 | | |
| RETAINED | 42 | 36 | 74 | RETAINED | 3 | 3 | 5 | | |
| LOST | 29 | 28 | 50 | LOST | 4 | 2 | 3 | | |
| RATIO BOYS | | | | | | | | | |
| TO GIRLS | | | 91.5% | | | | 8.5% | | |

MIH8513 COPPER COUNTRY JUNIOR HOCKEY ASSOCIATION

| BOYS & GIRLS_8 | & UNDER | | | 2 AND 2 CHALLENGE | | | | |
|-------------------|---------|----|----|-------------------|----------|------------|------------|--|
| 14-15 15-16 16-17 | | | | 16-17 GOAL | VS. GOAL | VS. ACTUAL | 17-18 GOAL | |
| TOTAL | 90 | 80 | 72 | 84 | (12) | (8) | 76 | |
| NEW | 34 | 18 | 30 | 20 | 10 | 12 | 32 | |
| RETAINED | 56 | 62 | 42 | 64 | (22) | (20) | 44 | |
| LOST | 9 | 6 | 6 | | | | | |

| BOYS_8 & UNDE | BOYS_8 & UNDER | | | | GIRLS_8 & UNDER | | | | |
|------------------------|----------------|-------|-------|----------|-----------------|-------|-------|--|--|
| | 14-15 | 15-16 | 16-17 | | 14-15 | 15-16 | 16-17 | | |
| TOTAL | 83 | 73 | 70 | TOTAL | 7 | 7 | 2 | | |
| NEW | 31 | 16 | 30 | NEW | 3 | 2 | 0 | | |
| RETAINED | 52 | 57 | 40 | RETAINED | 4 | 5 | 2 | | |
| LOST | 7 | 4 | 6 | LOST | 2 | 2 | 0 | | |
| RATIO BOYS TO GIRLS | | | 97.2% | | | | 2.8% | | |

MIH2011 DEARBORN HOCKEY ASSOCIATION

| BOYS & GIRLS_8 | & UNDER | | | 2 AND 2 CHALLENGE | | | |
|-------------------|---------|----|------------|-------------------|------------|------------|----|
| 14-15 15-16 16-17 | | | 16-17 GOAL | VS. GOAL | VS. ACTUAL | 17-18 GOAL | |
| TOTAL | 48 | 32 | 57 | 36 | 21 | 25 | 61 |
| NEW | 25 | 18 | 38 | 20 | 18 | 20 | 40 |
| RETAINED | 23 | 14 | 19 | 16 | 3 | 5 | 21 |
| LOST | 63 | 24 | 21 | | | | |

| BOYS_8 & UNDE | BOYS_8 & UNDER | | | GIRLS_8 & UNDER | | | | |
|---------------|----------------|-------|-------|-----------------|-------|-------|-------|--|
| | 14-15 | 15-16 | 16-17 | | 14-15 | 15-16 | 16-17 | |
| TOTAL | 47 | 27 | 50 | TOTAL | 1 | 5 | 7 | |
| NEW | 25 | 14 | 33 | NEW | 0 | 4 | 5 | |
| RETAINED | 22 | 13 | 17 | RETAINED | 1 | 1 | 2 | |
| LOST | 60 | 24 | 19 | LOST | 3 | 0 | 2 | |
| RATIO BOYS | | | | | | | | |
| TO GIRLS | | | 87.7% | | | | 12.3% | |



MIH2013 DETROIT ICE DREAMS

| BOYS & GIRLS_8 | & UNDER | | | 2 AND 2 CHALLENGE | | | | | | | |
|-------------------|---------|----|---|-------------------|----------|------------|------------|--|--|--|--|
| 14-15 15-16 16-17 | | | | 16-17 GOAL | VS. GOAL | VS. ACTUAL | 17-18 GOAL | | | | |
| TOTAL | 8 | 18 | 8 | 22 | (14) | (10) | 12 | | | | |
| NEW | 7 | 9 | 4 | 11 | (7) | (5) | 6 | | | | |
| RETAINED | 1 | 9 | 4 | 11 | (7) | (5) | 6 | | | | |
| LOST | 4 | 2 | 8 | | | | | | | | |

| BOYS_8 & UNDE | BOYS_8 & UNDER | | | | GIRLS_8 & UNDER | | | | |
|---------------|----------------|-------|--------|----------|-----------------|-------|--------|--|--|
| | 14-15 | 15-16 | 16-17 | | 14-15 | 15-16 | 16-17 | | |
| TOTAL | 6 | 14 | 6 | TOTAL | 2 | 4 | 2 | | |
| NEW | 6 | 8 | 4 | NEW | 1 | 1 | 0 | | |
| RETAINED | 0 | 6 | 2 | RETAINED | 1 | 3 | 2 | | |
| LOST | 4 | 2 | 6 | LOST | 0 | 0 | 2 | | |
| RATIO BOYS | | | 75.00/ | | | | 25.00/ | | |
| TO GIRLS | | | 75.0% | | | | 25.0% | | |

MIH8001 DICKINSON AMATEUR HOCKEY ASSOCIATION

| BOYS & GIRLS_8 | & UNDER | | | 2 AND 2 CHALLENGE | | | |
|-------------------|---------|----|----|-------------------|----------|------------|------------|
| 14-15 15-16 16-17 | | | | 16-17 GOAL | VS. GOAL | VS. ACTUAL | 17-18 GOAL |
| TOTAL | 28 | 31 | 43 | 35 | 8 | 12 | 47 |
| NEW | 14 | 12 | 29 | 14 | 15 | 17 | 31 |
| RETAINED | 14 | 19 | 14 | 21 | (7) | (5) | 16 |
| LOST | 8 | 5 | 4 | | | | |

| BOYS_8 & UNDE | BOYS_8 & UNDER | | | GIRLS_8 & UNDER | | | | |
|------------------------|----------------|-------|-------|-----------------|-------|-------|-------|--|
| | 14-15 | 15-16 | 16-17 | | 14-15 | 15-16 | 16-17 | |
| TOTAL | 26 | 27 | 33 | TOTAL | 2 | 4 | 10 | |
| NEW | 13 | 9 | 22 | NEW | 1 | 3 | 7 | |
| RETAINED | 13 | 18 | 11 | RETAINED | 1 | 1 | 3 | |
| LOST | 7 | 4 | 3 | LOST | 1 | 1 | 1 | |
| RATIO BOYS TO GIRLS | | | 76.7% | | | | 23.3% | |

MIH2005 DOWNRIVER HOCKEY ASSOCIATION

| BOYS & GIRLS_8 | & UNDER | | | 2 AND 2 CHALLENGE | | | |
|-------------------|---------|---|----|-------------------|----------|------------|------------|
| 14-15 15-16 16-17 | | | | 16-17 GOAL | VS. GOAL | VS. ACTUAL | 17-18 GOAL |
| TOTAL | 0 | 0 | 27 | 4 | 23 | 27 | 31 |
| NEW | 0 | 0 | 23 | 2 | 21 | 23 | 25 |
| RETAINED | 0 | 0 | 4 | 2 | 2 | 4 | 6 |
| LOST | 0 | 0 | 0 | | | | |

| BOYS_8 & UNDE | BOYS_8 & UNDER | | | GIRLS_8 & UNDER | | | | |
|---------------|----------------|-------|-------|-----------------|-------|-------|-------|--|
| | 14-15 | 15-16 | 16-17 | | 14-15 | 15-16 | 16-17 | |
| TOTAL | 0 | 0 | 25 | TOTAL | 0 | 0 | 2 | |
| NEW | 0 | 0 | 21 | NEW | 0 | 0 | 2 | |
| RETAINED | 0 | 0 | 4 | RETAINED | 0 | 0 | 0 | |
| LOST | 0 | 0 | 0 | LOST | 0 | 0 | 0 | |
| RATIO BOYS | | | | | | | | |
| TO GIRLS | | | 92.6% | | | | 7.4% | |



MIH5503 EASTERN MICHIGAN HOCKEY ASSOCIATION

| BOYS & GIRLS_8 | & UNDER | | | 2 AND 2 CHALLENGE | | | |
|-------------------|---------|----|----|-------------------|----------|------------|------------|
| 14-15 15-16 16-17 | | | | 16-17 GOAL | VS. GOAL | VS. ACTUAL | 17-18 GOAL |
| TOTAL | 42 | 28 | 43 | 32 | 11 | 15 | 47 |
| NEW | 4 | 9 | 30 | 11 | 19 | 21 | 32 |
| RETAINED | 38 | 19 | 13 | 21 | (8) | (6) | 15 |
| LOST | 13 | 5 | 4 | | | | |

| BOYS_8 & UNDE | BOYS_8 & UNDER | | | GIRLS_8 & UNDER | | | | |
|------------------------|----------------|-------|-------|-----------------|-------|-------|-------|--|
| | 14-15 | 15-16 | 16-17 | | 14-15 | 15-16 | 16-17 | |
| TOTAL | 42 | 27 | 42 | TOTAL | 0 | 1 | 1 | |
| NEW | 4 | 8 | 30 | NEW | 0 | 1 | 0 | |
| RETAINED | 38 | 19 | 12 | RETAINED | 0 | 0 | 1 | |
| LOST | 12 | 5 | 4 | LOST | 1 | 0 | 0 | |
| RATIO BOYS TO GIRLS | | | 97.7% | | | | 2.3% | |

MIH8002 ESCANABA AREA JUNIOR HOCKEY

| BOYS & GIRLS_8 | & UNDER | | | 2 AND 2 CHALLENGE | | | |
|-------------------|---------|----|----|-------------------|----------|------------|------------|
| 14-15 15-16 16-17 | | | | 16-17 GOAL | VS. GOAL | VS. ACTUAL | 17-18 GOAL |
| TOTAL | 49 | 45 | 47 | 49 | (2) | 2 | 51 |
| NEW | 23 | 15 | 23 | 17 | 6 | 8 | 25 |
| RETAINED | 26 | 30 | 24 | 32 | (8) | (6) | 26 |
| LOST | 13 | 9 | 9 | | | | |

| BOYS_8 & UNDE | BOYS_8 & UNDER | | | | GIRLS_8 & UNDER | | | | |
|------------------------|----------------|-------|-------|----------|-----------------|-------|-------|--|--|
| | 14-15 | 15-16 | 16-17 | | 14-15 | 15-16 | 16-17 | | |
| TOTAL | 42 | 38 | 40 | TOTAL | 7 | 7 | 7 | | |
| NEW | 17 | 11 | 20 | NEW | 6 | 4 | 3 | | |
| RETAINED | 25 | 27 | 20 | RETAINED | 1 | 3 | 4 | | |
| LOST | 12 | 6 | 8 | LOST | 1 | 3 | 1 | | |
| RATIO BOYS TO GIRLS | | | 85.1% | | | | 14.9% | | |

MIH6672 FOX MOTORS HOCKEY CLUB

| BOYS & GIRLS_8 | & UNDER | | | 2 AND 2 CHALLENGE | | | |
|-------------------|---------|----|-----|-------------------|----------|------------|------------|
| 14-15 15-16 16-17 | | | | 16-17 GOAL | VS. GOAL | VS. ACTUAL | 17-18 GOAL |
| TOTAL | 64 | 49 | 198 | 53 | 145 | 149 | 202 |
| NEW | 44 | 15 | 161 | 17 | 144 | 146 | 163 |
| RETAINED | 20 | 34 | 37 | 36 | 1 | 3 | 39 |
| LOST | 16 | 17 | 9 | | | | |

| BOYS_8 & UNDE | BOYS_8 & UNDER | | | | GIRLS_8 & UNDER | | | | |
|---------------|----------------|-------|-------|----------|-----------------|-------|-------|--|--|
| | 14-15 | 15-16 | 16-17 | | 14-15 | 15-16 | 16-17 | | |
| TOTAL | 53 | 41 | 164 | TOTAL | 11 | 8 | 34 | | |
| NEW | 35 | 13 | 131 | NEW | 9 | 2 | 30 | | |
| RETAINED | 18 | 28 | 33 | RETAINED | 2 | 6 | 4 | | |
| LOST | 11 | 14 | 8 | LOST | 5 | 3 | 1 | | |
| RATIO BOYS | | | | | | | | | |
| TO GIRLS | | | 82.8% | | | | 17.2% | | |



MIH2014 GARDEN CITY HOCKEY ASSOCIATION

| BOYS & GIRLS_8 | & UNDER | | | 2 AND 2 CHALLENGE | | | |
|----------------|-------------------|----|----|-------------------|----------|------------|------------|
| | 14-15 15-16 16-17 | | | 16-17 GOAL | VS. GOAL | VS. ACTUAL | 17-18 GOAL |
| TOTAL | 66 | 88 | 69 | 92 | (23) | (19) | 73 |
| NEW | 33 | 68 | 44 | 70 | (26) | (24) | 46 |
| RETAINED | 33 | 20 | 25 | 22 | 3 | 5 | 27 |
| LOST | 30 | 33 | 58 | | | | |

| BOYS_8 & UNDE | BOYS_8 & UNDER | | | | GIRLS_8 & UNDER | | | | |
|---------------|----------------|-------|--------|----------|-----------------|-------|--------|--|--|
| | 14-15 | 15-16 | 16-17 | | 14-15 | 15-16 | 16-17 | | |
| TOTAL | 54 | 71 | 58 | TOTAL | 12 | 17 | 11 | | |
| NEW | 25 | 54 | 37 | NEW | 8 | 14 | 7 | | |
| RETAINED | 29 | 17 | 21 | RETAINED | 4 | 3 | 4 | | |
| LOST | 27 | 29 | 47 | LOST | 3 | 4 | 11 | | |
| RATIO BOYS | | | 04.40/ | | | | 15.00/ | | |
| TO GIRLS | | | 84.1% | | | | 15.9% | | |

MIH5021 GLADWIN AREA HOCKEY ASSOCIATION

| BOYS & GIRLS_8 & UNDER | | | | 2 AND 2 CHALLENGE | | | | |
|------------------------|----|----|----|-------------------|----------|------------|------------|--|
| 14-15 15-16 16-17 | | | | 16-17 GOAL | VS. GOAL | VS. ACTUAL | 17-18 GOAL | |
| TOTAL | 21 | 28 | 60 | 32 | 28 | 32 | 64 | |
| NEW | 5 | 18 | 41 | 20 | 21 | 23 | 43 | |
| RETAINED | 16 | 10 | 19 | 12 | 7 | 9 | 21 | |
| LOST | 19 | 4 | 5 | | | | | |

| BOYS_8 & UNDE | BOYS_8 & UNDER | | | | GIRLS_8 & UNDER | | | | |
|------------------------|----------------|-------|-------|----------|-----------------|-------|-------|--|--|
| | 14-15 | 15-16 | 16-17 | | 14-15 | 15-16 | 16-17 | | |
| TOTAL | 18 | 26 | 44 | TOTAL | 3 | 2 | 16 | | |
| NEW | 5 | 17 | 28 | NEW | 0 | 1 | 13 | | |
| RETAINED | 13 | 9 | 16 | RETAINED | 3 | 1 | 3 | | |
| LOST | 13 | 4 | 5 | LOST | 6 | 0 | 0 | | |
| RATIO BOYS TO GIRLS | | | 73.3% | | | | 26.7% | | |

MIH6675 GRAND RAPIDS AMATEUR HOCKEY

| BOYS & GIRLS_8 & UNDER | | | | 2 AND 2 CHALLENGE | | | |
|------------------------|-----|-----|-----|-------------------|----------|------------|------------|
| 14-15 15-16 16-17 | | | | 16-17 GOAL | VS. GOAL | VS. ACTUAL | 17-18 GOAL |
| TOTAL | 186 | 197 | 197 | 201 | (4) | 0 | 201 |
| NEW | 72 | 86 | 83 | 88 | (5) | (3) | 85 |
| RETAINED | 114 | 111 | 114 | 113 | 1 | 3 | 116 |
| LOST | 46 | 43 | 36 | | | | |

| BOYS_8 & UNDE | BOYS_8 & UNDER | | | | GIRLS_8 & UNDER | | | | |
|---------------|----------------|-------|-------|----------|-----------------|-------|-------|--|--|
| | 14-15 | 15-16 | 16-17 | | 14-15 | 15-16 | 16-17 | | |
| TOTAL | 168 | 175 | 164 | TOTAL | 18 | 22 | 33 | | |
| NEW | 60 | 71 | 67 | NEW | 12 | 15 | 16 | | |
| RETAINED | 108 | 104 | 97 | RETAINED | 6 | 7 | 17 | | |
| LOST | 34 | 33 | 33 | LOST | 12 | 10 | 3 | | |
| RATIO BOYS | | | 83.7% | | | | 16.8% | | |
| LOST | | | | | • | 10 | 3 | | |



MIH6688 GRAND RAPIDS BLADES

| BOYS & GIRLS_8 | & UNDER | | | 2 AND 2 CHALLENGE | | | | | | | |
|----------------|-------------------|----|----|-------------------|----------|------------|------------|--|--|--|--|
| | 14-15 15-16 16-17 | | | | VS. GOAL | VS. ACTUAL | 17-18 GOAL | | | | |
| TOTAL | 18 | 67 | 75 | 71 | 4 | 8 | 79 | | | | |
| NEW | 9 | 55 | 40 | 57 | (17) | (15) | 42 | | | | |
| RETAINED | 9 | 12 | 35 | 14 | 21 | 23 | 37 | | | | |
| LOST | 10 | 1 | 27 | | | | | | | | |

| BOYS_8 & UNDE | BOYS_8 & UNDER | | | | GIRLS_8 & UNDER | | | | |
|---------------|----------------|-------|--------|----------|-----------------|-------|--------|--|--|
| | 14-15 | 15-16 | 16-17 | | 14-15 | 15-16 | 16-17 | | |
| TOTAL | 16 | 58 | 61 | TOTAL | 2 | 9 | 14 | | |
| NEW | 9 | 46 | 29 | NEW | 0 | 9 | 11 | | |
| RETAINED | 7 | 12 | 32 | RETAINED | 2 | 0 | 3 | | |
| LOST | 9 | 1 | 22 | LOST | 1 | 0 | 5 | | |
| RATIO BOYS | | | 04.00/ | | | | 10.70/ | | |
| TO GIRLS | | | 81.3% | | | | 18.7% | | |

MIH7013 GRAND TRAVERSE HOCKEY ASSOCIATION

| BOYS & GIRLS_8 | BOYS & GIRLS_8 & UNDER | | | | 2 AND 2 CHALLENGE | | | | |
|----------------|------------------------|-------|-------|------------|-------------------|------------|------------|--|--|
| | 14-15 | 15-16 | 16-17 | 16-17 GOAL | VS. GOAL | VS. ACTUAL | 17-18 GOAL | | |
| TOTAL | 170 | 177 | 182 | 181 | 1 | 5 | 186 | | |
| NEW | 50 | 69 | 78 | 71 | 7 | 9 | 80 | | |
| RETAINED | 120 | 108 | 104 | 110 | (6) | (4) | 106 | | |
| LOST | 20 | 17 | 25 | | | | | | |

| BOYS_8 & UNDER | | | | GIRLS_8 & UNDER | | | | |
|------------------------|-------|-------|-------|-----------------|-------|-------|-------|--|
| | 14-15 | 15-16 | 16-17 | | 14-15 | 15-16 | 16-17 | |
| TOTAL | 147 | 150 | 151 | TOTAL | 23 | 27 | 31 | |
| NEW | 40 | 57 | 60 | NEW | 10 | 12 | 18 | |
| RETAINED | 107 | 93 | 91 | RETAINED | 13 | 15 | 13 | |
| LOST | 15 | 14 | 20 | LOST | 5 | 3 | 5 | |
| RATIO BOYS TO GIRLS | | | 83.0% | | | | 17.0% | |

MIH6601 GRAND VALLEY AMATEUR HOCKEY ASSOCIATION

| BOYS & GIRLS_8 | & UNDER | | | 2 AND 2 CHALLENGE | | | | | | | |
|----------------|---------|-------|-------|-------------------|----------|------------|------------|--|--|--|--|
| | 14-15 | 15-16 | 16-17 | 16-17 GOAL | VS. GOAL | VS. ACTUAL | 17-18 GOAL | | | | |
| TOTAL | 10 | 31 | 36 | 35 | 1 | 5 | 40 | | | | |
| NEW | 0 | 26 | 20 | 28 | (8) | (6) | 22 | | | | |
| RETAINED | 10 | 5 | 16 | 7 | 9 | 11 | 18 | | | | |
| LOST | 13 | 1 | 2 | | | | | | | | |

| BOYS_8 & UNDER | | | | GIRLS_8 & UNDER | | | | |
|------------------------|-------|-------|-------|-----------------|-------|-------|-------|--|
| | 14-15 | 15-16 | 16-17 | | 14-15 | 15-16 | 16-17 | |
| TOTAL | 10 | 31 | 32 | TOTAL | 0 | 0 | 4 | |
| NEW | 0 | 26 | 16 | NEW | 0 | 0 | 4 | |
| RETAINED | 10 | 5 | 16 | RETAINED | 0 | 0 | 0 | |
| LOST | 11 | 1 | 2 | LOST | 2 | 0 | 0 | |
| RATIO BOYS TO GIRLS | | | 88.9% | | | | 11.1% | |



MIH6310 GREATER BATTLE CREEK ICE HOCKEY

| BOYS & GIRLS_8 | & UNDER | | | 2 AND 2 CHALLENGE | | | | | | | |
|----------------|---------|-------|-------|-------------------|----------|------------|------------|--|--|--|--|
| | 14-15 | 15-16 | 16-17 | 16-17 GOAL | VS. GOAL | VS. ACTUAL | 17-18 GOAL | | | | |
| TOTAL | 47 | 59 | 23 | 63 | (40) | (36) | 27 | | | | |
| NEW | 25 | 34 | 3 | 36 | (33) | (31) | 5 | | | | |
| RETAINED | 22 | 25 | 20 | 27 | (7) | (5) | 22 | | | | |
| LOST | 22 | 13 | 26 | | | | | | | | |

| BOYS_8 & UNDE | BOYS_8 & UNDER | | | | GIRLS_8 & UNDER | | | | |
|---------------|----------------|-------|-------|----------|-----------------|-------|-------|--|--|
| | 14-15 | 15-16 | 16-17 | | 14-15 | 15-16 | 16-17 | | |
| TOTAL | 44 | 53 | 21 | TOTAL | 3 | 6 | 2 | | |
| NEW | 22 | 30 | 3 | NEW | 3 | 4 | 0 | | |
| RETAINED | 22 | 23 | 18 | RETAINED | 0 | 2 | 2 | | |
| LOST | 13 | 12 | 24 | LOST | 9 | 1 | 2 | | |
| RATIO BOYS | | | | | | | | | |
| TO GIRLS | | | 91.3% | | | | 8.7% | | |

MIH5505 GREATER FLINT HOCKEY ASSOCIATION

| BOYS & GIRLS_8 & UNDER | | | | 2 AND 2 CHALLENGE | | | | |
|------------------------|-------|-------|-------|-------------------|----------|------------|------------|--|
| | 14-15 | 15-16 | 16-17 | 16-17 GOAL | VS. GOAL | VS. ACTUAL | 17-18 GOAL | |
| TOTAL | 24 | 57 | 67 | 61 | 6 | 10 | 71 | |
| NEW | 24 | 40 | 37 | 42 | (5) | (3) | 39 | |
| RETAINED | 0 | 17 | 30 | 19 | 11 | 13 | 32 | |
| LOST | 0 | 10 | 14 | | | | | |

| BOYS_8 & UNDE | BOYS_8 & UNDER | | | | GIRLS_8 & UNDER | | | | |
|------------------------|----------------|-------|-------|----------|-----------------|-------|-------|--|--|
| | 14-15 | 15-16 | 16-17 | | 14-15 | 15-16 | 16-17 | | |
| TOTAL | 23 | 55 | 60 | TOTAL | 1 | 2 | 7 | | |
| NEW | 23 | 39 | 30 | NEW | 1 | 1 | 7 | | |
| RETAINED | 0 | 16 | 30 | RETAINED | 0 | 1 | 0 | | |
| LOST | 0 | 10 | 13 | LOST | 0 | 0 | 1 | | |
| RATIO BOYS TO GIRLS | | | 89.6% | | | | 10.4% | | |

MIH5009 GREATER SAGINAW AMATEUR HOCKEY ASSN

| BOYS & GIRLS_8 & UNDER | | | | 2 AND 2 CHALLENGE | | | |
|------------------------|-------|-------|-------|-------------------|----------|------------|------------|
| | 14-15 | 15-16 | 16-17 | 16-17 GOAL | VS. GOAL | VS. ACTUAL | 17-18 GOAL |
| TOTAL | 91 | 105 | 77 | 109 | (32) | (28) | 81 |
| NEW | 20 | 37 | 21 | 39 | (18) | (16) | 23 |
| RETAINED | 71 | 68 | 56 | 70 | (14) | (12) | 58 |
| LOST | 15 | 23 | 26 | | | | |

| BOYS_8 & UNDE | BOYS_8 & UNDER | | | | GIRLS_8 & UNDER | | | | |
|---------------|----------------|-------|-------|----------|-----------------|-------|-------|--|--|
| | 14-15 | 15-16 | 16-17 | | 14-15 | 15-16 | 16-17 | | |
| TOTAL | 81 | 92 | 66 | TOTAL | 10 | 13 | 11 | | |
| NEW | 16 | 32 | 19 | NEW | 4 | 5 | 2 | | |
| RETAINED | 65 | 60 | 47 | RETAINED | 6 | 8 | 9 | | |
| LOST | 14 | 17 | 20 | LOST | 1 | 6 | 6 | | |
| RATIO BOYS | | | | | | | | | |
| TO GIRLS | | | 85.7% | | | | 14.3% | | |



MIH2002 GROSSE ILE HOCKEY ASSOCIATION

| BOYS & GIRLS_8 & UNDER | | | | 2 AND 2 CHALLENGE | | | | |
|------------------------|-------|-------|-------|-------------------|----------|------------|------------|--|
| | 14-15 | 15-16 | 16-17 | 16-17 GOAL | VS. GOAL | VS. ACTUAL | 17-18 GOAL | |
| TOTAL | 88 | 49 | 58 | 53 | 5 | 9 | 62 | |
| NEW | 58 | 12 | 36 | 14 | 22 | 24 | 38 | |
| RETAINED | 30 | 37 | 22 | 39 | (17) | (15) | 24 | |
| LOST | 31 | 49 | 34 | | | | | |

| BOYS_8 & UNDE | BOYS_8 & UNDER | | | | GIRLS_8 & UNDER | | | | |
|------------------------|----------------|-------|-------|----------|-----------------|-------|-------|--|--|
| | 14-15 | 15-16 | 16-17 | | 14-15 | 15-16 | 16-17 | | |
| TOTAL | 81 | 48 | 50 | TOTAL | 7 | 1 | 8 | | |
| NEW | 51 | 11 | 30 | NEW | 7 | 1 | 6 | | |
| RETAINED | 30 | 37 | 20 | RETAINED | 0 | 0 | 2 | | |
| LOST | 26 | 45 | 33 | LOST | 5 | 4 | 1 | | |
| RATIO BOYS TO GIRLS | | | 86.2% | | | | 13.8% | | |

MIH3303 GROSSE POINTE HOCKEY ASSOCIATION

| BOYS & GIRLS_8 | & UNDER | | | 2 AND 2 CHALLENGE | | | |
|----------------|---------|-------|-------|-------------------|----------|------------|------------|
| | 14-15 | 15-16 | 16-17 | 16-17 GOAL | VS. GOAL | VS. ACTUAL | 17-18 GOAL |
| TOTAL | 140 | 156 | 142 | 160 | (18) | (14) | 146 |
| NEW | 80 | 72 | 71 | 74 | (3) | (1) | 73 |
| RETAINED | 60 | 84 | 71 | 86 | (15) | (13) | 73 |
| LOST | 17 | 27 | 45 | | | | |

| BOYS_8 & UNDE | BOYS_8 & UNDER | | | | GIRLS_8 & UNDER | | | | |
|---------------|----------------|-------|--------|----------|-----------------|-------|--------|--|--|
| | 14-15 | 15-16 | 16-17 | | 14-15 | 15-16 | 16-17 | | |
| TOTAL | 110 | 118 | 107 | TOTAL | 30 | 38 | 35 | | |
| NEW | 60 | 53 | 52 | NEW | 20 | 19 | 19 | | |
| RETAINED | 50 | 65 | 55 | RETAINED | 10 | 19 | 16 | | |
| LOST | 13 | 23 | 38 | LOST | 4 | 4 | 7 | | |
| RATIO BOYS | | | 75 40/ | | | | 24.60/ | | |
| TO GIRLS | | | 75.4% | | | | 24.6% | | |

MIH4022 HB HOCKEY CLUB

| BOYS & GIRLS_8 & UNDER | | | | 2 AND 2 CHALLENGE | | | |
|------------------------|-------|-------|-------|-------------------|----------|------------|------------|
| | 14-15 | 15-16 | 16-17 | 16-17 GOAL | VS. GOAL | VS. ACTUAL | 17-18 GOAL |
| TOTAL | 100 | 80 | 112 | 84 | 28 | 32 | 116 |
| NEW | 39 | 41 | 59 | 43 | 16 | 18 | 61 |
| RETAINED | 61 | 39 | 53 | 41 | 12 | 14 | 55 |
| LOST | 33 | 44 | 22 | | | | |

| BOYS_8 & UNDE | BOYS_8 & UNDER | | | | GIRLS_8 & UNDER | | | | |
|---------------|----------------|-------|-------|----------|-----------------|-------|-------|--|--|
| | 14-15 | 15-16 | 16-17 | | 14-15 | 15-16 | 16-17 | | |
| TOTAL | 81 | 61 | 72 | TOTAL | 19 | 19 | 40 | | |
| NEW | 30 | 31 | 32 | NEW | 9 | 10 | 27 | | |
| RETAINED | 51 | 30 | 40 | RETAINED | 10 | 9 | 13 | | |
| LOST | 21 | 36 | 20 | LOST | 12 | 8 | 2 | | |
| RATIO BOYS | | | | | | | | | |
| TO GIRLS | | | 64.3% | | | | 35.7% | | |



MIH6696 HOCKEY ASSOCIATION AT WEST KENT H.A.W.K.

| BOYS & GIRLS_8 | & UNDER | | | 2 AND 2 CHALLENGE | | | | | | | |
|-------------------|---------|----|----|-------------------|----------|------------|------------|--|--|--|--|
| 14-15 15-16 16-17 | | | | 16-17 GOAL | VS. GOAL | VS. ACTUAL | 17-18 GOAL | | | | |
| TOTAL | 56 | 57 | 55 | 61 | (6) | (2) | 59 | | | | |
| NEW | 23 | 24 | 29 | 26 | 3 | 5 | 31 | | | | |
| RETAINED | 33 | 33 | 26 | 35 | (9) | (7) | 28 | | | | |
| LOST | 7 | 5 | 3 | | | | | | | | |

| BOYS_8 & UNDE | BOYS_8 & UNDER | | | | GIRLS_8 & UNDER | | | | |
|------------------------|----------------|-------|-------|----------|-----------------|-------|-------|--|--|
| | 14-15 | 15-16 | 16-17 | | 14-15 | 15-16 | 16-17 | | |
| TOTAL | 53 | 55 | 50 | TOTAL | 3 | 2 | 5 | | |
| NEW | 21 | 22 | 25 | NEW | 2 | 2 | 4 | | |
| RETAINED | 32 | 33 | 25 | RETAINED | 1 | 0 | 1 | | |
| LOST | 7 | 5 | 3 | LOST | 0 | 0 | 0 | | |
| RATIO BOYS TO GIRLS | | | 90.9% | | | | 9.1% | | |

MIH6682 HOLLAND HOCKEY ASSOCIATION

| | HOLD HOURET FLOOD CLIFTHION | | | | | | | | | |
|----------------|-----------------------------|-------|-------|-------------------|----------|------------|------------|--|--|--|
| BOYS & GIRLS_8 | & UNDER | | | 2 AND 2 CHALLENGE | | | | | | |
| | 14-15 | 15-16 | 16-17 | 16-17 GOAL | VS. GOAL | VS. ACTUAL | 17-18 GOAL | | | |
| TOTAL | 22 | 31 | 39 | 35 | 4 | 8 | 43 | | | |
| NEW | 5 | 14 | 25 | 16 | 9 | 11 | 27 | | | |
| RETAINED | 17 | 17 | 14 | 19 | (5) | (3) | 16 | | | |
| LOST | 6 | 1 | 1 | | | | | | | |

| BOYS_8 & UNDE | BOYS_8 & UNDER | | | | GIRLS_8 & UNDER | | | | |
|------------------------|----------------|-------|-------|----------|-----------------|-------|-------|--|--|
| | 14-15 | 15-16 | 16-17 | | 14-15 | 15-16 | 16-17 | | |
| TOTAL | 21 | 29 | 32 | TOTAL | 1 | 2 | 7 | | |
| NEW | 5 | 13 | 19 | NEW | 0 | 1 | 6 | | |
| RETAINED | 16 | 16 | 13 | RETAINED | 1 | 1 | 1 | | |
| LOST | 5 | 1 | 1 | LOST | 1 | 0 | 0 | | |
| RATIO BOYS TO GIRLS | | | 82.1% | | | | 17.9% | | |

MIH5028 HURON COUNTY HOCKEY ASSOCIATION

| BOYS & GIRLS_8 | & UNDER | | | 2 AND 2 CHALLENGE | | | | | | | |
|-------------------|---------|----|----|-------------------|----------|------------|------------|--|--|--|--|
| 14-15 15-16 16-17 | | | | 16-17 GOAL | VS. GOAL | VS. ACTUAL | 17-18 GOAL | | | | |
| TOTAL | 40 | 57 | 71 | 61 | 10 | 14 | 75 | | | | |
| NEW | 12 | 32 | 35 | 34 | 1 | 3 | 37 | | | | |
| RETAINED | 28 | 25 | 36 | 27 | 9 | 11 | 38 | | | | |
| LOST | 20 | 5 | 8 | | | | | | | | |

| BOYS_8 & UNDE | R | | | GIRLS_8 & UNDER | | | | |
|------------------------|-------|-------|-------|-----------------|-------|-------|-------|--|
| | 14-15 | 15-16 | 16-17 | | 14-15 | 15-16 | 16-17 | |
| TOTAL | 36 | 50 | 63 | TOTAL | 4 | 7 | 8 | |
| NEW | 11 | 26 | 32 | NEW | 1 | 6 | 3 | |
| RETAINED | 25 | 24 | 31 | RETAINED | 3 | 1 | 5 | |
| LOST | 16 | 4 | 7 | LOST | 4 | 1 | 1 | |
| RATIO BOYS TO GIRLS | | | 88.7% | | | | 11.3% | |



MIH7015 HURON HOCKEY & SKATING ASSOCIATION

| BOYS & GIRLS_8 | & UNDER | | | 2 AND 2 CHALLENGE | | | |
|----------------|---------|-------|-------|-------------------|----------|------------|------------|
| | 14-15 | 15-16 | 16-17 | 16-17 GOAL | VS. GOAL | VS. ACTUAL | 17-18 GOAL |
| TOTAL | 29 | 32 | 38 | 36 | 2 | 6 | 42 |
| NEW | 13 | 15 | 19 | 17 | 2 | 4 | 21 |
| RETAINED | 16 | 17 | 19 | 19 | 0 | 2 | 21 |
| LOST | 12 | 11 | 9 | | | | |

| BOYS_8 & UNDE | BOYS_8 & UNDER | | | | GIRLS_8 & UNDER | | | | |
|---------------|----------------|-------|-------|----------|-----------------|-------|-------|--|--|
| | 14-15 | 15-16 | 16-17 | | 14-15 | 15-16 | 16-17 | | |
| TOTAL | 27 | 30 | 36 | TOTAL | 2 | 2 | 2 | | |
| NEW | 13 | 14 | 18 | NEW | 0 | 1 | 1 | | |
| RETAINED | 14 | 16 | 18 | RETAINED | 2 | 1 | 1 | | |
| LOST | 8 | 10 | 7 | LOST | 4 | 1 | 2 | | |
| RATIO BOYS | | | | | | | | | |
| TO GIRLS | | | 94.7% | | | | 5.3% | | |

MIH8006 IRON AMATEUR HOCKEY ASSOCIATION

| BOYS & GIRLS_8 | BOYS & GIRLS_8 & UNDER | | | | 2 AND 2 CHALLENGE | | | |
|-------------------|------------------------|----|----|------------|-------------------|------------|------------|--|
| 14-15 15-16 16-17 | | | | 16-17 GOAL | VS. GOAL | VS. ACTUAL | 17-18 GOAL | |
| TOTAL | 0 | 16 | 19 | 20 | (1) | 3 | 23 | |
| NEW | 0 | 16 | 0 | 18 | (18) | (16) | 2 | |
| RETAINED | 0 | 0 | 19 | 2 | 17 | 19 | 21 | |
| LOST | 0 | 0 | 4 | | | | | |

| BOYS_8 & UNDE | BOYS_8 & UNDER | | | | GIRLS_8 & UNDER | | | | |
|---------------|----------------|-------|-------|----------|-----------------|-------|-------|--|--|
| | 14-15 | 15-16 | 16-17 | | 14-15 | 15-16 | 16-17 | | |
| TOTAL | 0 | 16 | 15 | TOTAL | 0 | 0 | 4 | | |
| NEW | 0 | 16 | 0 | NEW | 0 | 0 | 0 | | |
| RETAINED | 0 | 0 | 15 | RETAINED | 0 | 0 | 4 | | |
| LOST | 0 | 0 | 4 | LOST | 0 | 0 | 0 | | |
| RATIO BOYS | | | | | | | | | |
| TO GIRLS | | | 78.9% | | | | 21.1% | | |

MIH8003 IRON RANGE HOCKEY ASSOCIATION

| BOYS & GIRLS_8 & UNDER | | | | 2 AND 2 CHALLENGE | | | |
|------------------------|-------|-------|-------|-------------------|----------|------------|------------|
| | 14-15 | 15-16 | 16-17 | 16-17 GOAL | VS. GOAL | VS. ACTUAL | 17-18 GOAL |
| TOTAL | 69 | 68 | 65 | 72 | (7) | (3) | 69 |
| NEW | 21 | 24 | 21 | 26 | (5) | (3) | 23 |
| RETAINED | 48 | 44 | 44 | 46 | (2) | 0 | 46 |
| LOST | 10 | 13 | 10 | | | | |

| BOYS_8 & UNDE | BOYS_8 & UNDER | | | | GIRLS_8 & UNDER | | | | |
|------------------------|----------------|-------|-------|----------|-----------------|-------|-------|--|--|
| | 14-15 | 15-16 | 16-17 | | 14-15 | 15-16 | 16-17 | | |
| TOTAL | 60 | 55 | 49 | TOTAL | 9 | 13 | 16 | | |
| NEW | 16 | 18 | 14 | NEW | 5 | 6 | 7 | | |
| RETAINED | 44 | 37 | 35 | RETAINED | 4 | 7 | 9 | | |
| LOST | 8 | 11 | 7 | LOST | 2 | 2 | 3 | | |
| RATIO BOYS TO GIRLS | | | 75.4% | | | | 24.6% | | |



MIH6315 JACKSON AREA HOCKEY ASSOCIATION

| BOYS & GIRLS_8 | & UNDER | | | 2 AND 2 CHALLENGE | | | | | | | |
|-------------------|---------|----|----|-------------------|----------|------------|------------|--|--|--|--|
| 14-15 15-16 16-17 | | | | 16-17 GOAL | VS. GOAL | VS. ACTUAL | 17-18 GOAL | | | | |
| TOTAL | 57 | 45 | 47 | 49 | (2) | 2 | 51 | | | | |
| NEW | 27 | 21 | 21 | 23 | (2) | 0 | 23 | | | | |
| RETAINED | 30 | 24 | 26 | 26 | 0 | 2 | 28 | | | | |
| LOST | 2 | 16 | 7 | | | | | | | | |

| BOYS_8 & UNDE | BOYS_8 & UNDER | | | | GIRLS_8 & UNDER | | | | |
|---------------|----------------|-------|-------|----------|-----------------|-------|-------|--|--|
| | 14-15 | 15-16 | 16-17 | | 14-15 | 15-16 | 16-17 | | |
| TOTAL | 54 | 43 | 44 | TOTAL | 3 | 2 | 3 | | |
| NEW | 25 | 19 | 19 | NEW | 2 | 2 | 2 | | |
| RETAINED | 29 | 24 | 25 | RETAINED | 1 | 0 | 1 | | |
| LOST | 2 | 15 | 6 | LOST | 0 | 1 | 1 | | |
| RATIO BOYS | | | 03.6% | | | | C 40/ | | |
| TO GIRLS | | | 93.6% | | | | 6.4% | | |

MIH6686 JUNIOR LUMBERJACKS

| BOYS & GIRLS_8 | & UNDER | | | 2 AND 2 CHALLENGE | | | |
|-------------------|---------|---|----|-------------------|----------|------------|------------|
| 14-15 15-16 16-17 | | | | 16-17 GOAL | VS. GOAL | VS. ACTUAL | 17-18 GOAL |
| TOTAL | 21 | 7 | 51 | 11 | 40 | 44 | 55 |
| NEW | 13 | 3 | 46 | 5 | 41 | 43 | 48 |
| RETAINED | 8 | 4 | 5 | 6 | (1) | 1 | 7 |
| LOST | 1 | 5 | 0 | | | | |

| BOYS_8 & UNDE | BOYS_8 & UNDER | | | | GIRLS_8 & UNDER | | | | |
|---------------|----------------|-------|-------|----------|-----------------|-------|-------|--|--|
| | 14-15 | 15-16 | 16-17 | | 14-15 | 15-16 | 16-17 | | |
| TOTAL | 21 | 7 | 48 | TOTAL | 0 | 0 | 3 | | |
| NEW | 13 | 3 | 43 | NEW | 0 | 0 | 3 | | |
| RETAINED | 8 | 4 | 5 | RETAINED | 0 | 0 | 0 | | |
| LOST | 0 | 5 | 0 | LOST | 1 | 0 | 0 | | |
| RATIO BOYS | | | | | | | | | |
| TO GIRLS | | | 94.1% | | | | 5.9% | | |

MIH7007 KALKASKA

| BOYS & GIRLS_8 | & UNDER | | | 2 AND 2 CHALLENGE | | | |
|-------------------|---------|----|----|-------------------|----------|------------|------------|
| 14-15 15-16 16-17 | | | | 16-17 GOAL | VS. GOAL | VS. ACTUAL | 17-18 GOAL |
| TOTAL | 49 | 40 | 47 | 44 | 3 | 7 | 51 |
| NEW | 16 | 15 | 20 | 17 | 3 | 5 | 22 |
| RETAINED | 33 | 25 | 27 | 27 | 0 | 2 | 29 |
| LOST | 14 | 15 | 6 | | | | |

| BOYS_8 & UNDE | BOYS_8 & UNDER | | | | GIRLS_8 & UNDER | | | | |
|---------------|----------------|-------|-------|----------|-----------------|-------|-------|--|--|
| | 14-15 | 15-16 | 16-17 | | 14-15 | 15-16 | 16-17 | | |
| TOTAL | 41 | 34 | 37 | TOTAL | 8 | 6 | 10 | | |
| NEW | 15 | 13 | 14 | NEW | 1 | 2 | 6 | | |
| RETAINED | 26 | 21 | 23 | RETAINED | 7 | 4 | 4 | | |
| LOST | 9 | 11 | 6 | LOST | 5 | 4 | 0 | | |
| RATIO BOYS | | | | | | | | | |
| TO GIRLS | | | 78.7% | | | | 21.3% | | |



MIH4023 KENSINGTON VALLEY HOCKEY ASSOCIATION

| 1411114023 | RENSINGTON VALLET HOCKET ASSOCIATION | | | | | | | | | |
|----------------|--------------------------------------|-------|-------|-------------------|----------|------------|------------|--|--|--|
| BOYS & GIRLS_8 | & UNDER | | | 2 AND 2 CHALLENGE | | | | | | |
| | 14-15 | 15-16 | 16-17 | 16-17 GOAL | VS. GOAL | VS. ACTUAL | 17-18 GOAL | | | |
| TOTAL | 203 | 183 | 195 | 187 | 8 | 12 | 199 | | | |
| NEW | 97 | 100 | 87 | 102 | (15) | (13) | 89 | | | |
| RETAINED | 106 | 83 | 108 | 85 | 23 | 25 | 110 | | | |
| LOST | 45 | 70 | 51 | | | | | | | |

| BOYS_8 & UNDE | BOYS_8 & UNDER | | | | GIRLS_8 & UNDER | | | | |
|---------------|----------------|-------|-------|----------|-----------------|-------|-------|--|--|
| | 14-15 | 15-16 | 16-17 | | 14-15 | 15-16 | 16-17 | | |
| TOTAL | 176 | 156 | 166 | TOTAL | 27 | 27 | 29 | | |
| NEW | 77 | 86 | 73 | NEW | 20 | 14 | 14 | | |
| RETAINED | 99 | 70 | 93 | RETAINED | 7 | 13 | 15 | | |
| LOST | 34 | 58 | 43 | LOST | 11 | 12 | 8 | | |
| RATIO BOYS | | | | | | | | | |
| TO GIRLS | | | 85.1% | | | | 14.9% | | |

MIH8515 KEWEENAW BAY HOCKEY ASSOCIATION

| BOYS & GIRLS_8 | BOYS & GIRLS_8 & UNDER | | | | 2 AND 2 CHALLENGE | | | |
|-------------------|------------------------|----|----|------------|-------------------|------------|------------|--|
| 14-15 15-16 16-17 | | | | 16-17 GOAL | VS. GOAL | VS. ACTUAL | 17-18 GOAL | |
| TOTAL | 26 | 28 | 20 | 32 | (12) | (8) | 24 | |
| NEW | 13 | 12 | 5 | 14 | (9) | (7) | 7 | |
| RETAINED | 13 | 16 | 15 | 18 | (3) | (1) | 17 | |
| LOST | 9 | 10 | 7 | | | | | |

| BOYS_8 & UNDE | BOYS_8 & UNDER | | | | GIRLS_8 & UNDER | | | | |
|------------------------|----------------|-------|--------|----------|-----------------|-------|-------|--|--|
| | 14-15 | 15-16 | 16-17 | | 14-15 | 15-16 | 16-17 | | |
| TOTAL | 22 | 26 | 20 | TOTAL | 4 | 2 | 0 | | |
| NEW | 10 | 12 | 5 | NEW | 3 | 0 | 0 | | |
| RETAINED | 12 | 14 | 15 | RETAINED | 1 | 2 | 0 | | |
| LOST | 8 | 8 | 6 | LOST | 1 | 2 | 1 | | |
| RATIO BOYS TO GIRLS | | | 100.0% | | | | 0.0% | | |

MIH6330 KOHA

| BOYS & GIRLS_8 & UNDER | | | | 2 AND 2 CHALLENGE | | | |
|------------------------|-----|-----|-----|-------------------|----------|------------|------------|
| 14-15 15-16 16-17 | | | | 16-17 GOAL | VS. GOAL | VS. ACTUAL | 17-18 GOAL |
| TOTAL | 209 | 298 | 304 | 302 | 2 | 6 | 308 |
| NEW | 70 | 153 | 147 | 155 | (8) | (6) | 149 |
| RETAINED | 139 | 145 | 157 | 147 | 10 | 12 | 159 |
| LOST | 80 | 25 | 60 | | | | |

| BOYS_8 & UNDER | | | | GIRLS_8 & UNDER | | | | |
|----------------|-------|-------|-------|-----------------|-------|-------|-------|--|
| | 14-15 | 15-16 | 16-17 | | 14-15 | 15-16 | 16-17 | |
| TOTAL | 201 | 270 | 267 | TOTAL | 8 | 28 | 37 | |
| NEW | 65 | 131 | 122 | NEW | 5 | 22 | 25 | |
| RETAINED | 136 | 139 | 145 | RETAINED | 3 | 6 | 12 | |
| LOST | 61 | 23 | 44 | LOST | 19 | 2 | 16 | |
| RATIO BOYS | | | | | | | | |
| TO GIRLS | | | 87.8% | | | | 12.2% | |



MIH4002 LAKELAND HOCKEY

| BOYS & GIRLS_8 | & UNDER | | | 2 AND 2 CHALLENGE | | | | | | |
|-------------------|---------|-----|----|-------------------|----------|------------|------------|--|--|--|
| 14-15 15-16 16-17 | | | | 16-17 GOAL | VS. GOAL | VS. ACTUAL | 17-18 GOAL | | | |
| TOTAL | 146 | 116 | 66 | 120 | (54) | (50) | 70 | | | |
| NEW | 57 | 59 | 43 | 61 | (18) | (16) | 45 | | | |
| RETAINED | 89 | 57 | 23 | 59 | (36) | (34) | 25 | | | |
| LOST | 15 | 35 | 53 | | | | | | | |

| BOYS_8 & UNDE | BOYS_8 & UNDER | | | | GIRLS_8 & UNDER | | | | |
|---------------|----------------|-------|-------|----------|-----------------|-------|-------|--|--|
| | 14-15 | 15-16 | 16-17 | | 14-15 | 15-16 | 16-17 | | |
| TOTAL | 139 | 112 | 52 | TOTAL | 7 | 4 | 14 | | |
| NEW | 55 | 57 | 31 | NEW | 2 | 2 | 12 | | |
| RETAINED | 84 | 55 | 21 | RETAINED | 5 | 2 | 2 | | |
| LOST | 14 | 34 | 53 | LOST | 1 | 1 | 0 | | |
| RATIO BOYS | | | | | | | | | |
| TO GIRLS | | | 78.8% | | | | 21.2% | | |

MIH6320 LANSING HOCKEY CLUB

| BOYS & GIRLS_8 | BOYS & GIRLS_8 & UNDER | | | | 2 AND 2 CHALLENGE | | | |
|-------------------|------------------------|-----|-----|------------|-------------------|------------|------------|--|
| 14-15 15-16 16-17 | | | | 16-17 GOAL | VS. GOAL | VS. ACTUAL | 17-18 GOAL | |
| TOTAL | 120 | 117 | 109 | 121 | (12) | (8) | 113 | |
| NEW | 105 | 48 | 50 | 50 | 0 | 2 | 52 | |
| RETAINED | 15 | 69 | 59 | 71 | (12) | (10) | 61 | |
| LOST | 0 | 11 | 12 | | | | | |

| BOYS_8 & UNDE | BOYS_8 & UNDER | | | | GIRLS_8 & UNDER | | | | |
|------------------------|----------------|-------|-------|----------|-----------------|-------|-------|--|--|
| | 14-15 | 15-16 | 16-17 | | 14-15 | 15-16 | 16-17 | | |
| TOTAL | 104 | 100 | 96 | TOTAL | 16 | 17 | 13 | | |
| NEW | 91 | 43 | 43 | NEW | 14 | 5 | 7 | | |
| RETAINED | 13 | 57 | 53 | RETAINED | 2 | 12 | 6 | | |
| LOST | 0 | 10 | 12 | LOST | 0 | 1 | 0 | | |
| RATIO BOYS TO GIRLS | | | 88.1% | | | | 11.9% | | |

MIH5507 LAPEER COUNTY HOCKEY ASSOCIATION

| BOYS & GIRLS_8 | & UNDER | | | 2 AND 2 CHALLENGE | | | |
|-------------------|---------|----|----|-------------------|----------|------------|------------|
| 14-15 15-16 16-17 | | | | 16-17 GOAL | VS. GOAL | VS. ACTUAL | 17-18 GOAL |
| TOTAL | 54 | 42 | 24 | 46 | (22) | (18) | 28 |
| NEW | 24 | 16 | 11 | 18 | (7) | (5) | 13 |
| RETAINED | 30 | 26 | 13 | 28 | (15) | (13) | 15 |
| LOST | 6 | 13 | 12 | | | | |

| BOYS_8 & UNDE | BOYS_8 & UNDER | | | | GIRLS_8 & UNDER | | | | |
|------------------------|----------------|-------|-------|----------|-----------------|-------|-------|--|--|
| | 14-15 | 15-16 | 16-17 | | 14-15 | 15-16 | 16-17 | | |
| TOTAL | 50 | 39 | 23 | TOTAL | 4 | 3 | 1 | | |
| NEW | 23 | 14 | 10 | NEW | 1 | 2 | 1 | | |
| RETAINED | 27 | 25 | 13 | RETAINED | 3 | 1 | 0 | | |
| LOST | 6 | 13 | 10 | LOST | 0 | 0 | 2 | | |
| RATIO BOYS TO GIRLS | | | 95.8% | | | | 4.2% | | |



MIH4010 LITTLE CAESAR'S FARMINGTON HILLS HOCKEY ASSOCIATION

| BOYS & GIRLS_8 & UNDER | | | | 2 AND 2 CHALLENGE | | | | |
|------------------------|----|----|----|-------------------|----------|------------|------------|--|
| 14-15 15-16 16-17 | | | | 16-17 GOAL | VS. GOAL | VS. ACTUAL | 17-18 GOAL | |
| TOTAL | 31 | 39 | 36 | 43 | (7) | (3) | 40 | |
| NEW | 17 | 24 | 20 | 26 | (6) | (4) | 22 | |
| RETAINED | 14 | 15 | 16 | 17 | (1) | 1 | 18 | |
| LOST | 15 | 8 | 13 | | | | | |

| BOYS_8 & UNDE | BOYS_8 & UNDER | | | | GIRLS_8 & UNDER | | | | |
|---------------|----------------|-------|-------|----------|-----------------|-------|-------|--|--|
| | 14-15 | 15-16 | 16-17 | | 14-15 | 15-16 | 16-17 | | |
| TOTAL | 26 | 34 | 31 | TOTAL | 5 | 5 | 5 | | |
| NEW | 14 | 20 | 18 | NEW | 3 | 4 | 2 | | |
| RETAINED | 12 | 14 | 13 | RETAINED | 2 | 1 | 3 | | |
| LOST | 14 | 7 | 12 | LOST | 1 | 1 | 1 | | |
| RATIO BOYS | | | | | | | | | |
| TO GIRLS | | | 86.1% | | | | 13.9% | | |

MIH4006 LIVINGSTON COUNTY HOCKEY ASSOCIATION

| BOYS & GIRLS_8 | BOYS & GIRLS_8 & UNDER | | | | 2 AND 2 CHALLENGE | | | |
|----------------|------------------------|----|----|----|-------------------|------------|------------|--|
| | 14-15 15-16 16-17 | | | | VS. GOAL | VS. ACTUAL | 17-18 GOAL | |
| TOTAL | 24 | 9 | 35 | 13 | 22 | 26 | 39 | |
| NEW | 6 | 6 | 20 | 8 | 12 | 14 | 22 | |
| RETAINED | 18 | 3 | 15 | 5 | 10 | 12 | 17 | |
| LOST | 25 | 21 | 17 | | | | | |

| BOYS_8 & UNDE | R | | | GIRLS_8 & UNDER | | | | |
|------------------------|-------|-------|-------|-----------------|-------|-------|-------|--|
| | 14-15 | 15-16 | 16-17 | | 14-15 | 15-16 | 16-17 | |
| TOTAL | 20 | 8 | 34 | TOTAL | 4 | 1 | 1 | |
| NEW | 5 | 5 | 19 | NEW | 1 | 1 | 1 | |
| RETAINED | 15 | 3 | 15 | RETAINED | 3 | 0 | 0 | |
| LOST | 19 | 18 | 15 | LOST | 6 | 3 | 2 | |
| RATIO BOYS TO GIRLS | | | 97.1% | | | | 2.9% | |

MIH4003 LIVONIA HOCKEY ASSOCIATION

| BOYS & GIRLS_8 | & UNDER | | | 2 AND 2 CHALLENGE | | | |
|----------------|---------|-------|-------|-------------------|----------|------------|------------|
| | 14-15 | 15-16 | 16-17 | 16-17 GOAL | VS. GOAL | VS. ACTUAL | 17-18 GOAL |
| TOTAL | 108 | 105 | 137 | 109 | 28 | 32 | 141 |
| NEW | 48 | 40 | 85 | 42 | 43 | 45 | 87 |
| RETAINED | 60 | 65 | 52 | 67 | (15) | (13) | 54 |
| LOST | 41 | 44 | 37 | | | | |

| BOYS_8 & UNDE | BOYS_8 & UNDER | | | | GIRLS_8 & UNDER | | | | |
|------------------------|----------------|-------|-------|----------|-----------------|-------|-------|--|--|
| | 14-15 | 15-16 | 16-17 | | 14-15 | 15-16 | 16-17 | | |
| TOTAL | 100 | 92 | 107 | TOTAL | 8 | 13 | 30 | | |
| NEW | 44 | 32 | 65 | NEW | 4 | 8 | 20 | | |
| RETAINED | 56 | 60 | 42 | RETAINED | 4 | 5 | 10 | | |
| LOST | 37 | 37 | 34 | LOST | 4 | 7 | 3 | | |
| RATIO BOYS TO GIRLS | | | 78.1% | | | | 21.9% | | |



MIH8004 MANISTIQUE HOCKEY ASSN

| BOYS & GIRLS_8 | & UNDER | | | 2 AND 2 CHALLENGE | | | | | | | |
|----------------|---------|-------|-------|-------------------|----------|------------|------------|--|--|--|--|
| | 14-15 | 15-16 | 16-17 | 16-17 GOAL | VS. GOAL | VS. ACTUAL | 17-18 GOAL | | | | |
| TOTAL | 34 | 29 | 31 | 33 | (2) | 2 | 35 | | | | |
| NEW | 9 | 11 | 11 | 13 | (2) | 0 | 13 | | | | |
| RETAINED | 25 | 18 | 20 | 20 | 0 | 2 | 22 | | | | |
| LOST | 10 | 7 | 1 | | | | | | | | |

| BOYS_8 & UNDE | R | | | GIRLS_8 & UNDER | | | | |
|------------------------|-------|-------|-------|-----------------|-------|-------|-------|--|
| | 14-15 | 15-16 | 16-17 | | 14-15 | 15-16 | 16-17 | |
| TOTAL | 25 | 18 | 23 | TOTAL | 9 | 11 | 8 | |
| NEW | 9 | 6 | 10 | NEW | 0 | 5 | 1 | |
| RETAINED | 16 | 12 | 13 | RETAINED | 9 | 6 | 7 | |
| LOST | 7 | 5 | 1 | LOST | 3 | 2 | 0 | |
| RATIO BOYS TO GIRLS | | | 74.2% | | | | 25.8% | |

MIH8005 MARQUETTE JUNIOR HOCKEY CORP

| BOYS & GIRLS_8 | BOYS & GIRLS_8 & UNDER | | | | 2 AND 2 CHALLENGE | | | |
|----------------|------------------------|-------|-------|------------|-------------------|------------|------------|--|
| | 14-15 | 15-16 | 16-17 | 16-17 GOAL | VS. GOAL | VS. ACTUAL | 17-18 GOAL | |
| TOTAL | 180 | 163 | 177 | 167 | 10 | 14 | 181 | |
| NEW | 60 | 44 | 62 | 46 | 16 | 18 | 64 | |
| RETAINED | 120 | 119 | 115 | 121 | (6) | (4) | 117 | |
| LOST | 33 | 33 | 24 | | | | | |

| BOYS_8 & UNDE | R | | | GIRLS_8 & UNDER | | | | |
|------------------------|-------|-------|-------|-----------------|-------|-------|-------|--|
| | 14-15 | 15-16 | 16-17 | | 14-15 | 15-16 | 16-17 | |
| TOTAL | 154 | 144 | 146 | TOTAL | 26 | 19 | 31 | |
| NEW | 43 | 36 | 45 | NEW | 17 | 8 | 17 | |
| RETAINED | 111 | 108 | 101 | RETAINED | 9 | 11 | 14 | |
| LOST | 23 | 19 | 17 | LOST | 10 | 14 | 7 | |
| RATIO BOYS TO GIRLS | | | 82.5% | | | | 17.5% | |

MIH3381 MICHIGAN ICE HAWKS HOCKEY CLUB

| BOYS & GIRLS_8 | & UNDER | | | 2 AND 2 CHALLENGE | | | |
|----------------|---------|-------|-------|-------------------|----------|------------|------------|
| | 14-15 | 15-16 | 16-17 | 16-17 GOAL | VS. GOAL | VS. ACTUAL | 17-18 GOAL |
| TOTAL | 19 | 17 | 9 | 21 | (12) | (8) | 13 |
| NEW | 17 | 10 | 8 | 12 | (4) | (2) | 10 |
| RETAINED | 2 | 7 | 1 | 9 | (8) | (6) | 3 |
| LOST | 3 | 13 | 8 | | | | |

| BOYS_8 & UNDE | R | | | GIRLS_8 & UNDER | | | | |
|------------------------|-------|-------|-------|-----------------|-------|-------|-------|--|
| | 14-15 | 15-16 | 16-17 | | 14-15 | 15-16 | 16-17 | |
| TOTAL | 13 | 9 | 8 | TOTAL | 6 | 8 | 1 | |
| NEW | 13 | 7 | 7 | NEW | 4 | 3 | 1 | |
| RETAINED | 0 | 2 | 1 | RETAINED | 2 | 5 | 0 | |
| LOST | 3 | 13 | 6 | LOST | 0 | 0 | 2 | |
| RATIO BOYS TO GIRLS | | | 88.9% | | | | 11.1% | |
| 10 GIKLS | | | 88.9% | | | | 11.1% | |



| MIH9995 | MICHIGAN SPECIAL HOCKEY |
|---------|-------------------------|
| | |

| BOYS & GIRLS_8 | & UNDER | | | 2 AND 2 CHALLENGE | | | | | | | |
|----------------|---------|-------|-------|-------------------|----------|------------|------------|--|--|--|--|
| | 14-15 | 15-16 | 16-17 | 16-17 GOAL | VS. GOAL | VS. ACTUAL | 17-18 GOAL | | | | |
| TOTAL | 0 | 12 | 9 | 16 | (7) | (3) | 13 | | | | |
| NEW | 0 | 11 | 6 | 13 | (7) | (5) | 8 | | | | |
| RETAINED | 0 | 1 | 3 | 3 | 0 | 2 | 5 | | | | |
| LOST | 0 | 0 | 5 | | | | | | | | |

| BOYS_8 & UNDE | BOYS_8 & UNDER | | | | GIRLS_8 & UNDER | | | | |
|------------------------|----------------|-------|--------|----------|-----------------|-------|-------|--|--|
| | 14-15 | 15-16 | 16-17 | | 14-15 | 15-16 | 16-17 | | |
| TOTAL | 0 | 9 | 9 | TOTAL | 0 | 3 | 0 | | |
| NEW | 0 | 8 | 6 | NEW | 0 | 3 | 0 | | |
| RETAINED | 0 | 1 | 3 | RETAINED | 0 | 0 | 0 | | |
| LOST | 0 | 0 | 3 | LOST | 0 | 0 | 2 | | |
| RATIO BOYS TO GIRLS | | | 100.0% | | | | 0.0% | | |

MIH5006 MIDLAND AMATEUR HOCKEY LEAGUE

| BOYS & GIRLS_8 & UNDER | | | | 2 AND 2 CHALLENGE | | | |
|------------------------|-----|-----|-----|-------------------|----------|------------|------------|
| 14-15 15-16 16-17 | | | | 16-17 GOAL | VS. GOAL | VS. ACTUAL | 17-18 GOAL |
| TOTAL | 192 | 198 | 200 | 202 | (2) | 2 | 204 |
| NEW | 92 | 91 | 82 | 93 | (11) | (9) | 84 |
| RETAINED | 100 | 107 | 118 | 109 | 9 | 11 | 120 |
| LOST | 58 | 85 | 74 | | | | |

| BOYS_8 & UNDE | R | | | GIRLS_8 & UNDER | | | | |
|------------------------|-------|-------|-------|-----------------|-------|-------|-------|--|
| | 14-15 | 15-16 | 16-17 | | 14-15 | 15-16 | 16-17 | |
| TOTAL | 162 | 160 | 168 | TOTAL | 30 | 38 | 32 | |
| NEW | 74 | 67 | 70 | NEW | 18 | 24 | 12 | |
| RETAINED | 88 | 93 | 98 | RETAINED | 12 | 14 | 20 | |
| LOST | 50 | 72 | 59 | LOST | 8 | 13 | 15 | |
| RATIO BOYS TO GIRLS | | | 84.0% | | | | 16.0% | |

MIH3005 METRO JETS

| BOYS & GIRLS_8 & UNDER | | | | 2 AND 2 CHALLENGE | | | |
|------------------------|---|----|----|-------------------|----------|------------|------------|
| 14-15 15-16 16-17 | | | | 16-17 GOAL | VS. GOAL | VS. ACTUAL | 17-18 GOAL |
| TOTAL | 0 | 18 | 21 | 22 | (1) | 3 | 25 |
| NEW | 0 | 18 | 19 | 20 | (1) | 1 | 21 |
| RETAINED | 0 | 0 | 2 | 2 | 0 | 2 | 4 |
| LOST | 8 | 0 | 8 | | | | |

| BOYS_8 & UNDE | R | | | GIRLS_8 & UNDER | | | | |
|---------------|-------|-------|-------|-----------------|-------|-------|-------|--|
| | 14-15 | 15-16 | 16-17 | | 14-15 | 15-16 | 16-17 | |
| TOTAL | 0 | 17 | 20 | TOTAL | 0 | 1 | 1 | |
| NEW | 0 | 17 | 18 | NEW | 0 | 1 | 1 | |
| RETAINED | 0 | 0 | 2 | RETAINED | 0 | 0 | 0 | |
| LOST | 0 | 0 | 7 | LOST | 8 | 0 | 1 | |
| RATIO BOYS | | | | | | | | |
| TO GIRLS | | | 95.2% | | | | 4.8% | |



MIH2007 MONROE HOCKEY ASSOCIATION

| BOYS & GIRLS_8 & UNDER | | | | 2 AND 2 CHALLENGE | | | |
|------------------------|----|----|----|-------------------|----------|------------|------------|
| 14-15 15-16 16-17 | | | | 16-17 GOAL | VS. GOAL | VS. ACTUAL | 17-18 GOAL |
| TOTAL | 39 | 21 | 26 | 25 | 1 | 5 | 30 |
| NEW | 13 | 7 | 10 | 9 | 1 | 3 | 12 |
| RETAINED | 26 | 14 | 16 | 16 | 0 | 2 | 18 |
| LOST | 9 | 13 | 5 | | | | |

| BOYS_8 & UNDE | BOYS_8 & UNDER | | | | GIRLS_8 & UNDER | | | | |
|---------------|----------------|-------|-------|----------|-----------------|-------|-------|--|--|
| | 14-15 | 15-16 | 16-17 | | 14-15 | 15-16 | 16-17 | | |
| TOTAL | 37 | 18 | 25 | TOTAL | 2 | 3 | 1 | | |
| NEW | 12 | 4 | 10 | NEW | 1 | 3 | 0 | | |
| RETAINED | 25 | 14 | 15 | RETAINED | 1 | 0 | 1 | | |
| LOST | 8 | 12 | 3 | LOST | 1 | 1 | 2 | | |
| RATIO BOYS | | | | | | | | | |
| TO GIRLS | | | 96.2% | | | | 3.8% | | |

MIH3304 MT CLEMENS HOCKEY ASSOCIATION

| BOYS & GIRLS_8 & UNDER | | | | 2 AND 2 CHALLENGE | | | |
|------------------------|----|----|----|-------------------|----------|------------|------------|
| 14-15 15-16 16-17 | | | | 16-17 GOAL | VS. GOAL | VS. ACTUAL | 17-18 GOAL |
| TOTAL | 71 | 63 | 66 | 67 | (1) | 3 | 70 |
| NEW | 35 | 47 | 37 | 49 | (12) | (10) | 39 |
| RETAINED | 36 | 16 | 29 | 18 | 11 | 13 | 31 |
| LOST | 23 | 34 | 24 | | | | |

| BOYS_8 & UNDE | BOYS_8 & UNDER | | | | GIRLS_8 & UNDER | | | | |
|------------------------|----------------|-------|-------|----------|-----------------|-------|-------|--|--|
| | 14-15 | 15-16 | 16-17 | | 14-15 | 15-16 | 16-17 | | |
| TOTAL | 66 | 51 | 53 | TOTAL | 5 | 12 | 13 | | |
| NEW | 33 | 37 | 29 | NEW | 2 | 10 | 8 | | |
| RETAINED | 33 | 14 | 24 | RETAINED | 3 | 2 | 5 | | |
| LOST | 19 | 33 | 20 | LOST | 4 | 1 | 4 | | |
| RATIO BOYS TO GIRLS | | | 80.3% | | | | 19.7% | | |

MIH8009 MUNISING HOCKEY ASSOCIATION

| BOYS & GIRLS_8 & UNDER | | | | 2 AND 2 CHALLENGE | | | |
|------------------------|----|----|----|-------------------|----------|------------|------------|
| 14-15 15-16 16-17 | | | | 16-17 GOAL | VS. GOAL | VS. ACTUAL | 17-18 GOAL |
| TOTAL | 22 | 19 | 26 | 23 | 3 | 7 | 30 |
| NEW | 11 | 7 | 18 | 9 | 9 | 11 | 20 |
| RETAINED | 11 | 12 | 8 | 14 | (6) | (4) | 10 |
| LOST | 11 | 8 | 8 | | | | |

| BOYS_8 & UNDE | BOYS_8 & UNDER | | | | GIRLS_8 & UNDER | | | | |
|---------------|----------------|-------|-------|----------|-----------------|-------|-------|--|--|
| | 14-15 | 15-16 | 16-17 | | 14-15 | 15-16 | 16-17 | | |
| TOTAL | 21 | 16 | 18 | TOTAL | 1 | 3 | 8 | | |
| NEW | 11 | 5 | 11 | NEW | 0 | 2 | 7 | | |
| RETAINED | 10 | 11 | 7 | RETAINED | 1 | 1 | 1 | | |
| LOST | 8 | 8 | 6 | LOST | 3 | 0 | 2 | | |
| RATIO BOYS | | | | | | | | | |
| TO GIRLS | | | 69.2% | | | | 30.8% | | |



MIH4008 NOVI ICE ARENA ADULT HOCKEY LEAGUE

| BOYS & GIRLS_8 & UNDER | | | | 2 AND 2 CHALLENGE | | | | |
|------------------------|---|---|----|-------------------|----------|------------|------------|--|
| 14-15 15-16 16-17 | | | | 16-17 GOAL | VS. GOAL | VS. ACTUAL | 17-18 GOAL | |
| TOTAL | 0 | 6 | 29 | 10 | 19 | 23 | 33 | |
| NEW | 0 | 6 | 27 | 8 | 19 | 21 | 29 | |
| RETAINED | 0 | 0 | 2 | 2 | 0 | 2 | 4 | |
| LOST | 0 | 1 | 3 | | | | | |

| BOYS_8 & UNDE | BOYS_8 & UNDER | | | | GIRLS_8 & UNDER | | | | |
|---------------|----------------|-------|-------|----------|-----------------|-------|-------|--|--|
| | 14-15 | 15-16 | 16-17 | | 14-15 | 15-16 | 16-17 | | |
| TOTAL | 0 | 4 | 26 | TOTAL | 0 | 2 | 3 | | |
| NEW | 0 | 4 | 25 | NEW | 0 | 2 | 2 | | |
| RETAINED | 0 | 0 | 1 | RETAINED | 0 | 0 | 1 | | |
| LOST | 0 | 1 | 2 | LOST | 0 | 0 | 1 | | |
| RATIO BOYS | | | | | | | | | |
| TO GIRLS | | | 89.7% | | | | 10.3% | | |

MIH4019 NOVI YOUTH HOCKEY ASSOCIATION

| BOYS & GIRLS_8 & UNDER | | | | 2 AND 2 CHALLENGE | | | | |
|------------------------|-------------------|----|----|-------------------|----------|------------|------------|--|
| | 14-15 15-16 16-17 | | | | VS. GOAL | VS. ACTUAL | 17-18 GOAL | |
| TOTAL | 83 | 68 | 62 | 72 | (10) | (6) | 66 | |
| NEW | 36 | 40 | 39 | 42 | (3) | (1) | 41 | |
| RETAINED | 47 | 28 | 23 | 30 | (7) | (5) | 25 | |
| LOST | 51 | 23 | 31 | | | | | |

| BOYS_8 & UNDE | BOYS_8 & UNDER | | | | GIRLS_8 & UNDER | | | | |
|------------------------|----------------|-------|-------|----------|-----------------|-------|-------|--|--|
| | 14-15 | 15-16 | 16-17 | | 14-15 | 15-16 | 16-17 | | |
| TOTAL | 78 | 60 | 55 | TOTAL | 5 | 8 | 7 | | |
| NEW | 34 | 33 | 35 | NEW | 2 | 7 | 4 | | |
| RETAINED | 44 | 27 | 20 | RETAINED | 3 | 1 | 3 | | |
| LOST | 47 | 22 | 28 | LOST | 4 | 1 | 3 | | |
| RATIO BOYS TO GIRLS | | | 88.7% | | | | 11.3% | | |

MIH3576 OAKLAND JUNIOR GRIZZLIES

| BOYS & GIRLS_8 & UNDER | | | | 2 AND 2 CHALLENGE | | | |
|------------------------|-------|-------|-------|-------------------|----------|------------|------------|
| | 14-15 | 15-16 | 16-17 | 16-17 GOAL | VS. GOAL | VS. ACTUAL | 17-18 GOAL |
| TOTAL | 18 | 25 | 14 | 29 | (15) | (11) | 18 |
| NEW | 18 | 25 | 10 | 27 | (17) | (15) | 12 |
| RETAINED | 0 | 0 | 4 | 2 | 2 | 4 | 6 |
| LOST | 7 | 16 | 2 | | | | |

| BOYS_8 & UNDE | BOYS_8 & UNDER | | | | GIRLS_8 & UNDER | | | | |
|------------------------|----------------|-------|-------|----------|-----------------|-------|-------|--|--|
| | 14-15 | 15-16 | 16-17 | | 14-15 | 15-16 | 16-17 | | |
| TOTAL | 14 | 23 | 11 | TOTAL | 4 | 2 | 3 | | |
| NEW | 14 | 23 | 7 | NEW | 4 | 2 | 3 | | |
| RETAINED | 0 | 0 | 4 | RETAINED | 0 | 0 | 0 | | |
| LOST | 7 | 14 | 2 | LOST | 0 | 2 | 0 | | |
| RATIO BOYS TO GIRLS | | | 78.6% | | | | 21.4% | | |



MIH8516 ONTONAGON AMATEUR HOCKEY ASSOCIATION

| BOYS & GIRLS_8 & UNDER | | | | 2 AND 2 CHALLENGE | | | | |
|------------------------|-------------------|----|----|-------------------|----------|------------|------------|--|
| | 14-15 15-16 16-17 | | | | VS. GOAL | VS. ACTUAL | 17-18 GOAL | |
| TOTAL | 34 | 21 | 13 | 25 | (12) | (8) | 17 | |
| NEW | 19 | 4 | 3 | 6 | (3) | (1) | 5 | |
| RETAINED | 15 | 17 | 10 | 19 | (9) | (7) | 12 | |
| LOST | 3 | 9 | 7 | | | | | |

| BOYS_8 & UNDE | BOYS_8 & UNDER | | | | GIRLS_8 & UNDER | | | | |
|------------------------|----------------|-------|--------|----------|-----------------|-------|-------|--|--|
| | 14-15 | 15-16 | 16-17 | | 14-15 | 15-16 | 16-17 | | |
| TOTAL | 28 | 19 | 13 | TOTAL | 6 | 2 | 0 | | |
| NEW | 18 | 4 | 3 | NEW | 1 | 0 | 0 | | |
| RETAINED | 10 | 15 | 10 | RETAINED | 5 | 2 | 0 | | |
| LOST | 3 | 7 | 5 | LOST | 0 | 2 | 2 | | |
| RATIO BOYS TO GIRLS | | | 100.0% | | | | 0.0% | | |

MIH4007 ORCHARD LAKE UNITED

| BOYS & GIRLS_8 | BOYS & GIRLS_8 & UNDER | | | | 2 AND 2 CHALLENGE | | | | |
|----------------|------------------------|-------|-------|------------|-------------------|------------|------------|--|--|
| | 14-15 | 15-16 | 16-17 | 16-17 GOAL | VS. GOAL | VS. ACTUAL | 17-18 GOAL | | |
| TOTAL | 62 | 73 | 92 | 77 | 15 | 19 | 96 | | |
| NEW | 39 | 26 | 26 | 28 | (2) | 0 | 28 | | |
| RETAINED | 23 | 47 | 66 | 49 | 17 | 19 | 68 | | |
| LOST | 25 | 9 | 20 | | | | | | |

| BOYS_8 & UNDE | BOYS_8 & UNDER | | | | GIRLS_8 & UNDER | | | | |
|------------------------|----------------|-------|-------|----------|-----------------|-------|-------|--|--|
| | 14-15 | 15-16 | 16-17 | | 14-15 | 15-16 | 16-17 | | |
| TOTAL | 57 | 66 | 85 | TOTAL | 5 | 7 | 7 | | |
| NEW | 34 | 24 | 25 | NEW | 5 | 2 | 1 | | |
| RETAINED | 23 | 42 | 60 | RETAINED | 0 | 5 | 6 | | |
| LOST | 23 | 9 | 19 | LOST | 2 | 0 | 1 | | |
| RATIO BOYS TO GIRLS | | | 92.4% | | | | 7.6% | | |

MIH7014 OTSEGO COUNTY HOCKEY ASSOCIATION

| BOYS & GIRLS_8 | & UNDER | | | 2 AND 2 CHALLENGE | | | |
|----------------|---------|-------|-------|-------------------|----------|------------|------------|
| | 14-15 | 15-16 | 16-17 | 16-17 GOAL | VS. GOAL | VS. ACTUAL | 17-18 GOAL |
| TOTAL | 52 | 50 | 53 | 54 | (1) | 3 | 57 |
| NEW | 23 | 28 | 23 | 30 | (7) | (5) | 25 |
| RETAINED | 29 | 22 | 30 | 24 | 6 | 8 | 32 |
| LOST | 13 | 14 | 7 | | | | |

| BOYS_8 & UNDE | BOYS_8 & UNDER | | | | GIRLS_8 & UNDER | | | | |
|---------------|----------------|-------|-------|----------|-----------------|-------|-------|--|--|
| | 14-15 | 15-16 | 16-17 | | 14-15 | 15-16 | 16-17 | | |
| TOTAL | 47 | 44 | 47 | TOTAL | 5 | 6 | 6 | | |
| NEW | 20 | 25 | 19 | NEW | 3 | 3 | 4 | | |
| RETAINED | 27 | 19 | 28 | RETAINED | 2 | 3 | 2 | | |
| LOST | 12 | 14 | 5 | LOST | 1 | 0 | 2 | | |
| RATIO BOYS | | | | | | | | | |
| TO GIRLS | | | 88.7% | | | | 11.3% | | |



MIH7012 PETOSKEY AREA HOCKEY ASSOCIATION

| BOYS & GIRLS_8 | & UNDER | | | | 2 AND 2 CHALLENGE | | | | | | |
|----------------|-------------------|----|----|----|-------------------|------------|------------|--|--|--|--|
| | 14-15 15-16 16-17 | | | | VS. GOAL | VS. ACTUAL | 17-18 GOAL | | | | |
| TOTAL | 33 | 33 | 36 | 37 | (1) | 3 | 40 | | | | |
| NEW | 14 | 13 | 18 | 15 | 3 | 5 | 20 | | | | |
| RETAINED | 19 | 20 | 18 | 22 | (4) | (2) | 20 | | | | |
| LOST | 4 | 2 | 2 | | | | | | | | |

| BOYS_8 & UNDE | BOYS_8 & UNDER | | | | GIRLS_8 & UNDER | | | | |
|---------------|----------------|-------|-------|----------|-----------------|-------|-------|--|--|
| | 14-15 | 15-16 | 16-17 | | 14-15 | 15-16 | 16-17 | | |
| TOTAL | 29 | 31 | 29 | TOTAL | 4 | 2 | 7 | | |
| NEW | 10 | 13 | 11 | NEW | 4 | 0 | 7 | | |
| RETAINED | 19 | 18 | 18 | RETAINED | 0 | 2 | 0 | | |
| LOST | 4 | 1 | 1 | LOST | 0 | 1 | 1 | | |
| RATIO BOYS | | | | | | | | | |
| TO GIRLS | | | 80.6% | | | | 19.4% | | |

MIH4004 PLYMOUTH-CANTON HOCKEY ASSOCIATION

| BOYS & GIRLS_8 & UNDER | | | | 2 AND 2 CHALLENGE | | | |
|------------------------|-----|----|----|-------------------|----------|------------|------------|
| 14-15 15-16 16-17 | | | | 16-17 GOAL | VS. GOAL | VS. ACTUAL | 17-18 GOAL |
| TOTAL | 105 | 87 | 64 | 91 | (27) | (23) | 68 |
| NEW | 85 | 37 | 30 | 39 | (9) | (7) | 32 |
| RETAINED | 20 | 50 | 34 | 52 | (18) | (16) | 36 |
| LOST | 26 | 34 | 39 | | | | |

| BOYS_8 & UNDE | BOYS_8 & UNDER | | | | GIRLS_8 & UNDER | | | | |
|------------------------|----------------|-------|-------|----------|-----------------|-------|-------|--|--|
| | 14-15 | 15-16 | 16-17 | | 14-15 | 15-16 | 16-17 | | |
| TOTAL | 100 | 80 | 59 | TOTAL | 5 | 7 | 5 | | |
| NEW | 80 | 31 | 28 | NEW | 5 | 6 | 2 | | |
| RETAINED | 20 | 49 | 31 | RETAINED | 0 | 1 | 3 | | |
| LOST | 25 | 32 | 37 | LOST | 1 | 2 | 2 | | |
| RATIO BOYS TO GIRLS | | | 92.2% | | | | 7.8% | | |

MIH8514 POLAR BEAR YOUTH HOCKEY

| BOYS & GIRLS_8 | & UNDER | | | 2 AND 2 CHALLENGE | | | |
|-------------------|---------|----|----|-------------------|----------|------------|------------|
| 14-15 15-16 16-17 | | | | 16-17 GOAL | VS. GOAL | VS. ACTUAL | 17-18 GOAL |
| TOTAL | 33 | 34 | 30 | 38 | (8) | (4) | 34 |
| NEW | 3 | 11 | 9 | 13 | (4) | (2) | 11 |
| RETAINED | 30 | 23 | 21 | 25 | (4) | (2) | 23 |
| LOST | 9 | 6 | 3 | | | | |

| BOYS_8 & UNDE | R | | | GIRLS_8 & UNDER | | | | |
|------------------------|-------|-------|-------|-----------------|-------|-------|-------|--|
| | 14-15 | 15-16 | 16-17 | | 14-15 | 15-16 | 16-17 | |
| TOTAL | 28 | 29 | 24 | TOTAL | 5 | 5 | 6 | |
| NEW | 2 | 10 | 5 | NEW | 1 | 1 | 4 | |
| RETAINED | 26 | 19 | 19 | RETAINED | 4 | 4 | 2 | |
| LOST | 9 | 5 | 1 | LOST | 0 | 1 | 2 | |
| RATIO BOYS TO GIRLS | | | 80.0% | | | | 20.0% | |



MIH5531 PORT HURON MINOR HOCKEY ASSOCIATION

| BOYS & GIRLS_8 | & UNDER | | | 2 AND 2 CHALLENGE | | | | | | | |
|----------------|-------------------|-----|-----|-------------------|----------|------------|------------|--|--|--|--|
| | 14-15 15-16 16-17 | | | | VS. GOAL | VS. ACTUAL | 17-18 GOAL | | | | |
| TOTAL | 53 | 100 | 206 | 104 | 102 | 106 | 210 | | | | |
| NEW | 28 | 63 | 147 | 65 | 82 | 84 | 149 | | | | |
| RETAINED | 25 | 37 | 59 | 39 | 20 | 22 | 61 | | | | |
| LOST | 13 | 12 | 55 | | | | | | | | |

| BOYS_8 & UNDE | BOYS_8 & UNDER | | | | GIRLS_8 & UNDER | | | | |
|---------------|----------------|-------|-------|----------|-----------------|-------|-------|--|--|
| | 14-15 | 15-16 | 16-17 | | 14-15 | 15-16 | 16-17 | | |
| TOTAL | 44 | 87 | 164 | TOTAL | 9 | 13 | 42 | | |
| NEW | 24 | 54 | 112 | NEW | 4 | 9 | 35 | | |
| RETAINED | 20 | 33 | 52 | RETAINED | 5 | 4 | 7 | | |
| LOST | 12 | 9 | 49 | LOST | 1 | 3 | 6 | | |
| RATIO BOYS | | | | | | | | | |
| TO GIRLS | | | 79.6% | | | | 20.4% | | |

MIH4012 REDFORD TOWNSHIP HOCKEY

| BOYS & GIRLS_8 & UNDER | | | | 2 AND 2 CHALLENGE | | | |
|------------------------|-------------------|----|---|-------------------|----------|------------|------------|
| | 14-15 15-16 16-17 | | | | VS. GOAL | VS. ACTUAL | 17-18 GOAL |
| TOTAL | 0 | 17 | 6 | 21 | (15) | (11) | 10 |
| NEW | 0 | 16 | 1 | 18 | (17) | (15) | 3 |
| RETAINED | 0 | 1 | 5 | 3 | 2 | 4 | 7 |
| LOST | 0 | 1 | 2 | | | | |

| BOYS_8 & UNDE | R | | | GIRLS_8 & UNDER | | | | |
|------------------------|-------|-------|--------|-----------------|-------|-------|-------|--|
| | 14-15 | 15-16 | 16-17 | | 14-15 | 15-16 | 16-17 | |
| TOTAL | 0 | 15 | 6 | TOTAL | 0 | 2 | 0 | |
| NEW | 0 | 14 | 1 | NEW | 0 | 2 | 0 | |
| RETAINED | 0 | 1 | 5 | RETAINED | 0 | 0 | 0 | |
| LOST | 0 | 1 | 2 | LOST | 0 | 0 | 0 | |
| RATIO BOYS TO GIRLS | | | 100.0% | | | | 0.0% | |

MIH6683 ROCKFORD HOCKEY ASSOCIATION

| BOYS & GIRLS_8 | & UNDER | | | 2 AND 2 CHALLENGE | | | |
|-------------------|---------|----|----|-------------------|----------|------------|------------|
| 14-15 15-16 16-17 | | | | 16-17 GOAL | VS. GOAL | VS. ACTUAL | 17-18 GOAL |
| TOTAL | 84 | 84 | 87 | 88 | (1) | 3 | 91 |
| NEW | 51 | 44 | 45 | 46 | (1) | 1 | 47 |
| RETAINED | 33 | 40 | 42 | 42 | 0 | 2 | 44 |
| LOST | 21 | 29 | 29 | | | | |

| BOYS_8 & UNDE | BOYS_8 & UNDER | | | | GIRLS_8 & UNDER | | | | |
|---------------|----------------|-------|-------|----------|-----------------|-------|-------|--|--|
| | 14-15 | 15-16 | 16-17 | | 14-15 | 15-16 | 16-17 | | |
| TOTAL | 79 | 77 | 79 | TOTAL | 5 | 7 | 8 | | |
| NEW | 47 | 40 | 38 | NEW | 4 | 4 | 7 | | |
| RETAINED | 32 | 37 | 41 | RETAINED | 1 | 3 | 1 | | |
| LOST | 17 | 27 | 24 | LOST | 4 | 2 | 5 | | |
| RATIO BOYS | | | | | | | | | |
| TO GIRLS | | | 90.8% | | | | 9.2% | | |



MIH3570 ROYAL OAK HOCKEY ASSOCIATION

| 1411113370 | NOTAL DAN HOCKET ADDICATION | | | | | | | | | |
|----------------|-----------------------------|-------|-------|-------------------|----------|------------|------------|--|--|--|
| BOYS & GIRLS_8 | & UNDER | | | 2 AND 2 CHALLENGE | | | | | | |
| | 14-15 | 15-16 | 16-17 | 16-17 GOAL | VS. GOAL | VS. ACTUAL | 17-18 GOAL | | | |
| TOTAL | 100 | 85 | 99 | 89 | 10 | 14 | 103 | | | |
| NEW | 55 | 44 | 55 | 46 | 9 | 11 | 57 | | | |
| RETAINED | 45 | 41 | 44 | 43 | 1 | 3 | 46 | | | |
| LOST | 33 | 31 | 19 | | | | | | | |

| BOYS_8 & UNDE | R | | | GIRLS_8 & UNDER | | | | |
|------------------------|-------|-------|-------|-----------------|-------|-------|-------|--|
| | 14-15 | 15-16 | 16-17 | | 14-15 | 15-16 | 16-17 | |
| TOTAL | 89 | 80 | 89 | TOTAL | 11 | 5 | 10 | |
| NEW | 49 | 43 | 49 | NEW | 6 | 1 | 6 | |
| RETAINED | 40 | 37 | 40 | RETAINED | 5 | 4 | 4 | |
| LOST | 29 | 25 | 19 | LOST | 4 | 6 | 0 | |
| RATIO BOYS TO GIRLS | | | 89.9% | | | | 10.1% | |

MIH5530 SANILAC COUNTY HOCKEY ASSOCIATION

| BOYS & GIRLS_8 | & UNDER | | | 2 AND 2 CHALLENGE | | | |
|----------------|---------|-------|-------|-------------------|----------|------------|------------|
| | 14-15 | 15-16 | 16-17 | 16-17 GOAL | VS. GOAL | VS. ACTUAL | 17-18 GOAL |
| TOTAL | 78 | 77 | 82 | 81 | 1 | 5 | 86 |
| NEW | 33 | 27 | 31 | 29 | 2 | 4 | 33 |
| RETAINED | 45 | 50 | 51 | 52 | (1) | 1 | 53 |
| LOST | 23 | 14 | 12 | | | | |

| BOYS_8 & UNDE | R | | | GIRLS_8 & UNDER | | | | |
|------------------------|-------|-------|-------|-----------------|-------|-------|-------|--|
| | 14-15 | 15-16 | 16-17 | | 14-15 | 15-16 | 16-17 | |
| TOTAL | 64 | 62 | 66 | TOTAL | 14 | 15 | 16 | |
| NEW | 25 | 20 | 24 | NEW | 8 | 7 | 7 | |
| RETAINED | 39 | 42 | 42 | RETAINED | 6 | 8 | 9 | |
| LOST | 18 | 12 | 11 | LOST | 5 | 2 | 1 | |
| RATIO BOYS TO GIRLS | | | 80.5% | | | | 19.5% | |

MIH7501 SOO MICHIGAN HOCKEY ASSOCIATION

| BOYS & GIRLS_8 | & UNDER | | | 2 AND 2 CHALLENGE | | | |
|----------------|-------------------|-----|-----|-------------------|----------|------------|------------|
| | 14-15 15-16 16-17 | | | | VS. GOAL | VS. ACTUAL | 17-18 GOAL |
| TOTAL | 133 | 139 | 121 | 143 | (22) | (18) | 125 |
| NEW | 36 | 64 | 38 | 66 | (28) | (26) | 40 |
| RETAINED | 97 | 75 | 83 | 77 | 6 | 8 | 85 |
| LOST | 32 | 32 | 41 | | | | |

| BOYS_8 & UNDE | R | | | GIRLS_8 & UNDER | | | | |
|---------------|-------|-------|-------|-----------------|-------|-------|-------|--|
| | 14-15 | 15-16 | 16-17 | | 14-15 | 15-16 | 16-17 | |
| TOTAL | 123 | 130 | 114 | TOTAL | 10 | 9 | 7 | |
| NEW | 33 | 57 | 35 | NEW | 3 | 7 | 3 | |
| RETAINED | 90 | 73 | 79 | RETAINED | 7 | 2 | 4 | |
| LOST | 23 | 29 | 35 | LOST | 9 | 3 | 6 | |
| RATIO BOYS | | | | | | | | |
| TO GIRLS | | | 94.2% | | | | 5.8% | |



MIH3305 ST CLAIR SHORES YOUTH

| BOYS & GIRLS_8 | & UNDER | | | 2 AND 2 CHALLENGE | | | | | | | |
|----------------|---------|-------|-------|-------------------|----------|------------|------------|--|--|--|--|
| | 14-15 | 15-16 | 16-17 | 16-17 GOAL | VS. GOAL | VS. ACTUAL | 17-18 GOAL | | | | |
| TOTAL | 108 | 101 | 89 | 105 | (16) | (12) | 93 | | | | |
| NEW | 46 | 48 | 45 | 50 | (5) | (3) | 47 | | | | |
| RETAINED | 62 | 53 | 44 | 55 | (11) | (9) | 46 | | | | |
| LOST | 23 | 25 | 34 | | | | | | | | |

| BOYS_8 & UNDE | BOYS_8 & UNDER | | | | GIRLS_8 & UNDER | | | | |
|------------------------|----------------|-------|-------|----------|-----------------|-------|-------|--|--|
| | 14-15 | 15-16 | 16-17 | | 14-15 | 15-16 | 16-17 | | |
| TOTAL | 95 | 94 | 75 | TOTAL | 13 | 7 | 14 | | |
| NEW | 39 | 45 | 38 | NEW | 7 | 3 | 7 | | |
| RETAINED | 56 | 49 | 37 | RETAINED | 6 | 4 | 7 | | |
| LOST | 21 | 22 | 31 | LOST | 2 | 3 | 3 | | |
| RATIO BOYS TO GIRLS | | | 84.3% | | | | 15.7% | | |

MIH7503 ST IGNACE HOCKEY ASSOCIATION

| BOYS & GIRLS_8 | & UNDER | | | 2 AND 2 CHALLENGE | | | |
|----------------|---------|-------|-------|-------------------|----------|------------|------------|
| | 14-15 | 15-16 | 16-17 | 16-17 GOAL | VS. GOAL | VS. ACTUAL | 17-18 GOAL |
| TOTAL | 12 | 8 | 13 | 12 | 1 | 5 | 17 |
| NEW | 8 | 5 | 10 | 7 | 3 | 5 | 12 |
| RETAINED | 4 | 3 | 3 | 5 | (2) | 0 | 5 |
| LOST | 10 | 3 | 1 | | | | |

| BOYS_8 & UNDER | | | | GIRLS_8 & UNDER | | | | |
|----------------|------------------|----------------------------|---|---|---|---|--|--|
| 14-15 | 15-16 | 16-17 | | 14-15 | 15-16 | 16-17 | | |
| 12 | 7 | 11 | TOTAL | 0 | 1 | 2 | | |
| 8 | 4 | 8 | NEW | 0 | 1 | 2 | | |
| 4 | 3 | 3 | RETAINED | 0 | 0 | 0 | | |
| 9 | 3 | 1 | LOST | 1 | 0 | 0 | | |
| | | 84.6% | | | | 15.4% | | |
| | 14-15 12 8 | 14-15 15-16 12 7 8 4 | 14-15 15-16 16-17 12 7 11 8 4 8 | 14-15 15-16 16-17 12 7 11 TOTAL 8 4 8 NEW 4 3 3 RETAINED 9 3 1 LOST | 14-15 15-16 16-17 14-15 12 7 11 TOTAL 0 8 4 8 NEW 0 4 3 3 RETAINED 0 9 3 1 LOST 1 | 14-15 15-16 16-17 14-15 15-16 12 7 11 TOTAL 0 1 8 4 8 NEW 0 1 4 3 3 RETAINED 0 0 9 3 1 LOST 1 0 | | |

MIH3077 SUBURBAN HOCKEY GROUP - ROCHESTER

| BOYS & GIRLS_8 | & UNDER | | | 2 AND 2 CHALLENGE | | | | | | | |
|----------------|---------|-------|-------|-------------------|----------|------------|------------|--|--|--|--|
| | 14-15 | 15-16 | 16-17 | 16-17 GOAL | VS. GOAL | VS. ACTUAL | 17-18 GOAL | | | | |
| TOTAL | 190 | 192 | 188 | 196 | (8) | (4) | 192 | | | | |
| NEW | 105 | 86 | 93 | 88 | 5 | 7 | 95 | | | | |
| RETAINED | 85 | 106 | 95 | 108 | (13) | (11) | 97 | | | | |
| LOST | 59 | 46 | 55 | | | | | | | | |

| BOYS_8 & UNDE | BOYS_8 & UNDER | | | | GIRLS_8 & UNDER | | | | |
|---------------|----------------|-------|-------|----------|-----------------|-------|-------|--|--|
| | 14-15 | 15-16 | 16-17 | | 14-15 | 15-16 | 16-17 | | |
| TOTAL | 180 | 181 | 178 | TOTAL | 10 | 11 | 10 | | |
| NEW | 99 | 79 | 90 | NEW | 6 | 7 | 3 | | |
| RETAINED | 81 | 102 | 88 | RETAINED | 4 | 4 | 7 | | |
| LOST | 57 | 43 | 51 | LOST | 2 | 3 | 4 | | |
| RATIO BOYS | | | | | | | | | |
| TO GIRLS | | | 94.7% | | | | 5.3% | | |



MIH3008 SUBURBAN ICE MACOMB

| BOYS & GIRLS_8 & UNDER | | | | 2 AND 2 CHALLENGE | | | |
|------------------------|-------|-------|-------|-------------------|----------|------------|------------|
| | 14-15 | 15-16 | 16-17 | 16-17 GOAL | VS. GOAL | VS. ACTUAL | 17-18 GOAL |
| TOTAL | 82 | 90 | 112 | 94 | 18 | 22 | 116 |
| NEW | 45 | 56 | 78 | 58 | 20 | 22 | 80 |
| RETAINED | 37 | 34 | 34 | 36 | (2) | 0 | 36 |
| LOST | 42 | 47 | 33 | | | | |

| BOYS_8 & UNDE | BOYS_8 & UNDER | | | | GIRLS_8 & UNDER | | | | |
|---------------|----------------|-------|-------|----------|-----------------|-------|-------|--|--|
| | 14-15 | 15-16 | 16-17 | | 14-15 | 15-16 | 16-17 | | |
| TOTAL | 78 | 89 | 106 | TOTAL | 4 | 1 | 6 | | |
| NEW | 43 | 55 | 72 | NEW | 2 | 1 | 6 | | |
| RETAINED | 35 | 34 | 34 | RETAINED | 2 | 0 | 0 | | |
| LOST | 37 | 43 | 33 | LOST | 5 | 4 | 0 | | |
| RATIO BOYS | | | | | | | | | |
| TO GIRLS | | | 94.6% | | | | 5.4% | | |

MIH8007 TAHQUAMENON AREA HOCKEY

| BOYS & GIRLS_8 | BOYS & GIRLS_8 & UNDER | | | | 2 AND 2 CHALLENGE | | | | |
|-------------------|------------------------|----|----|------------|-------------------|------------|------------|--|--|
| 14-15 15-16 16-17 | | | | 16-17 GOAL | VS. GOAL | VS. ACTUAL | 17-18 GOAL | | |
| TOTAL | 32 | 25 | 26 | 29 | (3) | 1 | 30 | | |
| NEW | 15 | 6 | 8 | 8 | 0 | 2 | 10 | | |
| RETAINED | 17 | 19 | 18 | 21 | (3) | (1) | 20 | | |
| LOST | 5 | 6 | 2 | | | | | | |

| BOYS_8 & UNDE | BOYS_8 & UNDER | | | | GIRLS_8 & UNDER | | | | |
|---------------|----------------|-------|-------|----------|-----------------|-------|-------|--|--|
| | 14-15 | 15-16 | 16-17 | | 14-15 | 15-16 | 16-17 | | |
| TOTAL | 28 | 24 | 25 | TOTAL | 4 | 1 | 1 | | |
| NEW | 12 | 6 | 8 | NEW | 3 | 0 | 0 | | |
| RETAINED | 16 | 18 | 17 | RETAINED | 1 | 1 | 1 | | |
| LOST | 3 | 4 | 2 | LOST | 2 | 2 | 0 | | |
| RATIO BOYS | | | | | | | | | |
| TO GIRLS | | | 96.2% | | | | 3.8% | | |

MIH2008 TRENTON HOCKEY ASSOCIATION

| BOYS & GIRLS_8 & UNDER | | | | 2 AND 2 CHALLENGE | | | |
|------------------------|----|----|-----|-------------------|----------|------------|------------|
| 14-15 15-16 16-17 | | | | 16-17 GOAL | VS. GOAL | VS. ACTUAL | 17-18 GOAL |
| TOTAL | 67 | 72 | 101 | 76 | 25 | 29 | 105 |
| NEW | 37 | 38 | 73 | 40 | 33 | 35 | 75 |
| RETAINED | 30 | 34 | 28 | 36 | (8) | (6) | 30 |
| LOST | 20 | 48 | 29 | | | | |

| BOYS_8 & UNDE | BOYS_8 & UNDER | | | | GIRLS_8 & UNDER | | | | |
|------------------------|----------------|-------|-------|----------|-----------------|-------|-------|--|--|
| | 14-15 | 15-16 | 16-17 | | 14-15 | 15-16 | 16-17 | | |
| TOTAL | 64 | 67 | 94 | TOTAL | 3 | 5 | 7 | | |
| NEW | 36 | 37 | 68 | NEW | 1 | 1 | 5 | | |
| RETAINED | 28 | 30 | 26 | RETAINED | 2 | 4 | 2 | | |
| LOST | 19 | 43 | 27 | LOST | 1 | 5 | 2 | | |
| RATIO BOYS TO GIRLS | | | 93.1% | | | | 6.9% | | |



MIH3574 TROY HOCKEY ASSOCIATION

| BOYS & GIRLS_8 & UNDER | | | | 2 AND 2 CHALLENGE | | | |
|------------------------|-------------------|----|----|-------------------|----------|------------|------------|
| | 14-15 15-16 16-17 | | | | VS. GOAL | VS. ACTUAL | 17-18 GOAL |
| TOTAL | 97 | 79 | 69 | 83 | (14) | (10) | 73 |
| NEW | 39 | 51 | 46 | 53 | (7) | (5) | 48 |
| RETAINED | 58 | 28 | 23 | 30 | (7) | (5) | 25 |
| LOST | 24 | 30 | 23 | | | | |

| BOYS_8 & UNDE | BOYS_8 & UNDER | | | | GIRLS_8 & UNDER | | | | |
|---------------|----------------|-------|-------|----------|-----------------|-------|-------|--|--|
| | 14-15 | 15-16 | 16-17 | | 14-15 | 15-16 | 16-17 | | |
| TOTAL | 86 | 68 | 65 | TOTAL | 11 | 11 | 4 | | |
| NEW | 35 | 44 | 44 | NEW | 4 | 7 | 2 | | |
| RETAINED | 51 | 24 | 21 | RETAINED | 7 | 4 | 2 | | |
| LOST | 20 | 30 | 22 | LOST | 4 | 0 | 1 | | |
| RATIO BOYS | | | | | | | | | |
| TO GIRLS | | | 94.2% | | | | 5.8% | | |

MIH4009 USA HOCKEY CLUB OF MICHIGAN

| BOYS & GIRLS_8 & UNDER | | | | 2 AND 2 CHALLENGE | | | |
|------------------------|----|----|----|-------------------|----------|------------|------------|
| 14-15 15-16 16-17 | | | | 16-17 GOAL | VS. GOAL | VS. ACTUAL | 17-18 GOAL |
| TOTAL | 43 | 46 | 79 | 50 | 29 | 33 | 83 |
| NEW | 27 | 33 | 66 | 35 | 31 | 33 | 68 |
| RETAINED | 16 | 13 | 13 | 15 | (2) | 0 | 15 |
| LOST | 39 | 5 | 10 | | | | |

| BOYS_8 & UNDE | R | | | GIRLS_8 & UNDER | | | | |
|------------------------|-------|-------|-------|-----------------|-------|-------|-------|--|
| | 14-15 | 15-16 | 16-17 | | 14-15 | 15-16 | 16-17 | |
| TOTAL | 33 | 34 | 73 | TOTAL | 10 | 12 | 6 | |
| NEW | 20 | 25 | 62 | NEW | 7 | 8 | 4 | |
| RETAINED | 13 | 9 | 11 | RETAINED | 3 | 4 | 2 | |
| LOST | 38 | 4 | 7 | LOST | 1 | 1 | 3 | |
| RATIO BOYS TO GIRLS | | | 92.4% | | | | 7.6% | |

MIH2017 WESTLAND HOCKEY ASSOCIATION

| BOYS & GIRLS_8 | & UNDER | | | 2 AND 2 CHALLENGE | | | |
|----------------|---------|-------|-------|-------------------|----------|------------|------------|
| | 14-15 | 15-16 | 16-17 | 16-17 GOAL | VS. GOAL | VS. ACTUAL | 17-18 GOAL |
| TOTAL | 75 | 72 | 56 | 76 | (20) | (16) | 60 |
| NEW | 49 | 30 | 30 | 32 | (2) | 0 | 32 |
| RETAINED | 26 | 42 | 26 | 44 | (18) | (16) | 28 |
| LOST | 19 | 26 | 38 | | | | |

| BOYS_8 & UNDE | BOYS_8 & UNDER | | | | GIRLS_8 & UNDER | | | | |
|---------------|----------------|-------|-------|----------|-----------------|-------|-------|--|--|
| | 14-15 | 15-16 | 16-17 | | 14-15 | 15-16 | 16-17 | | |
| TOTAL | 66 | 61 | 50 | TOTAL | 9 | 11 | 6 | | |
| NEW | 42 | 25 | 28 | NEW | 7 | 5 | 2 | | |
| RETAINED | 24 | 36 | 22 | RETAINED | 2 | 6 | 4 | | |
| LOST | 18 | 24 | 32 | LOST | 1 | 2 | 6 | | |
| RATIO BOYS | | | | | | | | | |
| TO GIRLS | | | 89.3% | | | | 10.7% | | |



MIH6664 WEST SHORE AMATEUR HOCKEY ASSOCIATION

| BOYS & GIRLS_8 | & UNDER | | | 2 AND 2 CHALLENGE | | | |
|----------------|-------------------|----|----|-------------------|----------|------------|------------|
| | 14-15 15-16 16-17 | | | | VS. GOAL | VS. ACTUAL | 17-18 GOAL |
| TOTAL | 25 | 33 | 26 | 37 | (11) | (7) | 30 |
| NEW | 15 | 21 | 12 | 23 | (11) | (9) | 14 |
| RETAINED | 10 | 12 | 14 | 14 | 0 | 2 | 16 |
| LOST | 1 | 8 | 8 | | | | |

| BOYS_8 & UNDER | | | | GIRLS_8 & UNDER | | | |
|----------------|-------|-------|-------|-----------------|-------|-------|-------|
| | 14-15 | 15-16 | 16-17 | | 14-15 | 15-16 | 16-17 |
| TOTAL | 23 | 31 | 23 | TOTAL | 2 | 2 | 3 |
| NEW | 14 | 21 | 10 | NEW | 1 | 0 | 2 |
| RETAINED | 9 | 10 | 13 | RETAINED | 1 | 2 | 1 |
| LOST | 0 | 8 | 8 | LOST | 1 | 0 | 0 |
| RATIO BOYS | | | | | | | |
| TO GIRLS | | | 88.5% | | | | 11.5% |

MIH2010 WYANDOTTE WARRIORS HOCKEY ASSOCIATION

| BOYS & GIRLS_8 & UNDER | | | | 2 AND 2 CHALLENGE | | | |
|------------------------|-------|-------|-------|-------------------|----------|------------|------------|
| | 14-15 | 15-16 | 16-17 | 16-17 GOAL | VS. GOAL | VS. ACTUAL | 17-18 GOAL |
| TOTAL | 52 | 64 | 60 | 68 | (8) | (4) | 64 |
| NEW | 43 | 42 | 24 | 44 | (20) | (18) | 26 |
| RETAINED | 9 | 22 | 36 | 24 | 12 | 14 | 38 |
| LOST | 1 | 17 | 21 | | | | |

| BOYS_8 & UNDER | | | | GIRLS_8 & UNDER | | | |
|----------------|-------|-------|-------|-----------------|-------|-------|-------|
| | 14-15 | 15-16 | 16-17 | | 14-15 | 15-16 | 16-17 |
| TOTAL | 49 | 59 | 52 | TOTAL | 3 | 5 | 8 |
| NEW | 41 | 39 | 17 | NEW | 2 | 3 | 7 |
| RETAINED | 8 | 20 | 35 | RETAINED | 1 | 2 | 1 |
| LOST | 1 | 16 | 20 | LOST | 0 | 1 | 1 |
| RATIO BOYS | | | | | | | |
| TO GIRLS | | | 86.7% | | | | 13.3% |