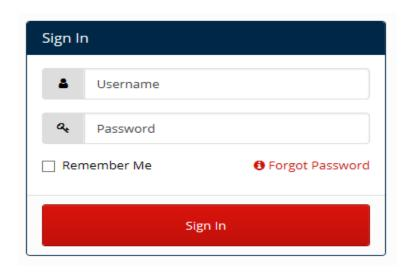
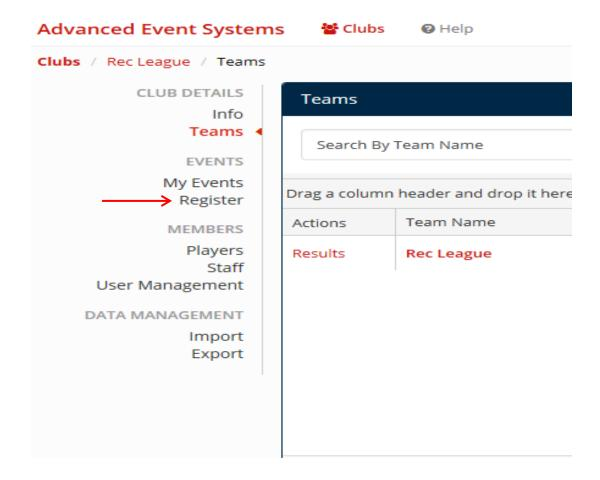
Registering for a Tournament

1/ Go to AES using www.advancedeventsystems.com

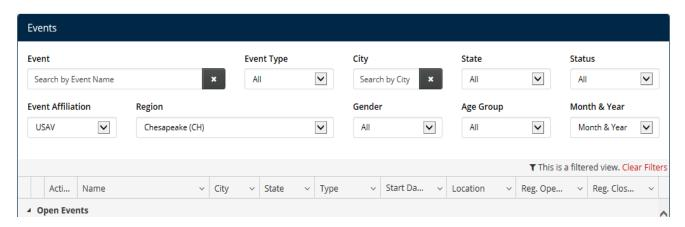
- Select "Sign In" on the top right hand corner of the events page
- Enter the created username and password
- Click on Sign In



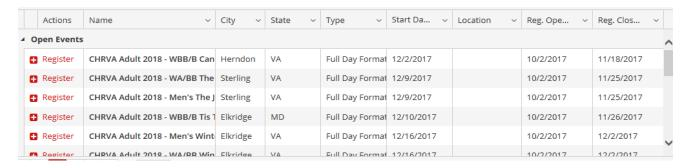
2/ On the Teams tab, select the "Register" link on the left side menu under the Events section:



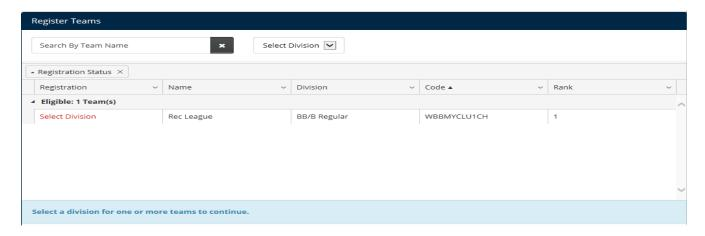
3/ On the Events page, utilize the filters to search for region tournaments if not displayed by default:



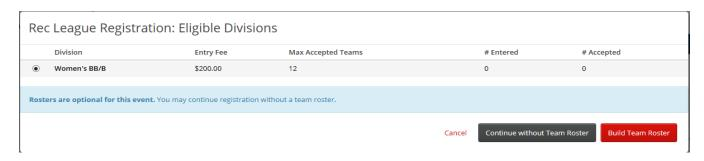
4/ A listing of Open Events will be displayed. Select the red "Register" link to the left of the tournament you would like to register for:



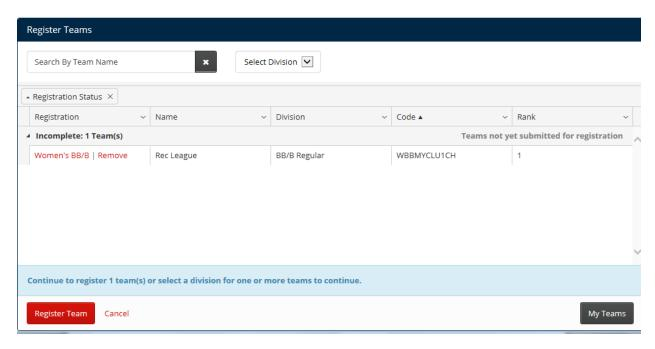
5/ Click on the red "Select Division" link next to the eligible teams on the Register teams screen:



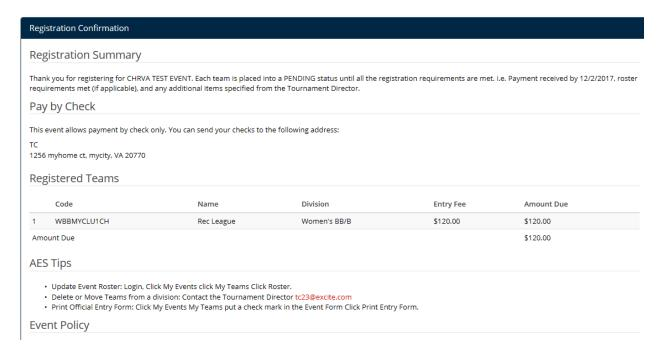
Select the radio button next to the Division and then click on the "Continue without Team Roster" button:



6/ Click on the red "Register Team" button to continue with the registration:



7/ The registration summary page will be seen with information about the tournament and payment methods (a registration confirmation email showing the summary will be sent to the team representative as well):



a. If paying by check, see the "Pay by Check" section for details where to send payment to the host:

Pay by Check

This event allows payment by check only. You can send your checks to the following address:

TC

1256 myhome ct, mycity, VA 20770

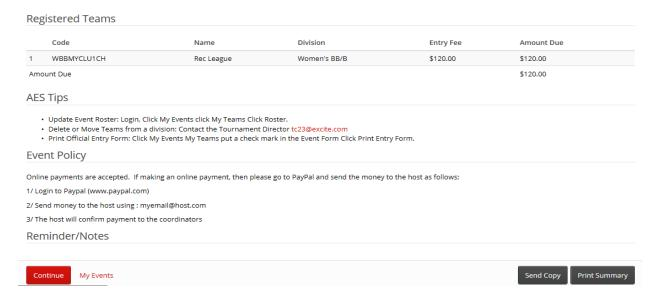
b. If making an online payment, see the "Event Policy" section for details on how to send payments to the host:

Event Policy

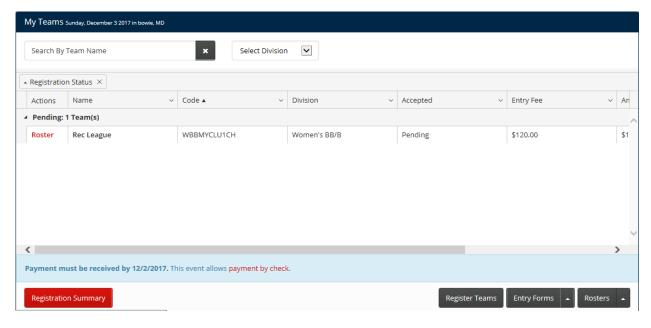
Online payments are accepted. If making an online payment, then please go to PayPal and send the money to the host as follows:

- 1/ Login to Paypal (www.paypal.com)
- 2/ Send money to the host using: myemail@host.com
- 3/ The host will confirm payment to the coordinators

8/ Scroll down and click on the red "Continue" button:



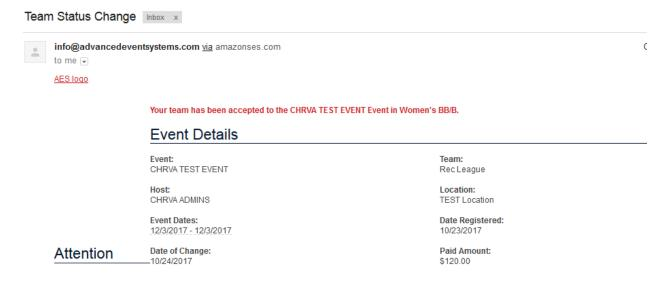
9/ The My Teams summary will be seen showing the status of the registered teams:



10/ If additional teams need to be registered for the same event, click on the "Register Teams" button. If registering for another event, proceed to step 2 and click on the "Register" link on the left side menu.

11/ Proceed with submitting payment for the tournament either via check or online as detailed in step 7a and b.

- 12/ Forward your Paypal receipt to the division coordinator so they can mark your team as paid. Your team will not be accepted into a tournament until they receive confirmation of your payment.
- 14/ An email will be sent to the team representative when the status of your team has been updated and also once teams have been accepted into the tournament. See emails from info@advancedeventsystems.com:



15/ If your team would like to withdraw from a tournament, you will need to send an email to the Adult Coordinators indicating your intention to withdraw. For Women's tournaments (all levels), please email Joan Ryan at joan.ryan@chrva.org. For Men's tournaments, please email Ayal Ciobotaru at ayal.ciobotaru@chrva.org.