2014-2015 8 & Under Membership Report





TABLE OF CONTENTS

Background	Page 1
National Analysis	Page 2
Connecticut Analysis	Pages 3-4
2 and 2 Challenge	Pages 5-6
Connecticut's 2014-15 Association Performance	Pages 7-8
Local Association Analysis	Pages 9-21
Program Services Contact for Affiliate M	ike Lukken
(719) 538-1115/ mikel@usa	hockey.org







This report focuses on the foundation of USA Hockey's player base – the 8 & under age category. It examines the entry-level age group both at the National and Affiliate level for the past five seasons, as well as the past three seasons at the association level. The objective is to help all levels of USA Hockey's structure understand their past performance and create achievable growth goals for the 2015-16 season.

Recently, concentrated growth efforts in the 8 & under age category have produced positive results:

- 8 & under participation saw an increase for the second year in a row and four out of the last five seasons
- During the 2014-15 season there were 105,925 players; the 2nd highest total in USA Hockey history

To continue increasing participation, USA Hockey's efforts remain focused on these key initiatives:

- Attracting new players each season
- Retaining players from one season to the next

By increasing the number of players at the 8 & under age level, associations are positively impacting growth at the older age levels. The table below demonstrates that recent growth at the 8 & under age level is improving the larger 9 to 14 age groups, thus supplementing long-term growth.

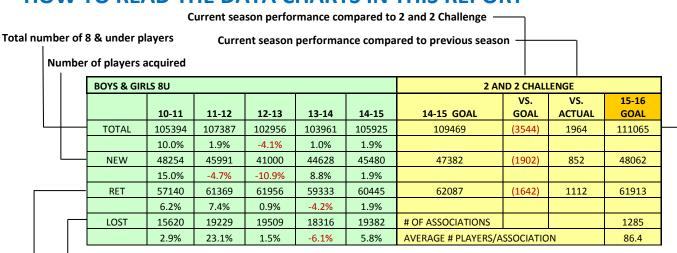
TOTAL BOYS & GIRLS HOCKEY PARTICIPATION: AGES 9 THROUGH 14

	2010-11	2011-12	2012-13	2013-14	2014-15
Participants	171,826	174,884	175,867	177,906	181,107
% increase	1.7%	1.8%	0.6%	1.2%	1.8%

Putting growth initiatives into action requires a coordinated effort between USA Hockey national staff and local youth hockey volunteers. In an effort to work more closely with local associations, USA Hockey has instituted the 2 and 2 Challenge. The 2 and 2 Challenge, further explained on page 5, is a comprehensive program that utilizes existing national growth programs, resources, and tools to help youth hockey leaders grow participation with their local associations. To achieve these growth goals, the 2 and 2 Challenge asks participating associations to add two new players and retain two additional players than the previous season's total.

Combining established growth initiatives with USA Hockey's American Development Model will ensure greater skill development and increased participation.

HOW TO READ THE DATA CHARTS IN THIS REPORT



Number of players that left youth hockey

2 and 2 Challenge goals for the upcoming season, see pages 6 & 7 for more information



2014-15 KEY TAKEAWAYS—NATIONAL

Total

- In 2014-15, the total number of players ages 8 & under increased by 1,964 (1.9%) to 105,925.
- With this increase, the 2014-15 season represents the 2nd largest total of players at the 8 & under level in USA Hockey history.

Acquisition

- New players increased from 44,628 to 45,480 in 2014-15, an addition of 852 (1.9%).
- This is the second consecutive season of growth in new players.

Retention

• Retained players increased by 1,112 (1.9%) to a total of 60,445.

NATIONAL BOYS AND GIRLS 8U

	10-11	11-12	12-13	13-14	14-15
TOTAL	105394	107387	102956	103961	105925
%	10.0%	1.9%	-4.1%	1.0%	1.9%
NEW	48254	45991	41000	44628	45480
%	15.0%	-4.7%	-10.9%	8.8%	1.9%
RET	57140	61396	61956	59333	60445
%	6.2%	7.4%	0.9%	-4.2%	1.9%
LOST	15620	19229	19509	18316	19382
%	2.9%	23.1%	1.5%	-6.1%	5.8%

NATIONAL BOYS 8U

	10-11	11-12	12-13	13-14	14-15
TOTAL	89907	91199	87805	88168	89386
%	9.7%	1.4%	-3.7%	0.4%	1.4%
NEW	40058	37875	33917	36744	37184
%	15.0%	-5.4%	-10.5%	8.3%	1.2%
RET	49849	53324	53888	51424	52202
%	5.7%	7.0%	1.1%	-4.6%	1.5%
LOST	12350	15149	15308	14559	15304
%	3.5%	22.7%	1.0%	-4.9%	5.1%

NATIONAL GIRLS 8U

	10-11	11-12	12-13	13-14	14-15
TOTAL	15487	16188	15152	15794	16539
%	-1.9%	4.5%	-6.4%	4.2%	4.7%
NEW	8197	8116	7085	7887	8299
%	3.9%	-1.0%	-12.7%	11.3%	5.2%
RET	7290	8072	8067	7907	8240
%	-7.8%	10.7%	-0.1%	-2.0%	4.2%
LOST	3272	4081	4201	3759	4082
%	-13.0%	24.7%	2.9%	-10.5%	8.6%



2014-15 KEY TAKEAWAYS—CONNECTICUT

Total

• The total number of players ages 8 & under in Connecticut decreased by 22 (-0.6%) to 3,567.

Acquisition

- New players decreased by 60 (-4.0%) to 1,455.
- This is the second decrease in new players in the past five seasons.

Retention

- Retained players increased by 38 (1.8%) to 2,112.
- 2,112 represent the second highest total over the previous five seasons.

CONNECTICUT BOYS AND GIRLS 8U

	10-11	11-12	12-13	13-14	14-15
TOTAL	3635	3826	3654	3589	3567
%	8.6%	5.3%	-4.5%	-1.8%	-0.6%
NEW	1697	1716	1425	1515	1455
%	5.7%	1.1%	-17.0%	6.3%	-4.0%
RETAINED	1938	2110	2229	2074	2112
%	11.3%	8.9%	5.6%	-7.0%	1.8%
LOST	632	668	687	656	661
%	-10.0%	5.7%	2.8%	-4.5%	0.8%

CONNECTICUT BOYS 8U

	10-11	11-12	12-13	13-14	14-15
TOTAL	3025	3139	3032	2936	2870
%	10.7%	3.8%	-3.4%	-3.2%	-2.2%
NEW	1390	1347	1158	1198	1101
%	9.0%	-3.1%	-14.0%	3.5%	-8.1%
RETAINED	1635	1792	1874	1738	1769
%	12.2%	9.6%	4.6%	-7.3%	1.8%
LOST	468	515	518	507	498
%	-9.7%	10.0%	0.6%	-2.1%	-1.8%

CONNECTICUT GIRLS 8U

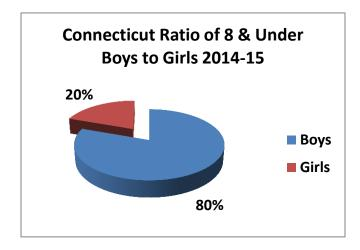
	10-11	11-12	12-13	13-14	14-15
TOTAL	610	687	622	653	697
%	-0.8%	12.6%	-9.5%	5.0%	6.7%
NEW	307	369	267	317	354
%	-7.3%	20.2%	-27.6%	18.7%	11.7%
RETAINED	303	318	355	336	343
%	6.7%	5.0%	11.6%	-5.4%	2.1%
LOST	164	153	169	149	163
%	-10.9%	-6.7%	10.5%	-11.8%	9.4%

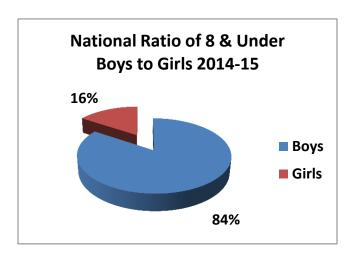


RATIO OF BOYS TO GIRLS—8 & UNDERS

Connecticut: Boys represented 80% of all 8 & under youth hockey participants, while girls represented 20%.

National: Boys represented 84% of all 8 & under youth hockey participants, while girls represented 16%.





RETENTION INCREASES WITH AGE

Youth hockey retention increases with both age and seasons accrued. While retention rates increase from 10 & under on up, the overall growth of hockey relies on acquiring more 8 & under players.

Connecticut's retention results for 2014-15 by age segment:

•	36.5% of all 4 Year Olds returned as 5 Year Olds	National Average 37.4%
•	57.2% of all 5 Year Olds returned as 6 Year Olds	National Average 55.2%
•	74.4% of all 6 Year Olds returned as 7 Year Olds	National Average 70.1%
•	79.9% of all 7 Year Olds returned as 8 Year Olds	National Average 77.2%

•	87.5% of all 10 & under returned in 2014-15	National Average 86.0%
•	90.9% of all 12 & under returned in 2014-15	National Average 91.6%
•	93.9% of all 14 & under returned in 2014-15	National Average 94.5%



2 AND 2 CHALLENGE

The 2 and 2 Challenge is a comprehensive growth program for local associations. It is a blueprint that guides youth hockey leadership through national programs and tools to reach their growth goals of acquiring two new players and retaining two additional players than the previous season's total.

To complete the 2 and 2 Challenge, associations utilize three programs that drive growth – Retention, Acquisition & Conversion.

RETENTION—Welcome Back Week September 14th - 20th

Reaching out with a personal invitation to return to youth hockey is crucial. For this program, associations coordinate phone calls inviting families back to youth hockey.



ACQUISITION—Try Hockey For Free Days November 7th & February 20th

Try Hockey events provide associations the opportunity to attract new families to the rink. Last season over 25,000 kids were introduced to youth hockey through this program.



CONVERSION—Transition Program

Children that sample youth hockey don't always become new hockey players. A low-cost, low-commitment program to easily transition families from trying hockey to participating in youth hockey programs will significantly increase the likelihood of adding more players. Examples of how this can be achieved is offering a Learn-to-Play program or mixing prospective players into existing beginner programs.



By taking advantage of these national programs, participating associations will be nationally recognized as achieving the 2 and 2 Challenge and be rewarded for their efforts.

To learn more and to accept the 2 and 2 Challenge, visit www.2and2Challenge.com or call (719) 538-1124.





2 AND 2 CHALLENGE GOALS

ASSOCIATION

The 2 and 2 Challenge goals for every association are to add two new players and retain two additional players than the previous season's 8 & under player total.

Below is an example of an association that achieved their 2 and 2 Challenge goals from this past season and their new goals for 2015-16:

Previous three seasons results —				2 and 2	Challenge	results and go	oals
BOYS & GIRLS_8 & UNDER			2 AND 2 CHALLENGE				
	12-13	13-14	14-15	14-15 GOAL	VS. GOAL	VS. ACTUAL	15-16 GOAL
TOTAL	71	64	79	68	11	15	83
NEW	37	32	42	34	8	10	44
RETAINED	34	32	37	34	3	5	39
LOST	23	25	15				

If the 2 and 2 Challenge goals are achieved again in 2015-16, this program will enjoy a 5.1% increase.

• TOTAL: 44 new + 39 retained = 83 total players

• **NEW:** 42 + 2 = 44 new players

• **RETAINED:** 37+ 2 = 39 retained players

CONNECTICUT

CONNECTICUT	2014-15 GOAL	2014-15 ACTUAL	2015-16 GOAL
TOTAL	3,741	3,567	3,719
NEW	1,591	1,455	1,531
RETAINED	2,150	2,112	2,188

Based on 38 associations that registered 5 players or more, the 2015-16 goals are:

• TOTAL: 3,567 + 152 = 3,719 (4.3%)

• **NEW:** 1,455 + 76 = **1,531 (5.2%)**

• **RETAINED:** 2,112 + 76 = **2,188 (3.6%)**

NATIONAL

NATIONAL	2014-15 GOAL	2014-15 ACTUAL	2015-16 GOAL
TOTAL	109,469	105,925	111,065
NEW	47,382	45,480	48,050
RETAINED	62,087	60,445	63,015

Based on 1,285 associations that registered 5 players or more, the 2015-16 goals are:

• TOTAL: 105,925 +5,140 = 111,065 (4.9%)

• **NEW:** 45,480 +2,570= **48,050 (5.7%)**

RETAINED: 60,445 +2,570 = **63,015 (4.3%)**



ASSOCIATIONS ACCOMPLISHING THEIR 2 AND 2 CHALLENGE GOALS

While many associations experienced growth, only CT Barons LLC, Darien Youth Hockey Association, Greater New Haven Shoreline Youth Hockey, Hamden Youth Hockey Association, Pawling Youth Hockey, Simsbury Youth Hockey Association, Wallingford Hawks Youth Hockey, Watertown Youth Hockey, and Yale Youth Hockey Association successfully met their 2 and 2 Challenge goals of growing by two for both new and retained players.

CONNECTICUT'S 2014-15 ASSOCIATION PERFORMANCE

<u>Ass</u>	<u>sociation</u>	<u>Net Growth</u>
1.	Greater New Haven Shoreline Youth Hockey	+184
2.	Simsbury Youth Hockey Association	+49
3.	Yale Youth Hockey Association	+45
4.	West Hartford Youth Hockey Association	+42
5.	CT Barons LLC	+39
6.	Northwestern Connecticut Youth Hockey	+39
7.	Avon-Canton-Farmington Youth Hockey	+29
8.	Darien Youth Hockey Association	+28
9.	Putnam Hockey Association	+23
<mark>10.</mark>	Wallingford Hawks Youth Hockey	+16
11.	Connecticut Clippers	+12
<mark>12.</mark>	Hamden Youth Hockey Association	+12
13.	Enfield Hockey Association	+10
<mark>14.</mark>	Pawling Youth Hockey	+10
<mark>15.</mark>	Watertown Youth Hockey	+7
16.	Kent Youth Hockey	+3
17.	SE Connecticut Youth Hockey-SECYH	+3
18.	Mid-Fairfield Youth Hockey Association	+2
19.	Northeast Youth Hockey	+2
20.	Connecticut Polar Bears	+1
21.	Salisbury Youth Hockey	+1
22	Connecticut Northern Lights Girls Hockey	0



23. East Haven Youth Hockey Association	0
24. New Canaan Winter Club	-2
25. Western CT Youth Hockey Association Inc.	-3
26. Greenwich Skating Club	-4
27. South Windsor Youth Hockey Association	-4
28. West Haven Youth Hockey	-5
29. E. Connecticut Youth Hockey Organization	-6
30. Greater Bridgeport Junior Hockey	-6
31. Wonderland Wizards Youth Hockey Assoc	-11
32. Greenwich Blues Hockey Association	-16
33. Central Connecticut Youth Hockey	-17
34. Middlesex County Youth Hockey	-22
35. Ridgefield Amateur Hockey Association	-29
36. Griffin Youth Hockey Association Inc.	-33
37. Stamford Youth Hockey Association Inc.	-45
38. Southern CT Youth Hockey	-51



CTH0035 AVON-CANTON-FARMINGTON YOUTH HOCKEY

BOYS & GIRLS_8 & U	INDER			2 AND 2 CHALLENGE						
12-13 13-14 14-15			14-15 GOAL	VS. GOAL	VS. ACTUAL	15-16 GOAL				
TOTAL	151	122	151	126	25	29	155			
NEW	78	51	81	53	28	30	83			
RETAINED	73	71	70	73	(3)	(1)	72			
LOST	33	37	25							

BOYS_8 & UNDER	BOYS_8 & UNDER				GIRLS_8 & UNDER				
	12-13	13-14	14-15		12-13	13-14	14-15		
TOTAL	133	110	128	TOTAL	18	12	23		
NEW	66	44	64	NEW	12	7	17		
RETAINED	67	66	64	RETAINED	6	5	6		
LOST	28	26	21	LOST	5	11	4		
RATIO BOYS TO									
GIRLS			84.8%				15.2%		

CTH0052 CENTRAL CONNECTICUT YOUTH HOCKEY

BOYS & GIRLS_8 & UNDER				2 AND 2 CHALLENGE			
12-13 13-14 14-15			14-15 GOAL	VS. GOAL	VS. ACTUAL	15-16 GOAL	
TOTAL	193	177	160	181	(21)	(17)	164
NEW	110	62	74	64	10	12	76
RETAINED	83	115	86	117	(31)	(29)	88
LOST	7	36	45				

BOYS_8 & UNDER				GIRLS_8 & UNDER				
	12-13	13-14	14-15		12-13	13-14	14-15	
TOTAL	169	155	138	TOTAL	24	22	22	
NEW	94	53	58	NEW	16	9	16	
RETAINED	75	102	80	RETAINED	8	13	6	
LOST	7	30	41	LOST	0	6	4	
RATIO BOYS TO								
GIRLS			86.3%				13.8%	

CTH0011 CONNECTICUT CLIPPERS

BOYS & GIRLS_8 & UNDER				2 AND 2 CHALLENGE				
12-13 13-14 14-15			14-15 GOAL	VS. GOAL	VS. ACTUAL	15-16 GOAL		
TOTAL	0	0	12	4	8	12	16	
NEW	0	0	12	2	10	12	14	
RETAINED	0	0	0	2	(2)	0	2	
LOST	0	0	0					

BOYS_8 & UNDER				GIRLS_8 & UNDER				
	12-13	13-14	14-15		12-13	13-14	14-15	
TOTAL	0	0	10	TOTAL	0	0	2	
NEW	0	0	10	NEW	0	0	2	
RETAINED	0	0	0	RETAINED	0	0	0	
LOST	0	0	0	LOST	0	0	0	
RATIO BOYS TO								
GIRLS			83.3%				16.7%	



CTH0075 CONNECTICUT NORTHERN LIGHTS GIRLS HOCKEY

BOYS & GIRLS_8 & UNDER				2 AND 2 CHALLENGE				
12-13 13-14 14-15			14-15 GOAL	VS. GOAL	VS. ACTUAL	15-16 GOAL		
TOTAL	16	16	16	20	(4)	0	20	
NEW	6	16	11	18	(7)	(5)	13	
RETAINED	10	0	5	2	3	5	7	
LOST	0	0	7					

BOYS_8 & UNDER	BOYS_8 & UNDER				GIRLS_8 & UNDER				
	12-13	13-14	14-15		12-13	13-14	14-15		
TOTAL	0	0	0	TOTAL	16	16	16		
NEW	0	0	0	NEW	6	16	11		
RETAINED	0	0	0	RETAINED	10	0	5		
LOST	0	0	0	LOST	0	0	7		
RATIO BOYS TO									
GIRLS			0.0%				100.0%		

CTH1026 CONNECTICUT POLAR BEARS

BOYS & GIRLS_8 & UNDER				2 AND 2 CHALLENGE			
	12-13	13-14	14-15	14-15 GOAL	VS. GOAL	VS. ACTUAL	15-16 GOAL
TOTAL	11	5	6	9	(3)	1	10
NEW	2	3	6	5	1	3	8
RETAINED	9	2	0	4	(4)	(2)	2
LOST	3	0	0				

BOYS_8 & UNDER	BOYS_8 & UNDER				GIRLS_8 & UNDER				
	12-13	13-14	14-15		12-13	13-14	14-15		
TOTAL	0	0	0	TOTAL	11	5	6		
NEW	0	0	0	NEW	2	3	6		
RETAINED	0	0	0	RETAINED	9	2	0		
LOST	0	0	0	LOST	3	0	0		
RATIO BOYS TO									
GIRLS			0.0%				100.0%		

CTH1050 CT BARONS LLC

BOYS & GIRLS_8 & UNDER				2 AND 2 CHALLENGE				
12-13 13-14 14-15				14-15 GOAL	VS. GOAL	VS. ACTUAL	15-16 GOAL	
TOTAL	0	29	68	33	35	39	72	
NEW	0	29	53	31	22	24	55	
RETAINED	0	0	15	2	13	15	17	
LOST	0	0	5					

BOYS_8 & UNDER	BOYS_8 & UNDER			GIRLS_8 & UNDER				
	12-13	13-14	14-15		12-13	13-14	14-15	
TOTAL	0	25	60	TOTAL	0	4	8	
NEW	0	25	46	NEW	0	4	7	
RETAINED	0	0	14	RETAINED	0	0	1	
LOST	0	0	3	LOST	0	0	2	
RATIO BOYS TO								
GIRLS			88.2%				11.8%	



CTH0051 DARIEN YOUTH HOCKEY ASSOCIATION

BOYS & GIRLS_8 & UNDER				2 AND 2 CHALLENGE				
12-13 13-14 14-15				14-15 GOAL	VS. GOAL	VS. ACTUAL	15-16 GOAL	
TOTAL	317	313	341	317	24	28	345	
NEW	129	145	158	147	11	13	160	
RETAINED	188	168	183	170	13	15	185	
LOST	56	64	65					

BOYS_8 & UNDER	BOYS_8 & UNDER			GIRLS_8 & UNDER				
	12-13	13-14	14-15		12-13	13-14	14-15	
TOTAL	266	268	270	TOTAL	51	45	71	
NEW	102	124	115	NEW	27	21	43	
RETAINED	164	144	155	RETAINED	24	24	28	
LOST	47	54	56	LOST	9	10	9	
RATIO BOYS TO								
GIRLS			79.2%				20.8%	

CTH1059 E CONNECTICUT YOUTH HOCKEY ORGANIZATION

BOYS & GIRLS_8 & UNDER				2 AND 2 CHALLENGE				
	12-13	13-14	14-15	14-15 GOAL	VS. GOAL	VS. ACTUAL	15-16 GOAL	
TOTAL	82	116	110	120	(10)	(6)	114	
NEW	37	54	45	56	(11)	(9)	47	
RETAINED	45	62	65	64	1	3	67	
LOST	46	24	25					

BOYS_8 & UNDER	BOYS_8 & UNDER			GIRLS_8 & UNDER				
	12-13	13-14	14-15		12-13	13-14	14-15	
TOTAL	72	103	95	TOTAL	10	13	15	
NEW	35	46	39	NEW	2	8	6	
RETAINED	37	57	56	RETAINED	8	5	9	
LOST	42	16	24	LOST	4	8	1	
RATIO BOYS TO								
GIRLS			86.4%				13.6%	

CTH0038 EAST HAVEN YOUTH HOCKEY ASSOCIATION

BOYS & GIRLS_8 & UNDER				2 AND 2 CHALLENGE				
	12-13	13-14	14-15	14-15 GOAL	VS. GOAL	VS. ACTUAL	15-16 GOAL	
TOTAL	4	13	13	17	(4)	0	17	
NEW	1	8	10	10	0	2	12	
RETAINED	3	5	3	7	(4)	(2)	5	
LOST	18	0	5					

BOYS_8 & UNDER	BOYS_8 & UNDER			GIRLS_8 & UNDER				
	12-13	13-14	14-15		12-13	13-14	14-15	
TOTAL	3	9	12	TOTAL	1	4	1	
NEW	0	6	9	NEW	1	2	1	
RETAINED	3	3	3	RETAINED	0	2	0	
LOST	17	0	3	LOST	1	0	2	
RATIO BOYS TO								
GIRLS			92.3%				7.7%	



CTH0046 ENFIELD HOCKEY ASSOCIATION

BOYS & GIRLS_8 & U	INDER			2 AND 2 CHALLENGE						
12-13 13-14 14-15				14-15 GOAL	VS. GOAL	VS. ACTUAL	15-16 GOAL			
TOTAL	55	26	36	30	6	10	40			
NEW	25	8	23	10	13	15	25			
RETAINED	30	18	13	20	(7)	(5)	15			
LOST	23	28	4							

BOYS_8 & UNDER	BOYS_8 & UNDER			GIRLS_8 & UNDER				
	12-13	13-14	14-15		12-13	13-14	14-15	
TOTAL	51	22	35	TOTAL	4	4	1	
NEW	23	6	23	NEW	2	2	0	
RETAINED	28	16	12	RETAINED	2	2	1	
LOST	17	27	3	LOST	6	1	1	
RATIO BOYS TO								
GIRLS			97.2%				2.8%	

CTH1044 GREATER BRIDGEPORT JUNIOR HOCKEY

BOYS & GIRLS_8 & U	INDER			2 AND 2 CHALLENGE				
	12-13	13-14	14-15	14-15 GOAL	VS. GOAL	VS. ACTUAL	15-16 GOAL	
TOTAL	33	33	27	37	(10)	(6)	31	
NEW	8	20	18	22	(4)	(2)	20	
RETAINED	25	13	9	15	(6)	(4)	11	
LOST	16	4	7					

BOYS_8 & UNDER	BOYS_8 & UNDER			GIRLS_8 & UNDER				
	12-13	13-14	14-15		12-13	13-14	14-15	
TOTAL	32	30	25	TOTAL	1	3	2	
NEW	7	18	17	NEW	1	2	1	
RETAINED	25	12	8	RETAINED	0	1	1	
LOST	15	4	6	LOST	1	0	1	
RATIO BOYS TO								
GIRLS			92.6%				7.4%	

CTH0068 GREATER NEW HAVEN SHORELINE YOUTH HOCKEY

BOYS & GIRLS_8 & UNDER				2 AND 2 CHALLENGE				
	12-13	13-14	14-15	14-15 GOAL	VS. GOAL	VS. ACTUAL	15-16 GOAL	
TOTAL	215	42	226	46	180	184	230	
NEW	124	1	110	3	107	109	112	
RETAINED	91	41	116	43	73	75	118	
LOST	78	203	85					

BOYS_8 & UNDER				GIRLS_8 & UNDER				
	12-13	13-14	14-15		12-13	13-14	14-15	
TOTAL	184	40	196	TOTAL	31	2	30	
NEW	98	1	88	NEW	26	0	22	
RETAINED	86	39	108	RETAINED	5	2	8	
LOST	53	161	69	LOST	25	42	16	
RATIO BOYS TO								
GIRLS			86.7%				13.3%	



CTH0039 GREENWICH BLUES HOCKEY ASSOCIATION

BOYS & GIRLS_8 & UNDER				2 AND 2 CHALLENGE				
12-13 13-14 14-15				14-15 GOAL	VS. GOAL	VS. ACTUAL	15-16 GOAL	
TOTAL	30	53	37	57	(20)	(16)	41	
NEW	16	44	7	46	(39)	(37)	9	
RETAINED	14	9	30	11	19	21	32	
LOST	9	2	18					

BOYS_8 & UNDER	BOYS_8 & UNDER			GIRLS_8 & UNDER				
	12-13	13-14	14-15		12-13	13-14	14-15	
TOTAL	27	44	34	TOTAL	3	9	3	
NEW	14	36	5	NEW	2	8	2	
RETAINED	13	8	29	RETAINED	1	1	1	
LOST	8	2	16	LOST	1	0	2	
RATIO BOYS TO								
GIRLS			91.9%				8.1%	

CTH0058 GREENWICH SKATING CLUB

BOYS & GIRLS_8 & UNDER				2 AND 2 CHALLENGE				
	12-13	13-14	14-15	14-15 GOAL	VS. GOAL	VS. ACTUAL	15-16 GOAL	
TOTAL	96	92	88	96	(8)	(4)	92	
NEW	47	47	42	49	(7)	(5)	44	
RETAINED	49	45	46	47	(1)	1	48	
LOST	9	14	7					

BOYS_8 & UNDER	BOYS_8 & UNDER			GIRLS_8 & UNDER				
	12-13	13-14	14-15		12-13	13-14	14-15	
TOTAL	65	67	69	TOTAL	31	25	19	
NEW	26	37	33	NEW	21	10	9	
RETAINED	39	30	36	RETAINED	10	15	10	
LOST	8	9	6	LOST	1	5	1	
RATIO BOYS TO								
GIRLS			78.4%				21.6%	

CTH0088 GRIFFIN YOUTH HOCKEY ASSOCIATION INC

BOYS & GIRLS_8 & UNDER				2 AND 2 CHALLENGE				
	12-13	13-14	14-15	14-15 GOAL	VS. GOAL	VS. ACTUAL	15-16 GOAL	
TOTAL	106	110	77	114	(37)	(33)	81	
NEW	24	50	34	52	(18)	(16)	36	
RETAINED	82	60	43	62	(19)	(17)	45	
LOST	31	20	36					

BOYS_8 & UNDER	BOYS_8 & UNDER			GIRLS_8 & UNDER				
	12-13	13-14	14-15		12-13	13-14	14-15	
TOTAL	83	91	60	TOTAL	23	19	17	
NEW	16	45	26	NEW	8	5	8	
RETAINED	67	46	34	RETAINED	15	14	9	
LOST	20	13	28	LOST	11	7	8	
RATIO BOYS TO								
GIRLS			77.9%				22.1%	



CTH0037 HAMDEN YOUTH HOCKEY ASSOCIATION

BOYS & GIRLS_8 & UNDER				2 AND 2 CHALLENGE				
12-13 13-14 14-15				14-15 GOAL	VS. GOAL	VS. ACTUAL	15-16 GOAL	
TOTAL	14	15	27	19	8	12	31	
NEW	3	8	18	10	8	10	20	
RETAINED	11	7	9	9	0	2	11	
LOST	7	2	3					

BOYS_8 & UNDER	BOYS_8 & UNDER			GIRLS_8 & UNDER				
	12-13	13-14	14-15		12-13	13-14	14-15	
TOTAL	13	15	24	TOTAL	1	0	3	
NEW	3	8	15	NEW	0	0	3	
RETAINED	10	7	9	RETAINED	1	0	0	
LOST	7	2	3	LOST	0	0	0	
RATIO BOYS TO								
GIRLS			88.9%				11.1%	

CTH1053 KENT YOUTH HOCKEY

BOYS & GIRLS_8 & UNDER				2 AND 2 CHALLENGE				
	12-13	13-14	14-15	14-15 GOAL	VS. GOAL	VS. ACTUAL	15-16 GOAL	
TOTAL	37	23	26	27	(1)	3	30	
NEW	12	12	16	14	2	4	18	
RETAINED	25	11	10	13	(3)	(1)	12	
LOST	7	13	6					

BOYS_8 & UNDER	BOYS_8 & UNDER			GIRLS_8 & UNDER				
	12-13	13-14	14-15		12-13	13-14	14-15	
TOTAL	26	19	17	TOTAL	11	4	9	
NEW	8	10	8	NEW	4	2	8	
RETAINED	18	9	9	RETAINED	7	2	1	
LOST	3	8	4	LOST	4	5	2	
RATIO BOYS TO								
GIRLS			65.4%				34.6%	

CTH1041 MIDDLESEX COUNTY YOUTH HOCKEY

BOYS & GIRLS_8 & UNDER				2 AND 2 CHALLENGE				
12-13 13-14 14-15				14-15 GOAL	VS. GOAL	VS. ACTUAL	15-16 GOAL	
TOTAL	121	82	60	86	(26)	(22)	64	
NEW	49	24	16	26	(10)	(8)	18	
RETAINED	72	58	44	60	(16)	(14)	46	
LOST	43	39	9					

BOYS_8 & UNDER	BOYS_8 & UNDER			GIRLS_8 & UNDER				
	12-13	13-14	14-15		12-13	13-14	14-15	
TOTAL	103	72	50	TOTAL	18	10	10	
NEW	38	21	11	NEW	11	3	5	
RETAINED	65	51	39	RETAINED	7	7	5	
LOST	37	30	7	LOST	6	9	2	
RATIO BOYS TO								
GIRLS			83.3%				16.7%	



CTH0045 MID-FAIRFIELD YOUTH HOCKEY ASSOCIATION

BOYS & GIRLS_8 & UNDER				2 AND 2 CHALLENGE				
12-13 13-14 14-15				14-15 GOAL	VS. GOAL	VS. ACTUAL	15-16 GOAL	
TOTAL	58	56	58	60	(2)	2	62	
NEW	26	26	22	28	(6)	(4)	24	
RETAINED	32	30	36	32	4	6	38	
LOST	30	15	6					

BOYS_8 & UNDER	BOYS_8 & UNDER			GIRLS_8 & UNDER				
	12-13	13-14	14-15		12-13	13-14	14-15	
TOTAL	53	53	51	TOTAL	5	3	7	
NEW	22	25	17	NEW	4	1	5	
RETAINED	31	28	34	RETAINED	1	2	2	
LOST	24	13	6	LOST	6	2	0	
RATIO BOYS TO								
GIRLS			87.9%				12.1%	

CTH0057 NEW CANAAN WINTER CLUB

BOYS & GIRLS_8 & UNDER				2 AND 2 CHALLENGE				
12-13 13-14 14-15				14-15 GOAL	VS. GOAL	VS. ACTUAL	15-16 GOAL	
TOTAL	143	136	134	140	(6)	(2)	138	
NEW	53	50	48	52	(4)	(2)	50	
RETAINED	90	86	86	88	(2)	0	88	
LOST	5	16	13					

BOYS_8 & UNDER	BOYS_8 & UNDER				GIRLS_8 & UNDER				
	12-13	13-14	14-15		12-13	13-14	14-15		
TOTAL	99	93	94	TOTAL	44	43	40		
NEW	41	34	33	NEW	12	16	15		
RETAINED	58	59	61	RETAINED	32	27	25		
LOST	3	10	7	LOST	2	6	6		
RATIO BOYS TO									
GIRLS			70.1%				29.9%		

CTH1066 NORTHEAST YOUTH HOCKEY

BOYS & GIRLS_8 & UNDER				2 AND 2 CHALLENGE				
12-13 13-14 14-15				14-15 GOAL	VS. GOAL	VS. ACTUAL	15-16 GOAL	
TOTAL	52	53	55	57	(2)	2	59	
NEW	13	26	21	28	(7)	(5)	23	
RETAINED	39	27	34	29	5	7	36	
LOST	17	13	11					

BOYS_8 & UNDER				GIRLS_8 & UNDER				
	12-13	13-14	14-15		12-13	13-14	14-15	
TOTAL	45	43	43	TOTAL	7	10	12	
NEW	13	21	16	NEW	0	5	5	
RETAINED	32	22	27	RETAINED	7	5	7	
LOST	15	12	10	LOST	2	1	1	
RATIO BOYS TO GIRLS			78.2%				21.8%	



CTH1070 NORTHWESTERN CONNECTICUT YOUTH HOCKEY

BOYS & GIRLS_8 & UNDER				2 AND 2 CHALLENGE				
12-13 13-14 14-15				14-15 GOAL	VS. GOAL	VS. ACTUAL	15-16 GOAL	
TOTAL	165	123	162	127	35	39	166	
NEW	70	45	91	47	44	46	93	
RETAINED	95	78	71	80	(9)	(7)	73	
LOST	40	59	33					

BOYS_8 & UNDER	BOYS_8 & UNDER			GIRLS_8 & UNDER				
	12-13	13-14	14-15		12-13	13-14	14-15	
TOTAL	123	85	125	TOTAL	42	38	37	
NEW	48	30	68	NEW	22	15	23	
RETAINED	75	55	57	RETAINED	20	23	14	
LOST	25	43	18	LOST	15	16	15	
RATIO BOYS TO								
GIRLS			77.2%				22.8%	

CTH1027 PAWLING YOUTH HOCKEY

BOYS & GIRLS_8 & UNDER				2 AND 2 CHALLENGE				
	12-13 13-14 14-15				VS. GOAL	VS. ACTUAL	15-16 GOAL	
TOTAL	23	13	23	17	6	10	27	
NEW	3	8	12	10	2	4	14	
RETAINED	20	5	11	7	4	6	13	
LOST	18	6	0					

BOYS_8 & UNDER	BOYS_8 & UNDER			GIRLS_8 & UNDER				
	12-13	13-14	14-15		12-13	13-14	14-15	
TOTAL	20	12	21	TOTAL	3	1	2	
NEW	2	7	11	NEW	1	1	1	
RETAINED	18	5	10	RETAINED	2	0	1	
LOST	12	5	0	LOST	6	1	0	
RATIO BOYS TO								
GIRLS			91.3%				8.7%	

CTH1022 PUTNAM HOCKEY ASSOCIATION

BOYS & GIRLS_8 & UNDER				2 AND 2 CHALLENGE				
12-13 13-14 14-15				14-15 GOAL	VS. GOAL	VS. ACTUAL	15-16 GOAL	
TOTAL	0	0	23	4	19	23	27	
NEW	0	0	16	2	14	16	18	
RETAINED	0	0	7	2	5	7	9	
LOST	0	0	0					

BOYS_8 & UNDER	BOYS_8 & UNDER			GIRLS_8 & UNDER				
	12-13	13-14	14-15		12-13	13-14	14-15	
TOTAL	0	0	17	TOTAL	0	0	6	
NEW	0	0	11	NEW	0	0	5	
RETAINED	0	0	6	RETAINED	0	0	1	
LOST	0	0	0	LOST	0	0	0	
RATIO BOYS TO								
GIRLS			73.9%				26.1%	



CTH0055 RIDGEFIELD AMATEUR HOCKEY ASSOCIATION

BOYS & GIRLS_8 & UNDER				2 AND 2 CHALLENGE				
	12-13 13-14 14-15			14-15 GOAL	VS. GOAL	VS. ACTUAL	15-16 GOAL	
TOTAL	94	121	92	125	(33)	(29)	96	
NEW	36	76	46	78	(32)	(30)	48	
RETAINED	58	45	46	47	(1)	1	48	
LOST	37	19	33					

BOYS_8 & UNDER	BOYS_8 & UNDER			GIRLS_8 & UNDER				
	12-13	13-14	14-15		12-13	13-14	14-15	
TOTAL	85	104	76	TOTAL	9	17	16	
NEW	33	64	34	NEW	3	12	12	
RETAINED	52	40	42	RETAINED	6	5	4	
LOST	33	16	27	LOST	4	3	6	
RATIO BOYS TO								
GIRLS			82.6%				17.4%	

CTH1043 SALISBURY YOUTH HOCKEY

BOYS & GIRLS_8 & UNDER				2 AND 2 CHALLENGE				
12-13 13-14 14-15				14-15 GOAL	VS. GOAL	VS. ACTUAL	15-16 GOAL	
TOTAL	37	40	41	44	(3)	1	45	
NEW	15	18	19	20	(1)	1	21	
RETAINED	22	22	22	24	(2)	0	24	
LOST	15	8	11					

BOYS_8 & UNDER	BOYS_8 & UNDER			GIRLS_8 & UNDER				
	12-13	13-14	14-15		12-13	13-14	14-15	
TOTAL	31	34	37	TOTAL	6	6	4	
NEW	11	15	17	NEW	4	3	2	
RETAINED	20	19	20	RETAINED	2	3	2	
LOST	13	4	8	LOST	2	4	3	
RATIO BOYS TO								
GIRLS			90.2%				9.8%	

CTH0064 SE CONNECTICUT YOUTH HOCKEY-SECYH

BOYS & GIRLS_8 & U	INDER			2 AND 2 CHALLENGE							
12-13 13-14 14-15				14-15 GOAL	VS. GOAL	VS. ACTUAL	15-16 GOAL				
TOTAL	35	21	24	25	(1)	3	28				
NEW	12	16	13	18	(5)	(3)	15				
RETAINED	23	5	11	7	4	6	13				
LOST	16	11	0								

BOYS_8 & UNDER	BOYS_8 & UNDER			GIRLS_8 & UNDER				
	12-13	13-14	14-15		12-13	13-14	14-15	
TOTAL	33	20	22	TOTAL	2	1	2	
NEW	11	15	12	NEW	1	1	1	
RETAINED	22	5	10	RETAINED	1	0	1	
LOST	14	9	0	LOST	2	2	0	
RATIO BOYS TO								
GIRLS			91.7%				8.3%	



CTH1047 SIMSBURY YOUTH HOCKEY ASSOCIATION

BOYS & GIRLS_8 & UNDER				2 AND 2 CHALLENGE				
12-13 13-14 14-15			14-15 GOAL	VS. GOAL	VS. ACTUAL	15-16 GOAL		
TOTAL	94	28	77	32	45	49	81	
NEW	37	6	52	8	44	46	54	
RETAINED	57	22	25	24	1	3	27	
LOST	28	43	1					

BOYS_8 & UNDER	BOYS_8 & UNDER			GIRLS_8 & UNDER				
	12-13	13-14	14-15		12-13	13-14	14-15	
TOTAL	89	28	69	TOTAL	5	0	8	
NEW	33	6	45	NEW	4	0	7	
RETAINED	56	22	24	RETAINED	1	0	1	
LOST	23	39	1	LOST	5	4	0	
RATIO BOYS TO								
GIRLS			89.6%				10.4%	

CTH0042 SOUTHERN CT YOUTH HOCKEY

BOYS & GIRLS_8 & UNDER				2 AND 2 CHALLENGE				
12-13 13-14 14-15				14-15 GOAL	VS. GOAL	VS. ACTUAL	15-16 GOAL	
TOTAL	74	75	24	79	(55)	(51)	28	
NEW	43	46	5	48	(43)	(41)	7	
RETAINED	31	29	19	31	(12)	(10)	21	
LOST	16	18	38					

BOYS_8 & UNDER	BOYS_8 & UNDER			GIRLS_8 & UNDER				
	12-13	13-14	14-15		12-13	13-14	14-15	
TOTAL	53	56	20	TOTAL	21	19	4	
NEW	30	36	5	NEW	13	10	0	
RETAINED	23	20	15	RETAINED	8	9	4	
LOST	15	14	30	LOST	1	4	8	
RATIO BOYS TO								
GIRLS			83.3%				16.7%	

CTH0062 SOUTH WINDSOR YOUTH HOCKEY ASSOCIATION

BOYS & GIRLS_8 & U	INDER			2 AND 2 CHALLENGE				
	12-13	13-14	14-15	14-15 GOAL	VS. GOAL	VS. ACTUAL	15-16 GOAL	
TOTAL	91	87	83	91	(8)	(4)	87	
NEW	45	32	25	34	(9)	(7)	27	
RETAINED	46	55	58	57	1	3	60	
LOST	13	13	9					

BOYS_8 & UNDER			GIRLS_8 & UNDER				
	12-13	13-14	14-15		12-13	13-14	14-15
TOTAL	82	79	73	TOTAL	9	8	10
NEW	42	30	20	NEW	3	2	5
RETAINED	40	49	53	RETAINED	6	6	5
LOST	12	10	7	LOST	1	3	2
RATIO BOYS TO GIRLS			88.0%				12.0%



CTH0050 STAMFORD YOUTH HOCKEY ASSOCIATION INC

BOYS & GIRLS_8 & UNDER				2 AND 2 CHALLENGE				
	12-13	13-14	14-15	14-15 GOAL	VS. GOAL	VS. ACTUAL	15-16 GOAL	
TOTAL	106	128	83	132	(49)	(45)	87	
NEW	39	79	29	81	(52)	(50)	31	
RETAINED	67	49	54	51	3	5	56	
LOST	27	36	45					

BOYS_8 & UNDER	BOYS_8 & UNDER			GIRLS_8 & UNDER				
	12-13	13-14	14-15		12-13	13-14	14-15	
TOTAL	94	109	74	TOTAL	12	19	9	
NEW	35	65	26	NEW	4	14	3	
RETAINED	59	44	48	RETAINED	8	5	6	
LOST	22	31	40	LOST	5	5	5	
RATIO BOYS TO								
GIRLS			89.2%				10.8%	

CTH1008 WALLINGFORD HAWKS YOUTH HOCKEY

BOYS & GIRLS_8 & UNDER				2 AND 2 CHALLENGE				
	12-13	13-14	14-15	14-15 GOAL	VS. GOAL	VS. ACTUAL	15-16 GOAL	
TOTAL	95	73	89	77	12	16	93	
NEW	44	29	39	31	8	10	41	
RETAINED	51	44	50	46	4	6	52	
LOST	18	18	7					

BOYS_8 & UNDER	BOYS_8 & UNDER				GIRLS_8 & UNDER				
	12-13	13-14	14-15		12-13	13-14	14-15		
TOTAL	87	66	77	TOTAL	8	7	12		
NEW	39	26	32	NEW	5	3	7		
RETAINED	48	40	45	RETAINED	3	4	5		
LOST	15	16	6	LOST	3	2	1		
RATIO BOYS TO									
GIRLS			86.5%				13.5%		

CTH0054 WATERTOWN YOUTH HOCKEY

BOYS & GIRLS_8 & UNDER				2 AND 2 CHALLENGE				
	12-13	13-14	14-15	14-15 GOAL	VS. GOAL	VS. ACTUAL	15-16 GOAL	
TOTAL	146	136	143	140	3	7	147	
NEW	81	63	65	65	0	2	67	
RETAINED	65	73	78	75	3	5	80	
LOST	23	48	36					

BOYS_8 & UNDER	BOYS_8 & UNDER			GIRLS_8 & UNDER				
	12-13	13-14	14-15		12-13	13-14	14-15	
TOTAL	122	100	101	TOTAL	24	36	42	
NEW	68	41	47	NEW	13	22	18	
RETAINED	54	59	54	RETAINED	11	14	24	
LOST	16	41	25	LOST	7	7	11	
RATIO BOYS TO								
GIRLS			70.6%				29.4%	



CTH1028 WESTERN CT YOUTH HOCKEY ASSOC INC

BOYS & GIRLS_8 & UNDER				2 AND 2 CHALLENGE				
	12-13	13-14	14-15	14-15 GOAL	VS. GOAL	VS. ACTUAL	15-16 GOAL	
TOTAL	31	22	19	26	(7)	(3)	23	
NEW	14	7	13	9	4	6	15	
RETAINED	17	15	6	17	(11)	(9)	8	
LOST	7	9	1					

BOYS_8 & UNDER	BOYS_8 & UNDER			GIRLS_8 & UNDER				
	12-13	13-14	14-15		12-13	13-14	14-15	
TOTAL	29	19	16	TOTAL	2	3	3	
NEW	14	5	12	NEW	0	2	1	
RETAINED	15	14	4	RETAINED	2	1	2	
LOST	6	9	1	LOST	1	0	0	
RATIO BOYS TO								
GIRLS			84.2%				15.8%	

CTH0049 WEST HARTFORD YOUTH HOCKEY ASSOCIATION

BOYS & GIRLS_8 & UNDER				2 AND 2 CHALLENGE			
	12-13	13-14	14-15	14-15 GOAL	VS. GOAL	VS. ACTUAL	15-16 GOAL
TOTAL	150	96	138	100	38	42	142
NEW	47	18	78	20	58	60	80
RETAINED	103	78	60	80	(20)	(18)	62
LOST	30	32	18				

BOYS_8 & UNDER				GIRLS_8 & UNDER				
	12-13	13-14	14-15		12-13	13-14	14-15	
TOTAL	120	77	105	TOTAL	30	19	33	
NEW	33	14	57	NEW	14	4	21	
RETAINED	87	63	48	RETAINED	16	15	12	
LOST	24	25	14	LOST	6	7	4	
RATIO BOYS TO								
GIRLS			76.1%				23.9%	

CTH0036 WEST HAVEN YOUTH HOCKEY

BOYS & GIRLS_8 & UNDER				2 AND 2 CHALLENGE			
12-13 13-14 14-15			14-15 GOAL	VS. GOAL	VS. ACTUAL	15-16 GOAL	
TOTAL	19	19	14	23	(9)	(5)	18
NEW	8	12	7	14	(7)	(5)	9
RETAINED	11	7	7	9	(2)	0	9
LOST	1	3	0				

BOYS_8 & UNDER			GIRLS_8 & UNDER				
	12-13	13-14	14-15		12-13	13-14	14-15
TOTAL	16	17	12	TOTAL	3	2	2
NEW	6	10	6	NEW	2	2	1
RETAINED	10	7	6	RETAINED	1	0	1
LOST	1	1	0	LOST	0	2	0
RATIO BOYS TO							
GIRLS			85.7%				14.3%



CTH0076 WONDERLAND WIZARDS YOUTH HOCKEY ASSOC

BOYS & GIRLS_8 & UNDER				2 AND 2 CHALLENGE				
	12-13 13-14 14-15			14-15 GOAL	VS. GOAL	VS. ACTUAL	15-16 GOAL	
TOTAL	94	97	86	101	(15)	(11)	90	
NEW	54	51	58	53	5	7	60	
RETAINED	40	46	28	48	(20)	(18)	30	
LOST	5	6	16					

BOYS_8 & UNDER				GIRLS_8 & UNDER				
	12-13	13-14	14-15		12-13	13-14	14-15	
TOTAL	83	89	77	TOTAL	11	8	9	
NEW	46	48	51	NEW	8	3	7	
RETAINED	37	41	26	RETAINED	3	5	2	
LOST	4	5	14	LOST	1	1	2	
RATIO BOYS TO								
GIRLS			89.5%				10.5%	

CTH1060 YALE YOUTH HOCKEY ASSOCIATION

	.,,,,,,,,,,,,,,,,,,,,,,,,,,,,,,,,,,,,,,									
BOYS & GIRLS_8 & U	JNDER			2 AND 2 CHALLENGE						
12-13 13-14 14-15			14-15 GOAL	VS. GOAL	VS. ACTUAL	15-16 GOAL				
TOTAL	87	43	88	47	41	45	92			
NEW	41	9	36	11	25	27	38			
RETAINED	46	34	52	36	16	18	54			
LOST	14	29	24							

BOYS_8 & UNDER				GIRLS_8 & UNDER				
	12-13	13-14	14-15		12-13	13-14	14-15	
TOTAL	69	38	69	TOTAL	18	5	19	
NEW	31	9	28	NEW	10	0	8	
RETAINED	38	29	41	RETAINED	8	5	11	
LOST	13	20	21	LOST	1	9	3	
RATIO BOYS TO								
GIRLS			78.4%				21.6%	