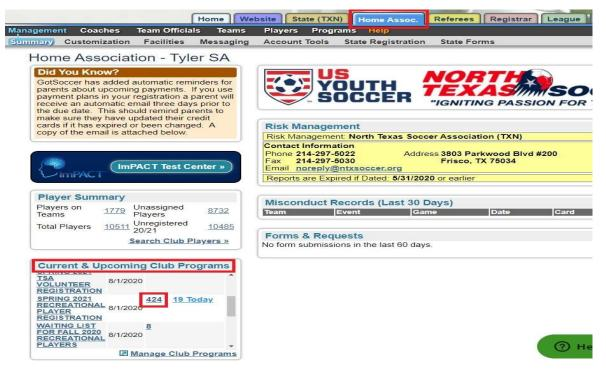
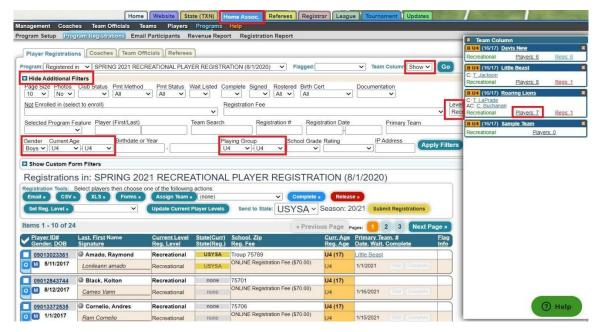
GotSoccer Handbook

1. Check for returning players. Click on Home Accoc. Then scoll down Current & Upcoming Club Programs. Click on the number of players we have registered.

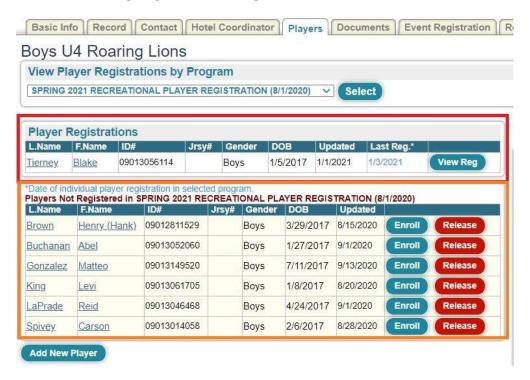


2. Click on Show Additional Filters, Team Column: Show, Level Recreational, Gender, Current Age ____ Playing Group ____. Apply Fliters. Then your teams will pop up on the right hand side. Then click on the team in which you are wanting to check by clicking the player count.

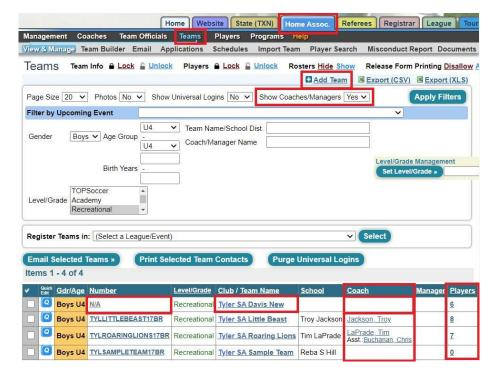


GotSoccer Handbook

3. The team players will come up. You will see players registered. Below will be players not registered.



4. Another way to check for returning players is by Teams, then click on the player count. You can also see if you are missing a coach or if one needs to be added to their team.



GotSoccer Handbook

5. When team pops up you will see list of players, by looking at the Last Reg date you will see the players that have not registered yet.

