2014-2015 8 & Under Membership Report





TABLE OF CONTENTS

Background	Page 1
National Analysis	Page 2
California Analysis	Pages 3-4
2 and 2 Challenge	Pages 5-6
California's 2014-15 Association Performance	Pages 7-8
Local Association Analysis	Pages 9-24
Program Services Contact for Affiliate	Kevin Erlenbach
(719) 538-1119/ kevine	e@usahockey.org







This report focuses on the foundation of USA Hockey's player base – the 8 & under age category. It examines the entry-level age group both at the National and Affiliate level for the past five seasons, as well as the past three seasons at the association level. The objective is to help all levels of USA Hockey's structure understand their past performance and create achievable growth goals for the 2015-16 season.

Recently, concentrated growth efforts in the 8 & under age category have produced positive results:

- 8 & under participation saw an increase for the second year in a row and four out of the last five seasons.
- During the 2014-15 season there were 105,925 players; the 2nd highest total in USA Hockey history.

To continue increasing participation, USA Hockey's efforts remain focused on these key initiatives:

- Attracting new players each season
- Retaining players from one season to the next

By increasing the number of players at the 8 & under age level, associations are positively impacting growth at the older age levels. The table below demonstrates that recent growth at the 8 & under age level is improving the larger 9 to 14 age groups, thus supplementing long-term growth.

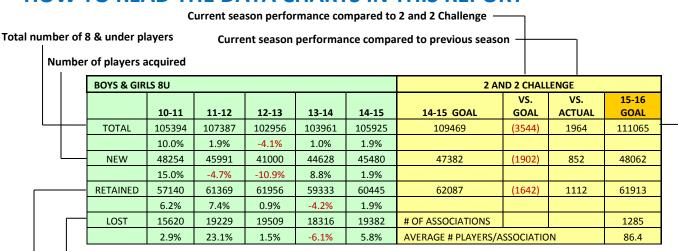
TOTAL BOYS & GIRLS HOCKEY PARTICIPATION: AGES 9 THROUGH 14

	2010-11	2011-12	2012-13	2013-14	2014-15
Participants	171,826	174,884	175,867	177,906	181,107
% increase	1.7%	1.8%	0.6%	1.2%	1.8%

Putting growth initiatives into action requires a coordinated effort between USA Hockey national staff and local youth hockey volunteers. In an effort to work more closely with local associations, USA Hockey has instituted the 2 and 2 Challenge. The 2 and 2 Challenge, further explained on page 5, is a comprehensive program that utilizes existing national growth programs, resources, and tools to help youth hockey leaders grow participation with their local associations. To achieve these growth goals, the 2 and 2 Challenge asks participating associations to add two new players and retain two additional players than the previous season's total.

Combining established growth initiatives with USA Hockey's American Development Model will ensure greater skill development and increased participation.

HOW TO READ THE DATA CHARTS IN THIS REPORT



Number of players that left youth hockey

2 and 2 Challenge goals for the upcoming season, see pages 6 & 7 for more information



2014-15 KEY TAKEAWAYS—NATIONAL

Total

- In 2014-15, the total number of players ages 8 & under increased by 1,964 (1.9%) to 105,925.
- With this increase, the 2014-15 season represents the 2nd largest total of players at the 8 & under level in USA Hockey history.

Acquisition

- New players increased from 44,628 to 45,480 in 2014-15, an addition of 852 (1.9%).
- This is the second consecutive season of growth in new players.

Retention

• Retained players increased by 1,112 (1.9%) to a total of 60,445.

NATIONAL BOYS AND GIRLS 8U

	10-11	11-12	12-13	13-14	14-15
TOTAL	105394	107387	102956	103961	105925
%	10.0%	1.9%	-4.1%	1.0%	1.9%
NEW	48254	45991	41000	44628	45480
%	15.0%	-4.7%	-10.9%	8.8%	1.9%
RETAINED	57140	61396	61956	59333	60445
%	6.2%	7.4%	0.9%	-4.2%	1.9%
LOST	15620	19229	19509	18316	19382
%	2.9%	23.1%	1.5%	-6.1%	5.8%

NATIONAL BOYS 8U

	10-11	11-12	12-13	13-14	14-15
TOTAL	89907	91199	87805	88168	89386
%	9.7%	1.4%	-3.7%	0.4%	1.4%
NEW	40058	37875	33917	36744	37184
%	15.0%	-5.4%	-10.5%	8.3%	1.2%
RETAINED	49849	53324	53888	51424	52202
%	5.7%	7.0%	1.1%	-4.6%	1.5%
LOST	12350	15149	15308	14559	15304
%	3.5%	22.7%	1.0%	-4.9%	5.1%

NATIONAL GIRLS 8U

	10-11	11-12	12-13	13-14	14-15
TOTAL	15487	16188	15152	15794	16539
%	-1.9%	4.5%	-6.4%	4.2%	4.7%
NEW	8197	8116	7085	7887	8299
%	3.9%	-1.0%	-12.7%	11.3%	5.2%
RETAINED	7290	8072	8067	7907	8240
%	-7.8%	10.7%	-0.1%	-2.0%	4.2%
LOST	3272	4081	4201	3759	4082
%	-13.0%	24.7%	2.9%	-10.5%	8.6%



2014-15 KEY TAKEAWAYS—CALIFORNIA

Total

- The total number of players ages 8 & under in California increased by 467 (21.2%) to 2,675.
- This was the fifth consecutive season California has seen growth in total players.
- 2,675 is the largest total of 8 & under players in California's history.

Acquisition

• New players increased by 342 (31.0%) to 1,445.

Retention

• Retained players increased by 125 (11.3%) from 2013-14 to 1,230.

CALIFORNIA BOYS AND GIRLS 8U

	10-11	11-12	12-13	13-14	14-15
TOTAL	1797	2033	2131	2208	2675
%	21.3%	13.1%	4.8%	3.6%	21.2%
NEW	946	1039	1042	1103	1445
%	36.5%	9.8%	0.3%	5.9%	31.0%
RETAINED	851	994	1089	1105	1230
%	8.0%	16.8%	9.6%	1.5%	11.3%
LOST	223	347	371	429	385
%	-15.5%	55.6%	6.9%	15.6%	-10.3%

CALIFORNIA BOYS 8U

	10-11	11-12	12-13	13-14	14-15
TOTAL	1646	1854	1965	2029	2435
%	20.4%	12.6%	6.0%	3.3%	20.0%
NEW	851	928	954	1002	1296
%	35.3%	9.0%	2.8%	5.0%	29.3%
RETAINED	795	926	1011	1027	1139
%	7.7%	16.5%	9.2%	1.6%	10.9%
LOST	199	303	324	389	344
%	-19.4%	52.3%	6.9%	20.1%	-11.6%

CALFIORNIA GIRLS 8U

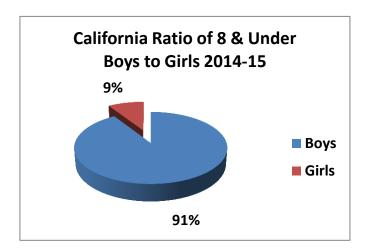
	10-11	11-12	12-13	13-14	14-15
TOTAL	151	179	166	179	240
%	32.5%	18.5%	-7.3%	7.8%	34.1%
NEW	95	111	88	101	149
%	48.4%	16.8%	-20.7%	14.8%	47.5%
RETAINED	56	68	78	78	91
%	12.0%	21.4%	14.7%	0.0%	16.7%
LOST	24	44	47	40	41
%	41.2%	83.3%	6.8%	-14.9%	2.5%

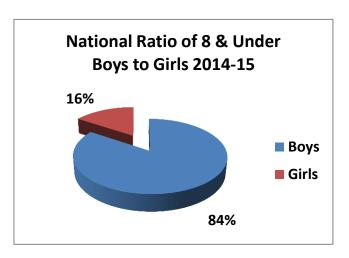


RATIO OF BOYS TO GIRLS—8 & UNDERS

California: Boys represented 91% of all 8 & under youth hockey participants, while girls represented 9%.

National: Boys represented 84% of all 8 & under youth hockey participants, while girls represented 16%.





RETENTION INCREASES WITH AGE

Youth hockey retention increases with both age and seasons accrued. While retention rates increase from 10 & under on up, the overall growth of hockey relies on acquiring more 8 & under players.

California's retention results for 2014-15 by age segment:

•	18.4% of all 4 Year Olds returned as 5 Year Olds	National Average 37.4%
•	37.1% of all 5 Year Olds returned as 6 Year Olds	National Average 55.2%
•	53.2% of all 6 Year Olds returned as 7 Year Olds	National Average 70.1%
•	62.4% of all 7 Year Olds returned as 8 Year Olds	National Average 77.2%

73.5% of all 10 & Under returned in 2014-15
78.1% of all 12 & Under returned in 2014-15
86.2% of all 14 & Under returned in 2014-15
National Average 94.5%
National Average 94.5%



2 AND 2 CHALLENGE

The 2 and 2 Challenge is a comprehensive growth program for local associations. It is a blueprint that guides youth hockey leadership through national programs and tools to reach their growth goals of acquiring two new players and retaining two additional players than the previous season's total.

To complete the 2 and 2 Challenge, associations utilize three programs that drive growth – Retention, Acquisition & Conversion.

RETENTION—Welcome Back Week September 14th- 20th

Reaching out with a personal invitation to return to youth hockey is crucial. For this program, associations coordinate phone calls inviting families back to youth hockey.



ACQUISITION—Try Hockey For Free Days November 7th & February 20th

Try Hockey events provide associations the opportunity to attract new families to the rink. Last season over 25,000 kids were introduced to youth hockey through this program.



CONVERSION—Transition Program

Children that sample youth hockey don't always become new hockey players. A low-cost, low-commitment program to easily transition families from trying hockey to participating in youth hockey programs will significantly increase the likelihood of adding more players. Examples of how this can be achieved is offering a Learn-to-Play program or mixing prospective players into existing beginner programs.



By taking advantage of these national programs, participating associations will be nationally recognized as achieving the 2 and 2 Challenge and be rewarded for their efforts.

To learn more and to accept the 2 and 2 Challenge, visit www.2and2Challenge.com or call (719) 538-1124.





2 AND 2 CHALLENGE GOALS

ASSOCIATION

The 2 and 2 Challenge goals for every association are to add two new players and retain two additional players than the previous season's 8 & under player total.

Below is an example of an association that achieved their 2 and 2 Challenge goals from this past season and their new goals for 2015-16:

Previous three seasons results —				2 and 2	Challenge	results and go	oals
DOVE & CIDIC & &	LINDED				2 AND 2	CHALLENCE	
BOYS & GIRLS_8 &	UNDER		•		2 AND 2	CHALLENGE	
	12-13	13-14	14-15	14-15 GOAL	VS. GOAL	VS. ACTUAL	15-16 GOAL
TOTAL	71	64	79	68	11	15	83
NEW	37	32	42	34	8	10	44
RETAINED	34	32	37	34	3	5	39
LOST	23	25	15				

If the 2 and 2 Challenge goals are achieved again in 2015-16, this program will enjoy a 5.1% increase.

• TOTAL: 44 new + 39 retained = 83 total players

• **NEW:** 42 + 2 = 44 new players

• **RETAINED:** 37+ 2 = 39 retained players

CALIFORNIA

CALIFORNIA	2014-15 GOAL	2014-15 ACTUAL	2015-16 GOAL
TOTAL	2,384	2,675	2,867
NEW	1,191	1,445	1,541
RETAINED	1,193	1,230	1,326

Based on 48 associations that registered 5 players or more, the 2015-16 goals are:

• TOTAL: 2,675 + 192 = 2,867 (7.2%)

• **NEW:** 1,445 + 96 = **1,541 (6.6%)**

• **RETAINED:** 1,230 + 96 = **1,326 (7.8%)**

NATIONAL

NATIONAL	2014-15 GOAL	2014-15 ACTUAL	2015-16 GOAL
TOTAL	109,469	105,925	111,065
NEW	47,382	45,480	48,050
RETAINED	62,087	60,445	63,015

Based on 1,285 associations that registered 5 players or more, the 2015-16 goals are:

• TOTAL: 105,925 +5,140 = 111,065 (4.9%)

• **NEW:** 45,480 +2,570= **48,050 (5.7%)**

• **RETAINED:** 60,445 +2,570 = **63,015 (4.3%)**



ASSOCIATIONS ACCOMPLISHING THEIR 2 AND 2 CHALLENGE GOALS

While many associations experienced growth, only La Jolla Jaguars, Mariners In-House Youth Hockey, Oakland Bears Hockey Club, Rinks Youth Ice Hockey Association, Sharks Ice at San Jose Youth, TSC-Youth Toyota Sports Center, Vacaville Jets Hockey Club, and West Valley Wolves successfully met their 2 and 2 Challenge goals of growing by two for both new and retained players.

CALIFORNIA'S 2014-15 ASSOCIATION PERFORMANCE

<u>Ass</u>	<u>sociation</u>	<u>Net Growth</u>
1.	Rinks Youth Ice Hockey Association	+67
2.	Sharks Ice at San Jose Youth	+61
3.	Mariners In-House Youth Hockey	+50
4.	TSC-Youth Toyota Sports Center	+46
5.	Ice Station Valencia	+45
6.	Junior Ice Dogs	+43
7.	Ice Town Youth Hockey	+41
8.	Oakland Bears Hockey Club	+36
9.	KHS Ice Arena	+32
10.	East West Palace	+24
11.	LA Kings Valley Ice	+21
<mark>12.</mark>	La Jolla Jaguars	+20
13.	Anaheim Amateur Hockey Association	+19
<mark>14.</mark>	West Valley Wolves	+19
15.	Carlsbad Ice Town Youth Hockey	+18
16.	Burbank Senior Hockey	+15
17.	Ontario Eagles	+13
18.	Stockton Jr. Colts	+13
19.	Channel Island Ice Center	+10
20.	San Diego Jr Gulls	+10
21.	SF Sabercats Youth Hockey	+6
22.	Southern California Sled	+6



<mark>23.</mark>	Vacaville Jets Hockey Club	+6
24.	California Cougars	+5
25.	Pasadena Hockey Association	+5
26.	Tri-Valley Minor Hockey Association	+5
27.	Channel Island Riptide	+4
28.	Kern County Hockey Club	+4
29.	Nazareth Ice Oasis Youth Hockey	+4
30.	Bay Harbor Minor Hockey	+1
31.	California Golden Bears	+1
32.	EJHC Jr Monsters	+1
33.	Capital Thunder Youth Hockey	-1
34.	SCVHA	-2
35.	Desert Blaze Hockey Club	-3
36.	Mariners Youth Hockey	-3
37.	SJJS Girls Women Hockey Club	-3
38.	South Lake Tahoe Amateur Hockey Assn	-4
39.	San Diego Ice Arena Adult	-8
40.	Wildcats Hockey	-8
41.	Valencia Express	-9
42.	KROC Saints	-13
43.	Los Angeles Jr Kings	-14
44.	Santa Rosa Junior Hockey Club	-23
45.	Escondido Iceoplex Youth	-24
46.	Orange County Hockey Youth	-30
47.	Aliso Viejo Ice Palace Youth	-50
48.	San Diego Ice Arena Youth Hockey	-58



CAH1131 ALISO VIEJO ICE PALACE YOUTH

BOYS & GIRLS_8 & UNDER				2 AND 2 CHALLENGE				
12-13 13-14 14-15			14-15 GOAL	VS. GOAL	VS. ACTUAL	15-16 GOAL		
TOTAL	130	58	8	62	(54)	(50)	12	
NEW	56	29	2	31	(29)	(27)	4	
RETAINED	74	29	6	31	(25)	(23)	8	
LOST	60	86	60					

BOYS_8 & UNDER	BOYS_8 & UNDER				GIRLS_8 & UNDER				
	12-13	13-14	14-15		12-13	13-14	14-15		
TOTAL	128	58	8	TOTAL	2	0	0		
NEW	54	29	2	NEW	2	0	0		
RETAINED	74	29	6	RETAINED	0	0	0		
LOST	54	83	60	LOST	6	3	0		
RATIO BOYS TO									
GIRLS			100.0%				0.0%		

CAH1095 ANAHEIM AMATEUR HOCKEY ASSOCIATION

BOYS & GIRLS_8 & UNDER				2 AND 2 CHALLENGE				
	12-13	13-14	14-15	14-15 GOAL	VS. GOAL	VS. ACTUAL	15-16 GOAL	
TOTAL	48	64	83	68	15	19	87	
NEW	32	43	26	45	(19)	(17)	28	
RETAINED	16	21	57	23	34	36	59	
LOST	6	5	8					

BOYS_8 & UNDER	BOYS_8 & UNDER				RLS_8 & UNDER				
	12-13	13-14	14-15		12-13	13-14	14-15		
TOTAL	31	51	70	TOTAL	17	13	13		
NEW	24	33	18	NEW	8	10	8		
RETAINED	7	18	52	RETAINED	9	3	5		
LOST	4	2	7	LOST	2	3	1		
RATIO BOYS TO									
GIRLS			84.3%				15.7%		

CAH1002 BAY HARBOR MINOR HOCKEY

BOYS & GIRLS_8 & UNDER				2 AND 2 CHALLENGE				
12-13 13-14 14-15			14-15 GOAL	VS. GOAL	VS. ACTUAL	15-16 GOAL		
TOTAL	15	12	13	16	(3)	1	17	
NEW	15	4	11	6	5	7	13	
RETAINED	0	8	2	10	(8)	(6)	4	
LOST	0	1	2					

BOYS_8 & UNDER	BOYS_8 & UNDER				GIRLS_8 & UNDER				
	12-13	13-14	14-15		12-13	13-14	14-15		
TOTAL	14	12	11	TOTAL	1	0	2		
NEW	14	4	9	NEW	1	0	2		
RETAINED	0	8	2	RETAINED	0	0	0		
LOST	0	1	2	LOST	0	0	0		
RATIO BOYS TO									
GIRLS			84.6%				15.4%		



BOYS & GIRLS_8 & UNDER				2 AND 2 CHALLENGE				
	12-13	13-14	14-15	14-15 GOAL	VS. GOAL	VS. ACTUAL	15-16 GOAL	
TOTAL	0	0	15	4	11	15	19	
NEW	0	0	15	2	13	15	17	
RETAINED	0	0	0	2	(2)	0	2	
LOST	0	0	3					

BOYS_8 & UNDER	BOYS_8 & UNDER				GIRLS_8 & UNDER				
	12-13	13-14	14-15		12-13	13-14	14-15		
TOTAL	0	0	12	TOTAL	0	0	3		
NEW	0	0	12	NEW	0	0	3		
RETAINED	0	0	0	RETAINED	0	0	0		
LOST	0	0	1	LOST	0	0	2		
RATIO BOYS TO									
GIRLS			80.0%				20.0%		

CAH1003 CALIFORNIA GOLDEN BEARS

BOYS & GIRLS_8 & UNDER				2 AND 2 CHALLENGE				
12-13 13-14 14-15			14-15 GOAL	VS. GOAL	VS. ACTUAL	15-16 GOAL		
TOTAL	22	25	26	29	(3)	1	30	
NEW	4	11	15	13	2	4	17	
RETAINED	18	14	11	16	(5)	(3)	13	
LOST	6	2	3					

BOYS_8 & UNDER				GIRLS_8 & UNDER			
	12-13	13-14	14-15		12-13	13-14	14-15
TOTAL	22	25	25	TOTAL	0	0	1
NEW	4	11	15	NEW	0	0	0
RETAINED	18	14	10	RETAINED	0	0	1
LOST	4	2	3	LOST	2	0	0
RATIO BOYS TO							
GIRLS			96.2%				3.8%

CAH3117 CALIFORNIA COUGARS

BOYS & GIRLS_8	& UNDER			2 AND 2 CHALLENGE			
	12-13	13-14	14-15	14-15 GOAL	VS. GOAL	VS. ACTUAL	15-16 GOAL
TOTAL	34	15	20	19	1	5	24
NEW	19	3	16	5	11	13	18
RETAINED	15	12	4	14	(10)	(8)	6
LOST	1	11	2				

BOYS_8 & UNDER				GIRLS_8 & UNDER			
	12-13	13-14	14-15		12-13	13-14	14-15
TOTAL	34	14	18	TOTAL	0	1	2
NEW	19	3	14	NEW	0	0	2
RETAINED	15	11	4	RETAINED	0	1	0
LOST	1	11	1	LOST	0	0	1
RATIO BOYS TO GIRLS			90.0%				10.0%



CAH3057 CAPITAL THUNDER YOUTH HOCKEY

BOYS & GIRLS_8	BOYS & GIRLS_8 & UNDER				2 AND 2 CHALLENGE				
	12-13	13-14	14-15	14-15 GOAL	VS. GOAL	VS. ACTUAL	15-16 GOAL		
TOTAL	8	6	5	10	(5)	(1)	9		
NEW	7	5	4	7	(3)	(1)	6		
RETAINED	1	1	1	3	(2)	0	3		
LOST	0	0	1						

BOYS_8 & UNDER	ł			GIRLS_8 & UNDER				
	12-13	13-14	14-15		12-13	13-14	14-15	
TOTAL	8	6	5	TOTAL	0	0	0	
NEW	7	5	4	NEW	0	0	0	
RETAINED	1	1	1	RETAINED	0	0	0	
LOST	0	0	1	LOST	0	0	0	
RATIO BOYS TO								
GIRLS			100.0%				0.0%	

CAH1147 CARLSBAD ICE TOWN YOUTH HOCKEY

BOYS & GIRLS_8	& UNDER			2 AND 2 CHALLENGE			
	12-13	13-14	14-15	14-15 GOAL	VS. GOAL	VS. ACTUAL	15-16 GOAL
TOTAL	0	0	18	4	14	18	22
NEW	0	0	18	2	16	18	20
RETAINED	0	0	0	2	(2)	0	2
LOST	0	0	2				

BOYS_8 & UNDER	1			GIRLS_8 & UNDER			
	12-13	13-14	14-15		12-13	13-14	14-15
TOTAL	0	0	18	TOTAL	0	0	0
NEW	0	0	18	NEW	0	0	0
RETAINED	0	0	0	RETAINED	0	0	0
LOST	0	0	0	LOST	0	0	2
RATIO BOYS TO							
GIRLS			100.0%				0.0%

CAH1160 CHANNEL ISLAND ICE CENTER

BOYS & GIRLS_8	BOYS & GIRLS_8 & UNDER			2 AND 2 CHALLENGE				
	12-13	13-14	14-15	14-15 GOAL	VS. GOAL	VS. ACTUAL	15-16 GOAL	
TOTAL	18	24	34	28	6	10	38	
NEW	10	16	17	18	(1)	1	19	
RETAINED	8	8	17	10	7	9	19	
LOST	7	4	4					

BOYS_8 & UNDER				GIRLS_8 & UNDER				
	12-13	13-14	14-15		12-13	13-14	14-15	
TOTAL	18	20	29	TOTAL	0	4	5	
NEW	10	12	16	NEW	0	4	1	
RETAINED	8	8	13	RETAINED	0	0	4	
LOST	7	4	4	LOST	0	0	0	
RATIO BOYS TO								
GIRLS			85.3%				14.7%	



CAH1065	CHANNEL	ISLAND RIPTIDE	=
CALITODO	CHANNEL	. ISLANU KIPI IUI	=

BOYS & GIRLS_8	BOYS & GIRLS_8 & UNDER				2 AND 2 CHALLENGE					
	12-13	13-14	14-15	14-15 GOAL	VS. GOAL	VS. ACTUAL	15-16 GOAL			
TOTAL	11	12	16	16	0	4	20			
NEW	6	11	11	13	(2)	0	13			
RETAINED	5	1	5	3	2	4	7			
LOST	1	0	3							

BOYS_8 & UNDER	l			GIRLS_8 & UNDER			
	12-13	13-14	14-15		12-13	13-14	14-15
TOTAL	11	12	14	TOTAL	0	0	2
NEW	6	11	9	NEW	0	0	2
RETAINED	5	1	5	RETAINED	0	0	0
LOST	1	0	3	LOST	0	0	0
RATIO BOYS TO							
GIRLS			87.5%				12.5%

CAH1026 DESERT BLAZE HOCKEY CLUB

BOYS & GIRLS_8	BOYS & GIRLS_8 & UNDER						(S. ACTUAL 15-16 GOAL (3) 15 (2) 8 (1) 7			
	12-13	13-14	14-15	14-15 GOAL	VS. GOAL	VS. ACTUAL	15-16 GOAL			
TOTAL	16	14	11	18	(7)	(3)	15			
NEW	16	8	6	10	(4)	(2)	8			
RETAINED	0	6	5	8	(3)	(1)	7			
LOST	0	3	4							

BOYS_8 & UNDER	BOYS_8 & UNDER			GIRLS_8 & UNDER				
	12-13	13-14	14-15	12-13 13-14 1				
TOTAL	15	14	10	TOTAL	1	0	1	
NEW	15	8	5	NEW	1	0	1	
RETAINED	0	6	5	RETAINED	0	0	0	
LOST	0	2	4	LOST	0	1	0	
RATIO BOYS TO								
GIRLS			90.9%				9.1%	

CAH1115 EAST WEST PALACE

C/ (1/1115		NOT THE TOTAL TH								
BOYS & GIRLS_8	BOYS & GIRLS_8 & UNDER									
12-13 13-14 14-15			14-15 GOAL	VS. GOAL	VS. ACTUAL	15-16 GOAL				
TOTAL	48	33	57	37	20	24	61			
NEW	30	11	37	13	24	26	39			
RETAINED	18	22	20	24	(4)	(2)	22			
LOST	9	11	4							

BOYS_8 & UNDER	BOYS_8 & UNDER			GIRLS_8 & UNDER			
	12-13	13-14	14-15		12-13	13-14	14-15
TOTAL	46	29	53	TOTAL	2	4	4
NEW	28	9	34	NEW	2	2	3
RETAINED	18	20	19	RETAINED	0	2	1
LOST	8	11	3	LOST	1	0	1
RATIO BOYS TO							
GIRLS			93.0%				7.0%



CAH3028	EJHC JR MONSTERS

BOYS & GIRLS_8	BOYS & GIRLS_8 & UNDER								
	12-13	13-14	14-15	14-15 GOAL	VS. GOAL	VS. ACTUAL	15-16 GOAL		
TOTAL	40	43	44	47	(3)	1	48		
NEW	19	16	21	18	3	5	23		
RETAINED	21	27	23	29	(6)	(4)	25		
LOST	16	8	4						

BOYS_8 & UNDER	BOYS_8 & UNDER			GIRLS_8 & UNDER			
	12-13	13-14	14-15		12-13	13-14	14-15
TOTAL	35	39	38	TOTAL	5	4	6
NEW	16	15	19	NEW	3	1	2
RETAINED	19	24	19	RETAINED	2	3	4
LOST	13	6	4	LOST	3	2	0
RATIO BOYS TO							
GIRLS			86.4%				13.6%

CAH1037 ESCONDIDO ICEOPLEX YOUTH

BOYS & GIRLS_8 8	BOYS & GIRLS_8 & UNDER									
	12-13	13-14	14-15	14-15 GOAL	VS. GOAL	VS. ACTUAL	15-16 GOAL			
TOTAL	86	133	109	137	(28)	(24)	113			
NEW	56	55	51	57	(6)	(4)	53			
RETAINED	30	78	58	80	(22)	(20)	60			
LOST	28	16	44							

BOYS_8 & UNDER	BOYS_8 & UNDER			GIRLS_8 & UNDER				
	12-13	13-14	14-15	12-13 13-14				
TOTAL	76	123	103	TOTAL	10	10	6	
NEW	48	54	49	NEW	8	1	2	
RETAINED	28	69	54	RETAINED	2	9	4	
LOST	25	15	43	LOST	3	1	1	
RATIO BOYS TO								
GIRLS			94.5%				5.5%	

CAH1182 ICE STATION VALENCIA

BOYS & GIRLS_8	BOYS & GIRLS_8 & UNDER						VS. ACTUAL 15-16 GOAL		
	12-13	13-14	14-15	14-15 GOAL	VS. GOAL	VS. ACTUAL	15-16 GOAL		
TOTAL	0	0	45	4	41	45	49		
NEW	0	0	27	2	25	27	29		
RETAINED	0	0	18	2	16	18	20		
LOST	0	0	10						

BOYS_8 & UNDER	BOYS_8 & UNDER			GIRLS_8 & UNDER			
	12-13	13-14	14-15		12-13	13-14	14-15
TOTAL	0	0	42	TOTAL	0	0	3
NEW	0	0	24	NEW	0	0	3
RETAINED	0	0	18	RETAINED	0	0	0
LOST	0	0	9	LOST	0	0	1
RATIO BOYS TO							
GIRLS			93.3%				6.7%



BOYS & GIRLS_8	& UNDER			2 AND 2 CHALLENGE			
	12-13	13-14	14-15	14-15 GOAL	VS. GOAL	VS. ACTUAL	15-16 GOAL
TOTAL	69	51	92	55	37	41	96
NEW	61	24	78	26	52	54	80
RETAINED	8	27	14	29	(15)	(13)	16
LOST	1	34	17				
		•	•		•	•	

BOYS_8 & UNDER	l			GIRLS_8 & UNDER				
	12-13	13-14	14-15		12-13	13-14	14-15	
TOTAL	58	45	82	TOTAL	11	6	10	
NEW	56	20	71	NEW	5	4	7	
RETAINED	2	25	11	RETAINED	6	2	3	
LOST	0	28	16	LOST	1	6	1	
RATIO BOYS TO								
GIRLS			89.1%				10.9%	

CAH1009 JUNIOR ICE DOGS

BOYS & GIRLS_8 8	& UNDER			2 AND 2 CHALLENGE			
	12-13	13-14	14-15	14-15 GOAL	VS. GOAL	VS. ACTUAL	15-16 GOAL
TOTAL	0	0	43	4	39	43	47
NEW	0	0	43	2	41	43	45
RETAINED	0	0	0	2	(2)	0	2
LOST	0	0	0				

BOYS_8 & UNDER	l			GIRLS_8 & UNDER				
	12-13	13-14	14-15		12-13	13-14	14-15	
TOTAL	0	0	43	TOTAL	0	0	0	
NEW	0	0	43	NEW	0	0	0	
RETAINED	0	0	0	RETAINED	0	0	0	
LOST	0	0	0	LOST	0	0	0	
RATIO BOYS TO								
GIRLS			100.0%				0.0%	

CAH1048 KERN COUNTY HOCKEY CLUB

BOYS & GIRLS_8	BOYS & GIRLS_8 & UNDER				2 AND 2 CHALLENGE					
	12-13	13-14	14-15	14-15 GOAL	VS. GOAL	VS. ACTUAL	15-16 GOAL			
TOTAL	11	23	27	27	0	4	31			
NEW	9	16	13	18	(5)	(3)	15			
RETAINED	2	7	14	9	5	7	16			
LOST	0	0	0							

BOYS_8 & UNDER	ł			GIRLS_8 & UNDER	UNDER			
	12-13	13-14	14-15		12-13	13-14	14-15	
TOTAL	10	20	24	TOTAL	1	3	3	
NEW	8	14	12	NEW	1	2	1	
RETAINED	2	6	12	RETAINED	0	1	2	
LOST	0	0	0	LOST	0	0	0	
RATIO BOYS TO								
GIRLS			88.9%				11.1%	



BOYS & GIRLS_8	& UNDER			2 AND 2 CHALLENGE						
	12-13	13-14	14-15	14-15 GOAL	VS. GOAL	VS. ACTUAL	15-16 GOAL			
TOTAL	0	0	32	4	28	32	36			
NEW	0	0	32	2	30	32	34			
RETAINED	0	0	0	2	(2)	0	2			
LOST	0	0	0							

BOYS_8 & UNDER	1			GIRLS_8 & UNDER				
	12-13	13-14	14-15		12-13	13-14	14-15	
TOTAL	0	0	31	TOTAL	0	0	1	
NEW	0	0	31	NEW	0	0	1	
RETAINED	0	0	0	RETAINED	0	0	0	
LOST	0	0	0	LOST	0	0	0	
RATIO BOYS TO								
GIRLS			96.9%				3.1%	

CAH1017 KROC SAINTS

BOYS & GIRLS_8	& UNDER			2 AND 2 CHALLENGE	2 AND 2 CHALLENGE			
	12-13	13-14	14-15	14-15 GOAL	VS. GOAL	VS. ACTUAL	15-16 GOAL	
TOTAL	0	57	44	61	(17)	(13)	48	
NEW	0	57	19	59	(40)	(38)	21	
RETAINED	0	0	25	2	23	25	27	
LOST	0	0	14					

BOYS_8 & UNDER	l			GIRLS_8 & UNDER				
	12-13	13-14	14-15		12-13	13-14	14-15	
TOTAL	0	51	33	TOTAL	0	6	11	
NEW	0	51	11	NEW	0	6	8	
RETAINED	0	0	22	RETAINED	0	0	3	
LOST	0	0	13	LOST	0	0	1	
RATIO BOYS TO								
GIRLS			75.0%				25.0%	

CAH1114 LA JOLLA JAGUARS

BOYS & GIRLS_8 8	& UNDER			2 AND 2 CHALLENGE				
	12-13	13-14	14-15	14-15 GOAL	VS. GOAL	VS. ACTUAL	15-16 GOAL	
TOTAL	13	17	37	21	16	20	41	
NEW	13	7	25	9	16	18	27	
RETAINED	0	10	12	12	0	2	14	
LOST	6	8	1					

BOYS_8 & UNDER	BOYS_8 & UNDER			GIRLS_8 & UNDER				
	12-13	13-14	14-15		12-13	13-14	14-15	
TOTAL	13	15	35	TOTAL	0	2	2	
NEW	13	7	24	NEW	0	0	1	
RETAINED	0	8	11	RETAINED	0	2	1	
LOST	6	8	1	LOST	0	0	0	
RATIO BOYS TO								
GIRLS			94.6%				5.4%	



CAH1112 LA KINGS VALLEY ICE

BOYS & GIRLS_8 & UNDER				2 AND 2 CHALLENGE							
	12-13	13-14	14-15	14-15 GOAL	VS. GOAL	VS. ACTUAL	15-16 GOAL				
TOTAL	0	0	21	4	17	21	25				
NEW	0	0	21	2	19	21	23				
RETAINED	0	0	0	2	(2)	0	2				
LOST	0	0	0								

BOYS_8 & UNDER	BOYS_8 & UNDER			GIRLS_8 & UNDER			
	12-13	13-14	14-15		12-13	13-14	14-15
TOTAL	0	0	19	TOTAL	0	0	2
NEW	0	0	19	NEW	0	0	2
RETAINED	0	0	0	RETAINED	0	0	0
LOST	0	0	0	LOST	0	0	0
RATIO BOYS TO							
GIRLS			90.5%				9.5%

CAH1104 LOS ANGELES JR KINGS

BOYS & GIRLS_8 & UNDER				2 AND 2 CHALLENGE				
	12-13	13-14	14-15	14-15 GOAL	VS. GOAL	VS. ACTUAL	15-16 GOAL	
TOTAL	77	56	42	60	(18)	(14)	46	
NEW	20	34	20	36	(16)	(14)	22	
RETAINED	57	22	22	24	(2)	0	24	
LOST	10	6	35					

BOYS_8 & UNDER	BOYS_8 & UNDER			GIRLS_8 & UNDER			
	12-13	13-14	14-15		12-13	13-14	14-15
TOTAL	73	55	42	TOTAL	4	1	0
NEW	20	34	20	NEW	0	0	0
RETAINED	53	21	22	RETAINED	4	1	0
LOST	9	6	35	LOST	1	0	0
RATIO BOYS TO							
GIRLS			100.0%				0.0%

CAH1109 MARINERS IN-HOUSE YOUTH HOCKEY

BOYS & GIRLS_8	BOYS & GIRLS_8 & UNDER				2 AND 2 CHALLENGE						
	12-13	13-14	14-15	14-15 GOAL	VS. GOAL	VS. ACTUAL	15-16 GOAL				
TOTAL	20	33	83	37	46	50	87				
NEW	11	26	58	28	30	32	60				
RETAINED	9	7	25	9	16	18	27				
LOST	18	11	10								

BOYS_8 & UNDER	BOYS_8 & UNDER				GIRLS_8 & UNDER				
12-13 13-14 14-15					12-13	13-14	14-15		
TOTAL	20	31	77	TOTAL	0	2	6		
NEW	11	25	54	NEW	0	1	4		
RETAINED	9	6	23	RETAINED	0	1	2		
LOST	17	11	8	LOST	1	0	2		
RATIO BOYS TO GIRLS			92.8%				7.2%		



CAH1035 MARINERS YOUTH HOCKEY

BOYS & GIRLS_8 & UNDER				2 AND 2 CHALLENGE			
	12-13	13-14	14-15	14-15 GOAL	VS. GOAL	VS. ACTUAL	15-16 GOAL
TOTAL	15	16	13	20	(7)	(3)	17
NEW	7	10	8	12	(4)	(2)	10
RETAINED	8	6	5	8	(3)	(1)	7
LOST	8	1	5				

BOYS_8 & UNDER	BOYS_8 & UNDER			GIRLS_8 & UNDER				
	12-13	13-14	14-15		12-13	13-14	14-15	
TOTAL	15	16	13	TOTAL	0	0	0	
NEW	7	10	8	NEW	0	0	0	
RETAINED	8	6	5	RETAINED	0	0	0	
LOST	8	1	5	LOST	0	0	0	
RATIO BOYS TO								
GIRLS			100.0%				0.0%	

CAH3151 NAZARETH ICE OASIS YOUTH HOCKEY

BOYS & GIRLS_8 & UNDER				2 AND 2 CHALLENGE				
	12-13	13-14	14-15	14-15 GOAL	VS. GOAL	VS. ACTUAL	15-16 GOAL	
TOTAL	18	25	29	29	0	4	33	
NEW	18	13	26	15	11	13	28	
RETAINED	0	12	3	14	(11)	(9)	5	
LOST	0	0	3					

BOYS_8 & UNDER	BOYS_8 & UNDER			GIRLS_8 & UNDER				
	12-13	13-14	14-15		12-13	13-14	14-15	
TOTAL	18	23	26	TOTAL	0	2	3	
NEW	18	11	24	NEW	0	2	2	
RETAINED	0	12	2	RETAINED	0	0	1	
LOST	0	0	3	LOST	0	0	0	
RATIO BOYS TO								
GIRLS			89.7%				10.3%	

CAH3085 OAKLAND BEARS HOCKEY CLUB

BOYS & GIRLS_8 & UNDER				2 AND 2 CHALLENGE				
	12-13	13-14	14-15	14-15 GOAL	VS. GOAL	VS. ACTUAL	15-16 GOAL	
TOTAL	20	27	63	31	32	36	67	
NEW	13	19	52	21	31	33	54	
RETAINED	7	8	11	10	1	3	13	
LOST	4	3	5					

BOYS_8 & UNDER	BOYS_8 & UNDER			GIRLS_8 & UNDER				
	12-13	13-14	14-15		12-13	13-14	14-15	
TOTAL	17	25	60	TOTAL	3	2	3	
NEW	12	19	49	NEW	1	0	3	
RETAINED	5	6	11	RETAINED	2	2	0	
LOST	4	3	5	LOST	0	0	0	
RATIO BOYS TO GIRLS			95.2%				4.8%	



CALIAGEA	ONITADIO FACIFO
CAH1061	ONTARIO EAGLES

BOYS & GIRLS_8	BOYS & GIRLS_8 & UNDER			2 AND 2 CHALLENGE				
	12-13	13-14	14-15	14-15 GOAL	VS. GOAL	VS. ACTUAL	15-16 GOAL	
TOTAL	13	12	25	16	9	13	29	
NEW	11	3	19	5	14	16	21	
RETAINED	2	9	6	11	(5)	(3)	8	
LOST	5	2	0					

BOYS_8 & UNDER	BOYS_8 & UNDER			GIRLS_8 & UNDER				
	12-13	13-14	14-15		12-13	13-14	14-15	
TOTAL	12	12	24	TOTAL	1	0	1	
NEW	10	3	18	NEW	1	0	1	
RETAINED	2	9	6	RETAINED	0	0	0	
LOST	5	1	0	LOST	0	1	0	
RATIO BOYS TO								
GIRLS			96.0%				4.0%	

CAH1170 ORANGE COUNTY HOCKEY YOUTH

BOYS & GIRLS_8	BOYS & GIRLS_8 & UNDER			2 AND 2 CHALLENGE				
	12-13	13-14	14-15	14-15 GOAL	VS. GOAL	VS. ACTUAL	15-16 GOAL	
TOTAL	26	42	12	46	(34)	(30)	16	
NEW	23	36	3	38	(35)	(33)	5	
RETAINED	3	6	9	8	1	3	11	
LOST	1	7	9					

BOYS_8 & UNDER				GIRLS_8 & UNDER				
	12-13	13-14	14-15		12-13	13-14	14-15	
TOTAL	25	41	12	TOTAL	1	1	0	
NEW	23	35	3	NEW	0	1	0	
RETAINED	2	6	9	RETAINED	1	0	0	
LOST	1	7	9	LOST	0	0	0	
RATIO BOYS TO								
GIRLS			100.0%				0.0%	

CAH1105 PASADENA HOCKEY ASSOCIATION

BOYS & GIRLS_8 8	BOYS & GIRLS_8 & UNDER				2 AND 2 CHALLENGE				
	12-13	13-14	14-15	14-15 GOAL	VS. GOAL	VS. ACTUAL	15-16 GOAL		
TOTAL	35	36	41	40	1	5	45		
NEW	28	26	14	28	(14)	(12)	16		
RETAINED	7	10	27	12	15	17	29		
LOST	7	15	7						

BOYS_8 & UNDER	1			GIRLS_8 & UNDER				
	12-13	13-14	14-15		12-13	13-14	14-15	
TOTAL	31	31	38	TOTAL	4	5	3	
NEW	25	24	13	NEW	3	2	1	
RETAINED	6	7	25	RETAINED	1	3	2	
LOST	6	14	6	LOST	1	1	1	
RATIO BOYS TO GIRLS			92.7%				7.3%	



CAH1041 RINKS YOUTH ICE HOCKEY ASSOCIATION

BOYS & GIRLS_8	BOYS & GIRLS_8 & UNDER			2 AND 2 CHALLENGE				
	12-13	13-14	14-15	14-15 GOAL	VS. GOAL	VS. ACTUAL	15-16 GOAL	
TOTAL	144	153	220	157	63	67	224	
NEW	83	83	147	85	62	64	149	
RETAINED	61	70	73	72	1	3	75	
LOST	51	64	54					

BOYS_8 & UNDER	BOYS_8 & UNDER			GIRLS_8 & UNDER				
	12-13	13-14	14-15		12-13	13-14	14-15	
TOTAL	122	133	203	TOTAL	22	20	17	
NEW	70	71	137	NEW	13	12	10	
RETAINED	52	62	66	RETAINED	9	8	7	
LOST	47	61	48	LOST	4	3	6	
RATIO BOYS TO								
GIRLS			92.3%				7.7%	

CAH1053 SAN DIEGO ICE ARENA YOUTH HOCKEY

BOYS & GIRLS_8 & UNDER				2 AND 2 CHALLENGE			
	12-13	13-14	14-15	14-15 GOAL	VS. GOAL	VS. ACTUAL	15-16 GOAL
TOTAL	85	67	9	71	(62)	(58)	13
NEW	39	30	5	32	(27)	(25)	7
RETAINED	46	37	4	39	(35)	(33)	6
LOST	10	19	50				

BOYS_8 & UNDER	BOYS_8 & UNDER			GIRLS_8 & UNDER				
	12-13	13-14	14-15		12-13	13-14	14-15	
TOTAL	80	63	7	TOTAL	5	4	2	
NEW	36	29	3	NEW	3	1	2	
RETAINED	44	34	4	RETAINED	2	3	0	
LOST	10	18	49	LOST	0	1	1	
RATIO BOYS TO								
GIRLS			77.8%				22.2%	

CAH1022 SAN DIEGO ICE ARENA ADULT

BOYS & GIRLS_8 & UNDER				2 AND 2 CHALLENGE							
	12-13	13-14	14-15	14-15 GOAL	VS. GOAL	VS. ACTUAL	15-16 GOAL				
TOTAL	0	69	61	73	(12)	(8)	65				
NEW	0	69	30	71	(41)	(39)	32				
RETAINED	0	0	31	2	29	31	33				
LOST	0	0	24								

BOYS_8 & UNDER	BOYS_8 & UNDER			GIRLS_8 & UNDER				
	12-13	13-14	14-15	12-13 13-14 1				
TOTAL	0	65	57	TOTAL	0	4	4	
NEW	0	65	27	NEW	0	4	3	
RETAINED	0	0	30	RETAINED	0	0	1	
LOST	0	0	24	LOST	0	0	0	
RATIO BOYS TO								
GIRLS			93.4%				6.6%	



CAH1123	SAN DIFGO IR GULLS

BOYS & GIRLS_8	BOYS & GIRLS_8 & UNDER			2 AND 2 CHALLENGE				
	12-13	13-14	14-15	14-15 GOAL	VS. GOAL	VS. ACTUAL	15-16 GOAL	
TOTAL	17	12	22	16	6	10	26	
NEW	11	3	15	5	10	12	17	
RETAINED	6	9	7	11	(4)	(2)	9	
LOST	1	21	1					

BOYS_8 & UNDER	BOYS_8 & UNDER			GIRLS_8 & UNDER				
	12-13	13-14	14-15	12-13 13-14				
TOTAL	16	12	21	TOTAL	1	0	1	
NEW	10	3	14	NEW	1	0	1	
RETAINED	6	9	7	RETAINED	0	0	0	
LOST	1	21	1	LOST	0	0	0	
RATIO BOYS TO								
GIRLS			95.5%				4.5%	

CAH3088 SANTA ROSA JUNIOR HOCKEY CLUB

BOYS & GIRLS_8 8	BOYS & GIRLS_8 & UNDER			2 AND 2 CHALLENGE				
	12-13	13-14	14-15	14-15 GOAL	VS. GOAL	VS. ACTUAL	15-16 GOAL	
TOTAL	47	53	30	57	(27)	(23)	34	
NEW	18	32	0	34	(34)	(32)	2	
RETAINED	29	21	30	23	7	9	32	
LOST	14	11	15					

BOYS_8 & UNDER			GIRLS_8 & UNDER				
	12-13	13-14	14-15		14-15		
TOTAL	42	49	26	TOTAL	5	4	4
NEW	16	29	0	NEW	2	3	0
RETAINED	26	20	26	RETAINED	3	1	4
LOST	14	9	15	LOST	0	2	0
RATIO BOYS TO							
GIRLS			86.7%				13.3%

CAH3026 SCVHA

BOYS & GIRLS_8 & UNDER			2 AND 2 CHALLENGE				
	12-13	13-14	14-15	14-15 GOAL	VS. GOAL	VS. ACTUAL	15-16 GOAL
TOTAL	20	16	14	20	(6)	(2)	18
NEW	16	11	9	13	(4)	(2)	11
RETAINED	4	5	5	7	(2)	0	7
LOST	3	2	2				

BOYS_8 & UNDER			GIRLS_8 & UNDER				
	12-13	13-14	14-15		12-13	13-14	14-15
TOTAL	20	16	13	TOTAL	0	0	1
NEW	16	11	8	NEW	0	0	1
RETAINED	4	5	5	RETAINED	0	0	0
LOST	3	2	2	LOST	0	0	0
RATIO BOYS TO							
GIRLS			92.9%				7.1%



CAH3063	SF SABERCATS YOUTH HOCKEY

BOYS & GIRLS_8 & UNDER			2 AND 2 CHALLENGE				
	12-13	13-14	14-15	14-15 GOAL	VS. GOAL	VS. ACTUAL	15-16 GOAL
TOTAL	27	28	34	32	2	6	38
NEW	15	13	22	15	7	9	24
RETAINED	12	15	12	17	(5)	(3)	14
LOST	5	1	1				

BOYS_8 & UNDER			GIRLS_8 & UNDER					
	12-13	13-14	14-15	12-13 13-14				
TOTAL	25	28	34	TOTAL	2	0	0	
NEW	14	13	22	NEW	1	0	0	
RETAINED	11	15	12	RETAINED	1	0	0	
LOST	4	1	1	LOST	1	0	0	
RATIO BOYS TO								
GIRLS			100.0%				0.0%	

CAH3134 SHARKS ICE AT SAN JOSE YOUTH

BOYS & GIRLS_8 8	BOYS & GIRLS_8 & UNDER				2 AND 2 CHALLENGE			
	12-13	13-14	14-15	14-15 GOAL	VS. GOAL	VS. ACTUAL	15-16 GOAL	
TOTAL	166	204	265	208	57	61	269	
NEW	88	123	154	125	29	31	156	
RETAINED	78	81	111	83	28	30	113	
LOST	21	33	30					

BOYS_8 & UNDER	BOYS_8 & UNDER			GIRLS_8 & UNDER				
	12-13	13-14	14-15		12-13	13-14	14-15	
TOTAL	153	189	239	TOTAL	13	15	26	
NEW	81	113	137	NEW	7	10	17	
RETAINED	72	76	102	RETAINED	6	5	9	
LOST	20	33	29	LOST	1	0	1	
RATIO BOYS TO								
GIRLS			90.2%				9.8%	

CAH3162 SJJS GIRLS WOMEN HOCKEY CLUB

BOYS & GIRLS_8	BOYS & GIRLS_8 & UNDER				2 AND 2 CHALLENGE						
	12-13	13-14	14-15	14-15 GOAL	VS. GOAL	VS. ACTUAL	15-16 GOAL				
TOTAL	14	15	12	19	(7)	(3)	16				
NEW	12	11	6	13	(7)	(5)	8				
RETAINED	2	4	6	6	0	2	8				
LOST	6	2	3								

BOYS_8 & UNDER	BOYS_8 & UNDER			GIRLS_8 & UNDER				
	12-13	13-14	14-15		12-13	13-14	14-15	
TOTAL	2	1	0	TOTAL	12	14	12	
NEW	1	1	0	NEW	11	10	6	
RETAINED	1	0	0	RETAINED	1	4	6	
LOST	0	1	0	LOST	6	1	3	
RATIO BOYS TO								
GIRLS			0.0%				100.0%	



CAH3185 SOUTH LAKE TAHOE AMATEUR HOCKEY ASSN

BOYS & GIRLS_8	BOYS & GIRLS_8 & UNDER			2 AND 2 CHALLENGE				
	12-13	13-14	14-15	14-15 GOAL	VS. GOAL	VS. ACTUAL	15-16 GOAL	
TOTAL	22	27	23	31	(8)	(4)	27	
NEW	7	15	11	17	(6)	(4)	13	
RETAINED	15	12	12	14	(2)	0	14	
LOST	9	5	3					

BOYS_8 & UNDER	BOYS_8 & UNDER			GIRLS_8 & UNDER				
	12-13	13-14	14-15		12-13	13-14	14-15	
TOTAL	20	24	21	TOTAL	2	3	2	
NEW	6	13	10	NEW	1	2	1	
RETAINED	14	11	11	RETAINED	1	1	1	
LOST	9	5	3	LOST	0	0	0	
RATIO BOYS TO								
GIRLS			91.3%				8.7%	

CAH1996 SOUTHERN CALIFORNIA SLED

BOYS & GIRLS_8 8	BOYS & GIRLS_8 & UNDER				2 AND 2 CHALLENGE				
	12-13	13-14	14-15	14-15 GOAL	VS. GOAL	VS. ACTUAL	15-16 GOAL		
TOTAL	0	0	6	4	2	6	10		
NEW	0	0	3	2	1	3	5		
RETAINED	0	0	3	2	1	3	5		
LOST	0	0	0						

BOYS_8 & UNDER	BOYS_8 & UNDER			GIRLS_8 & UNDER				
	12-13	13-14	14-15		12-13	13-14	14-15	
TOTAL	0	0	3	TOTAL	0	0	3	
NEW	0	0	2	NEW	0	0	1	
RETAINED	0	0	1	RETAINED	0	0	2	
LOST	0	0	0	LOST	0	0	0	
RATIO BOYS TO								
GIRLS			50.0%				50.0%	

CAH3086 STOCKTON JR COLTS

		0.000									
BOYS & GIRLS_8	BOYS & GIRLS_8 & UNDER				2 AND 2 CHALLENGE						
	12-13	13-14	14-15	14-15 GOAL	VS. GOAL	VS. ACTUAL	15-16 GOAL				
TOTAL	0	0	13	4	9	13	17				
NEW	0	0	13	2	11	13	15				
RETAINED	0	0	0	2	(2)	0	2				
LOST	0	0	12								

BOYS_8 & UNDER	BOYS_8 & UNDER				GIRLS_8 & UNDER				
	12-13	13-14	14-15		12-13	13-14	14-15		
TOTAL	0	0	13	TOTAL	0	0	0		
NEW	0	0	13	NEW	0	0	0		
RETAINED	0	0	0	RETAINED	0	0	0		
LOST	0	0	11	LOST	0	0	1		
RATIO BOYS TO GIRLS			100.0%				0.0%		



CAH3087	TRI-VALLEY MINOR HOCKEY ASSOCIATION
---------	-------------------------------------

BOYS & GIRLS_8	& UNDER			2 AND 2 CHALLENGE				
	12-13	13-14	14-15	14-15 GOAL	VS. GOAL	VS. ACTUAL	15-16 GOAL	
TOTAL	78	93	98	97	1	5	102	
NEW	37	43	49	45	4	6	51	
RETAINED	41	50	49	52	(3)	(1)	51	
LOST	20	9	5					

BOYS_8 & UNDER	BOYS_8 & UNDER			GIRLS_8 & UNDER				
	12-13	13-14	14-15		12-13	13-14	14-15	
TOTAL	76	80	85	TOTAL	2	13	13	
NEW	36	31	43	NEW	1	12	6	
RETAINED	40	49	42	RETAINED	1	1	7	
LOST	20	8	3	LOST	0	1	2	
RATIO BOYS TO								
GIRLS			86.7%				13.3%	

CAH1064 TSC-YOUTH TOYOTA SPORTS CENTER

BOYS & GIRLS_8 8	& UNDER			2 AND 2 CHALLENGE	NGE			
	12-13	13-14	14-15	14-15 GOAL	VS. GOAL	VS. ACTUAL	15-16 GOAL	
TOTAL	123	55	101	59	42	46	105	
NEW	84	41	58	43	15	17	60	
RETAINED	39	14	43	16	27	29	45	
LOST	60	86	24					

BOYS_8 & UNDER	BOYS_8 & UNDER			GIRLS_8 & UNDER				
	12-13	13-14	14-15		12-13	13-14	14-15	
TOTAL	115	51	95	TOTAL	8	4	6	
NEW	80	37	55	NEW	4	4	3	
RETAINED	35	14	40	RETAINED	4	0	3	
LOST	56	80	21	LOST	4	6	3	
RATIO BOYS TO								
GIRLS			94.1%				5.9%	

CAH3001 VACAVILLE JETS HOCKEY CLUB

BOYS & GIRLS_8	& UNDER			2 AND 2 CHALLENGE						
	12-13	13-14	14-15	14-15 GOAL	VS. GOAL	VS. ACTUAL	15-16 GOAL			
TOTAL	16	14	20	18	2	6	24			
NEW	7	7	9	9	0	2	11			
RETAINED	9	7	11	9	2	4	13			
LOST	5	11	5							

BOYS_8 & UNDER	BOYS_8 & UNDER			GIRLS_8 & UNDER				
	12-13	13-14	14-15		12-13	13-14	14-15	
TOTAL	16	13	20	TOTAL	0	1	0	
NEW	7	6	9	NEW	0	1	0	
RETAINED	9	7	11	RETAINED	0	0	0	
LOST	5	11	5	LOST	0	0	0	
RATIO BOYS TO								
GIRLS			100.0%				0.0%	



CAH1179 VALLENCIA EXPRESS

BOYS & GIRLS_8	BOYS & GIRLS_8 & UNDER				2 AND 2 CHALLENGE				
	12-13	13-14	14-15	14-15 GOAL	VS. GOAL	VS. ACTUAL	15-16 GOAL		
TOTAL	24	29	20	33	(13)	(9)	24		
NEW	16	17	6	19	(13)	(11)	8		
RETAINED	8	12	14	14	0	2	16		
LOST	5	0	6						

BOYS_8 & UNDER	BOYS_8 & UNDER			GIRLS_8 & UNDER				
	12-13	13-14	14-15		12-13	13-14	14-15	
TOTAL	21	26	18	TOTAL	3	3	2	
NEW	13	15	6	NEW	3	2	0	
RETAINED	8	11	12	RETAINED	0	1	2	
LOST	4	0	6	LOST	1	0	0	
RATIO BOYS TO								
GIRLS			90.0%				10.0%	

CAH1021 WEST VALLEY WOLVES

BOYS & GIRLS_8	& UNDER			2 AND 2 CHALLENGE	IGE			
	12-13	13-14	14-15	14-15 GOAL	VS. GOAL	VS. ACTUAL	15-16 GOAL	
TOTAL	20	13	32	17	15	19	36	
NEW	12	5	15	7	8	10	17	
RETAINED	8	8	17	10	7	9	19	
LOST	4	5	5					

BOYS_8 & UNDER	BOYS_8 & UNDER			GIRLS_8 & UNDER				
	12-13	13-14	14-15		12-13	13-14	14-15	
TOTAL	20	13	30	TOTAL	0	0	2	
NEW	12	5	15	NEW	0	0	0	
RETAINED	8	8	15	RETAINED	0	0	2	
LOST	4	5	4	LOST	0	0	1	
RATIO BOYS TO								
GIRLS			93.8%				6.3%	

CAH1107 WILDCATS HOCKEY

BOYS & GIRLS_8	BOYS & GIRLS_8 & UNDER			2 AND 2 CHALLENGE				
	12-13	13-14	14-15	14-15 GOAL	VS. GOAL	VS. ACTUAL	15-16 GOAL	
TOTAL	55	50	42	54	(12)	(8)	46	
NEW	47	33	16	35	(19)	(17)	18	
RETAINED	8	17	26	19	7	9	28	
LOST	3	16	38					

BOYS_8 & UNDER	BOYS_8 & UNDER			GIRLS_8 & UNDER				
	12-13	13-14	14-15		12-13	13-14	14-15	
TOTAL	53	49	37	TOTAL	2	1	5	
NEW	45	33	15	NEW	2	0	1	
RETAINED	8	16	22	RETAINED	0	1	4	
LOST	3	16	37	LOST	0	0	1	
RATIO BOYS TO								
GIRLS			88.1%				11.9%	