











































**Age Groups - TriClub Results**
**1.- Total Tri Training (91271 points)**





















Start #	Athlete	AG	Country				Time	AGR
1	126 Laura Fairhurst	F40-44	 - GBR	00:31:25	02:40:23	01:47:37	05:05:54	3500
2	181 Frances Recchia	F50-54	 - GBR	00:34:27	02:52:04	01:57:29	05:34:37	3500
3	113 Alison Buckley	F55-59	 - GBR	00:38:17	02:50:30	02:00:51	05:40:13	3466
4	205 Dean Hanwell	M35-39	 - GBR	00:31:24	02:28:33	01:21:18	04:27:24	3445
5	188 James Smith	M25-29	 - GBR	00:31:44	02:21:05	01:26:00	04:25:29	3392
6	198 Daniel Hind	M35-39	 - GBR	00:34:31	02:19:14	01:30:28	04:30:40	3386
7	162 Phil Boyd	M50-54	 - GBR	00:29:46	02:28:14	01:30:20	04:34:42	3383
8	167 Phil Murphy	M40-44	 - GBR	00:28:13	02:22:18	01:34:57	04:31:12	3290
9	127 Laura Gray	F25-29	 - GBR	00:28:41	02:41:24	01:33:42	04:49:27	3283
10	204 Jennifer Fernando	F30-34	 - GBR	00:31:51	02:41:55	01:32:25	04:52:02	3259
11	196 Kieran Morris	M18-24	 - GBR	00:24:43	02:19:06	01:53:19	04:42:31	3242
12	161 Oliver Mountstephens	M30-34	 - GBR	00:28:14	02:28:18	01:28:24	04:31:11	3133
13	109 Andy Mault	M45-49	 - GBR	00:34:22	02:31:41	01:40:13	04:53:13	3114
14	190 Jessica Haney	F30-34	 - GBR	00:28:58	02:46:06	01:41:00	05:02:02	3079
15	194 Jamie Chatfield	M50-54	 - GBR	00:34:59	02:33:45	01:39:46	04:57:00	2981
16	197 Tammy Lee	F45-49	 - GBR	00:38:02	02:56:03	02:06:25	05:49:08	2873
17	200 Ellie Hunter	F25-29	 - GBR	00:27:03	02:51:45	01:45:18	05:12:47	2863
18	179 Rob Gevaux	M50-54	 - GBR	00:35:54	02:41:04	01:39:02	05:04:12	2852
19	182 Chris Recchia	M50-54	 - GBR	00:40:36	02:33:55	01:44:40	05:07:43	2788
20	180 Gavin Davies	M35-39	 - GBR	00:37:16	02:36:10	01:43:52	05:04:31	2777
21	203 Emily Grandfield	F25-29	 - GBR	00:29:30	02:54:48	01:46:39	05:18:45	2756
22	423 Lisa Edwards	F55-59	 - GBR	00:39:52	02:55:07	02:34:17	06:20:12	2746
23	192 Will Herbert	M40-44	 - GBR	00:31:09	02:52:49	01:41:50	05:15:14	2497
24	178 Leanne Kelsall	F30-34	 - GBR	00:28:55	03:03:04	01:54:35	05:37:18	2444
25	189 Rachel Howarth	F35-39	 - GBR	00:32:44	03:07:15	02:05:43	05:57:20	2346
26	183 Ian Barton	M50-54	 - GBR	00:37:24	02:41:59	02:04:20	05:35:04	2296
27	195 Danny Kelly	M50-54	 - GBR	00:35:19	02:47:05	02:05:02	05:36:38	2268
28	201 Miroslav Voitkevich	M30-34	 - GBR	00:36:53	02:37:48	01:57:56	05:21:04	2235
29	193 Kerry Hughes	F50-54	 - GBR	00:46:01	03:20:26	02:27:58	06:47:41	2184
30	187 Paul Nicholls	M55-59	 - GBR	00:44:31	02:50:02	02:12:38	06:01:53	1913
31	191 Andrew Austin	M50-54	 - GBR	00:40:09	02:59:41	02:21:54	06:12:20	1625
32	186 Bryn North	M40-44	 - GBR	00:37:55	02:48:31	02:29:20	06:07:18	1560
33	199 Tara Dootson	F25-29	 - GBR	00:43:53	03:23:48	02:49:02	07:07:40	795

**2.- Stafford Triathlon Club (42355 points)**




















Start #	Athlete	AG	Country				Time	AGR
1	218 Jon Weavell	M50-54	 - GBR	00:36:50	02:33:58	01:34:51	04:53:05	3052
2	219 Josie Mullane	F35-39	 - GBR	00:32:18	02:54:30	01:52:01	05:28:28	2866
3	159 Ian Barnes	M40-44	 - GBR	00:30:55	02:40:17	01:47:35	05:06:37	2652
4	231 Calum Gorman	M25-29	 - GBR	00:30:23	02:40:44	01:55:46	05:15:42	2488
5	210 Adam Snowden	M45-49	 - GBR	00:37:59	02:53:21	01:58:20	05:38:26	2300
6	212 George Goodwin	M30-34	 - GBR	00:38:33	02:50:20	01:43:02	05:19:22	2265
7	220 Rebecca Hemmings	F25-29	 - GBR	00:36:51	03:02:59	02:10:27	05:58:40	2037

## Age Groups - TriClub Results




### 2.- Stafford Triathlon Club (42355 points)

Start #	Athlete	AG	Country				Time	AGR
8	211 Jessica Mackay	F45-49	 - GBR	00:46:12	03:06:15	02:32:48	06:36:28	2021
9	225 Sue Bennett	F50-54	 - GBR	00:39:03	03:27:12	02:34:35	06:57:32	2007
10	215 Craig Young	M50-54	 - GBR	00:39:50	02:54:17	02:10:39	05:55:32	1928
11	227 Simon Bromley	M45-49	 - GBR	00:32:49	03:03:55	02:12:05	05:59:27	1922
12	229 Dean Edwards	M35-39	 - GBR	00:39:16	02:57:38	02:13:31	05:56:10	1847
13	217 Dan Wheawall	M30-34	 - GBR	00:34:52	02:54:26	02:09:49	05:46:40	1774
14	232 Enya Collier	F18-24	 - GBR	00:42:02	03:11:01	02:18:29	06:22:35	1772
15	440 Izzy Mears	F25-29	 - GBR	00:35:15	03:11:35	02:18:55	06:14:29	1752
16	224 Charlotte Hubble	F25-29	 - GBR	00:32:25	03:16:28	02:19:03	06:17:02	1706
17	222 Iain Stamp	M40-44	 - GBR	00:38:43	02:56:06	02:22:23	06:08:43	1534
18	214 Michael Johnson	M50-54	 - GBR	00:40:25	03:05:46	02:31:52	06:29:31	1316
19	213 Simon Rowland	M40-44	 - GBR	00:38:55	03:11:03	02:25:29	06:29:21	1163
20	208 Slav Wojcik	M40-44	 - GBR	00:38:46	03:02:19	02:41:25	06:35:18	1056
21	209 Joanne Whitehouse	F50-54	 - GBR	00:51:03	03:51:38	03:10:57	08:04:44	797
22	221 Adam Bushnell	M30-34	 - GBR	00:41:36	03:17:46	02:40:36	06:53:37	700
23	226 Mark Bradley	M50-54	 - GBR	00:42:00	03:28:13	02:59:09	07:23:58	700
24	216 Tom Perry	M30-34	 - GBR	00:48:57	03:36:38	02:58:35	07:42:25	700

### 3.- Tb-Triathlon (33930 points)

Start #	Athlete	AG	Country				Time	AGR
1	106 Tom Bill	M30-34	 - GBR	00:26:17	02:19:00	01:23:58	04:13:52	3444
2	107 Jasper Hall	M25-29	 - GBR	00:32:09	02:27:23	01:32:43	04:38:03	3166
3	246 Harry Jones	M25-29	 - GBR	00:32:41	02:28:22	01:31:12	04:38:59	3149
4	242 Jack Casey	M18-24	 - GBR	00:35:36	02:29:46	01:42:16	04:53:59	3035
5	250 Tom Imlah	M30-34	 - GBR	00:35:07	02:38:54	01:47:56	05:09:22	2445
6	241 William Moore	M30-34	 - GBR	00:39:05	02:47:11	01:38:37	05:16:57	2309
7	245 Brad Roeton	M25-29	 - GBR	00:37:39	02:45:42	02:01:41	05:31:24	2205
8	248 Charlotte Kirby	F35-39	 - GBR	00:37:41	03:10:47	02:10:48	06:12:05	2081
9	249 Adam Yates	M25-29	 - GBR	00:33:39	02:47:15	02:15:47	05:46:20	1937
10	237 Toby Buckley	M30-34	 - GBR		02:55:08	01:57:41	05:42:02	1857
11	239 Craig Tokeley	M40-44	 - GBR	00:36:33	02:51:41	02:18:22	05:56:24	1756
12	247 Andrew Kirkbride	M35-39	 - GBR	00:40:39	03:13:14	02:08:47	06:15:07	1506
13	243 Darren Mottershead	M50-54	 - GBR	00:38:40	02:52:32	02:46:42	06:26:46	1365
14	244 Grant Cunningham	M35-39	 - GBR	00:39:01	03:17:34	02:18:32	06:25:44	1315
15	238 Dominic Gibson	M45-49	 - GBR	00:35:46	03:03:37	02:46:48	06:37:55	1230
16	240 Olivia Shone	F30-34	 - GBR	00:41:00	03:39:13	02:17:35	06:50:19	1130

### 4.- Myprocoach (12996 points)










Start #	Athlete	AG	Country				Time	AGR
1	1182 James Mason	M45-49	 - GBR	00:42:11	02:37:43	01:46:15	05:14:54	2724
2	433 Gonçalo Alves	M35-39	 - PRT	00:31:22	03:00:01	02:04:10	05:44:48	2051
3	977 Eric Delmont	M55-59	 - GBR	00:40:14	02:59:47	02:06:27	06:00:00	1947
4	307 Samantha Matthews	F30-34	 - GBR	00:38:03	03:06:34	02:09:45	06:08:34	1881

## Age Groups - TriClub Results










### 4.- Myprocoach (12996 points)

Start #	Athlete	AG	Country				Time	AGR
5	509 Matthew Robinson	M35-39	 - GBR	00:46:15	02:56:32	02:13:10	06:07:49	1637
6	525 Oliver Whiting	M30-34	 - GBR	00:33:22	03:01:13	02:05:01	05:54:23	1635
7	1257 Ricardo Dagge	M30-34	 - PRT	00:39:52	03:17:38	02:11:36	06:22:57	1121



### 5.- Raf Triathlon (12870 points)

Start #	Athlete	AG	Country				Time	AGR
1	446 Jack Hindle	M25-29	 - GBR	00:25:20	02:32:38	01:19:49	04:24:28	3410
2	386 William Jackson	M30-34	 - GBR	00:32:04	02:42:00	01:35:46	04:56:12	2682
3	345 Luke Knight	M18-24	 - GBR	00:36:15	02:46:54	02:04:02	05:40:52	2192
4	482 Alex Smallshaw	M35-39	 - GBR	00:35:35	02:54:39	02:08:58	05:47:51	1997
5	558 Redford Mabeth	M25-29	 - GBR	00:40:12	03:13:11	02:13:50	06:21:02	1312
6	1309 William Daulby	M25-29	 - GBR	00:41:20	03:14:02	02:16:20	06:23:00	1277










### 6.- Mersey Tri (9077 points)

Start #	Athlete	AG	Country				Time	AGR
1	1312 Lee Steadman	M35-39	 - GBR	00:35:34	02:36:18	01:47:26	05:06:25	2742
2	1048 Martin Pritchard-Howarth	M55-59	 - GBR	00:38:33	02:46:39	02:15:04	05:50:02	2126
3	1066 Mark Eldor	M40-44	 - GBR	00:52:36	02:55:55	02:05:48	06:06:58	1566
4	1052 Branwell Spencer	M50-54	 - GBR	00:42:02	03:06:24	02:30:43	06:33:35	1243
5	1046 Jon Cavanagh	M25-29	 - GBR	00:45:02	03:39:17	02:17:23	07:00:53	700
6	1239 Graeme Powell	M35-39	 - GBR	00:41:57	04:00:49	03:15:47	08:22:01	700

### 7.- Huddersfield Triathlon Club (8909 points)

Start #	Athlete	AG	Country				Time	AGR
1	129 Dinah Coggon	F50-54	 - GBR	00:34:51	02:56:06	02:00:12	05:38:55	3422
2	144 Mark Booth	M50-54	 - GBR	00:34:54	02:49:27	01:35:07	05:08:23	2776
3	124 John Levick	M55-59	 - GBR	00:33:01	02:46:21	01:50:29	05:17:35	2711

### 8.- Armbands & Stabilisers Tri Club (8738 points)

Start #	Athlete	AG	Country				Time	AGR
1	504 Alex Cockcroft	M30-34	 - GBR	00:40:02	03:03:35	01:39:52	05:35:37	1973
2	963 Harry Jeffries	M25-29	 - GBR	00:34:00	03:02:35	02:00:16	05:47:00	1925
3	962 Alanah Wilkinson	F25-29	 - GBR	00:48:04	03:13:13	02:15:44	06:29:33	1481
4	506 Luke Suares-Whaley	M30-34	 - GBR	00:39:38	03:19:09	01:54:51	06:04:58	1445
5	965 Brianna Smith	F25-29	 - GBR	00:43:18	03:41:09	02:05:31	06:44:25	1214
6	826 Joshua Hathaway	M30-34	 - GBR	00:44:00	03:45:44	02:17:01	07:03:44	700

### 9.- Chester Triathlon Club (8516 points)










Start #	Athlete	AG	Country				Time	AGR
1	122 Scott Whittlestone	M50-54	 - GBR	00:32:47	02:30:10	01:29:25	04:43:27	3225
2	1071 Claire Williams	F40-44	 - GBR	00:32:35	02:44:53	01:57:55	05:23:39	3180
3	1351 Matt Parsons	M45-49	 - GBR	00:38:00	02:58:28	01:59:05	05:48:56	2111

### 10.- Team Passion Fit (8458 points)

## Age Groups - TriClub Results

Start #	Athlete	AG	Country				Time	AGR
1 429	Becky Boret	F50-54	 - GBR	00:38:15	03:02:00	02:06:44	05:57:35	3086
2 426	Michelle Jackson	F50-54	 - GBR	00:35:42	03:00:02	02:31:42	06:16:20	2749
3 134	Iain Yarranton	M50-54	 - GBR	00:31:06	02:32:38	02:04:19	05:16:53	2623





### 11.- Team New2Tri (8427 points)

Start #	Athlete	AG	Country				Time	AGR
1 710	Lauren Turley	F30-34	 - GBR	00:33:57	02:56:02	01:47:53	05:25:50	2650
2 709	Zach Smallbone	M30-34	 - GBR	00:35:39	02:40:39	01:58:53	05:22:42	2205
3 554	Rebecca Taylor-Barnes	F25-29	 - GBR	00:40:15	03:19:48	02:22:32	06:32:55	1421
4 375	Matthew Beere	M35-39	 - GBR	00:42:20	03:21:34	02:38:22	06:57:02	751
5 940	Andrew Mandefield	M40-44	 - GBR	00:49:03	03:21:08	02:40:07	07:04:55	700
6 391	Mark Halstead	M45-49	 - GBR	00:58:28	03:59:01	03:05:34	08:18:33	700

### 12.- Triworks Edinburgh (8225 points)

Start #	Athlete	AG	Country				Time	AGR
1 716	Simon Peltenburg	M45-49	 - GBR	00:28:34	02:25:29	01:33:49	04:33:56	3461
2 569	Joe Malone	M40-44	 - GBR	00:31:41	02:45:07	01:48:26	05:12:20	2549
3 444	Steven Hendrie	M30-34	 - GBR	00:34:59	02:49:49	01:46:45	05:22:10	2215

### 13.- Off That Couch Fitness (8146 points)

Start #	Athlete	AG	Country				Time	AGR
1 1098	Rebecca Kirvan-Rodgers	F40-44	 - GBR	00:38:18	02:54:44	01:59:26	05:40:51	2870
2 143	Remi Simpson	F25-29	 - GBR	00:34:47	03:00:50	01:56:52	05:39:57	2374
3 890	Chris Brown	M35-39	 - GBR	00:31:35	02:54:24	02:05:12	05:39:59	2138
4 812	Roo Butterill	M50-54	 - GBR	00:44:49	03:14:18	02:47:02	07:00:12	764








### 14.- Brighton Tri Club (8132 points)

Start #	Athlete	AG	Country				Time	AGR
1 515	Gemma Freeman	F35-39	 - GBR	00:33:49	02:39:30	01:41:00	05:01:11	3357
2 516	Zak Newman	M50-54	 - GBR	00:36:15	02:34:22	01:48:41	05:06:23	2812
3 520	Vince Freeman	M40-44	 - GBR	00:35:43	02:43:30	02:15:52	05:44:53	1963

### 15.- Clapham Chasers (7945 points)

Start #	Athlete	AG	Country				Time	AGR
1 1023	Elly Sykes	F25-29	 - GBR	00:30:50	02:38:51	01:38:54	04:55:23	3176
2 1273	Beth Port	F25-29	 - GBR	00:33:42	03:01:04	01:39:42	05:24:04	2660
3 1276	David Blondell	M45-49	 - NZL	00:37:11	02:51:40	02:55:13	06:35:39	1271
4 1024	Nicholas Matthews	M25-29	 - GBR	00:37:33	03:07:30	02:49:16	06:47:21	838

### 16.- Newcastle (Staffs) Tri Club (7890 points)





Start #	Athlete	AG	Country				Time	AGR
1 956	William Slater	M18-24	 - GBR	00:34:30	02:57:43	01:45:29	05:31:58	2352
2 329	Edward Cross	M55-59	 - GBR	00:42:34	02:58:48	02:04:54	05:59:50	1950
3 971	Philip Boland	M50-54	 - GBR	00:51:39	03:05:46	02:08:45	06:19:49	1490
4 305	Tony Salter	M55-59	 - GBR	00:47:22	03:16:56	02:14:05	06:30:30	1398

## Age Groups - TriClub Results

### 16.- Newcastle (Staffs) Tri Club (7890 points)

Start #	Athlete	AG	Country				Time	AGR
5 382	Charlotte Clayton	F30-34	 - GBR	00:39:54	03:34:59	02:57:27	07:24:55	700

### 17.- Royal Navy Triathlon (7666 points)

Start #	Athlete	AG	Country				Time	AGR
1 318	Darren Lunn	M40-44	 - GBR	00:35:39	02:35:43	01:33:08	04:56:21	2837
2 999	Jonathan Bird	M55-59	 - GBR	00:39:04	02:59:39	02:01:03	05:51:14	2105
3 536	Martin Hawkins	M40-44	 - GBR	00:35:37	02:55:37	02:04:31	05:48:13	1903
4 690	Stephen Martindale	M40-44	 - GBR	00:42:47	03:04:36	02:49:12	06:48:20	821







### 18.- Endurance Hub Tri Team (7656 points)

Start #	Athlete	AG	Country				Time	AGR
1 653	Leeanne Barber	F45-49	 - GBR	00:38:50	02:48:25	01:56:10	05:31:45	3186
2 1246	James Owen	M30-34	 - GBR	00:27:04	02:27:26	01:35:17	04:36:02	3045
3 1225	Nathan Marlor	M30-34	 - GBR	00:35:38	03:05:45	01:56:31	06:06:02	1425




### 19.- Leigh Harriers Athletic And Triathlon Club (6677 points)

Start #	Athlete	AG	Country				Time	AGR
1 723	Dee Allen	F30-34	 - GBR	00:30:39	02:37:25	01:24:48	04:38:39	3500
2 115	James Budge	M30-34	 - GBR	00:30:52	02:24:11	01:27:27	04:28:43	3177






### 20.- Tricentraluk (6511 points)

Start #	Athlete	AG	Country				Time	AGR
1 1395	George Martindale	M30-34	 - GBR	00:29:22	02:15:59	01:19:57	04:10:48	3500
2 1231	James Astbury	M30-34	 - GBR	00:38:37	02:42:13	02:07:11	05:37:02	1947
3 395	Anurag Gupta	M40-44	 - IND	00:57:07	03:02:39	02:17:00	06:34:52	1064

### 21.- Teme Leisure Tri Club (6439 points)

Start #	Athlete	AG	Country				Time	AGR
1 133	David Virden	M60-64	 - GBR	00:36:50	02:56:47	02:05:05	05:47:14	2906
2 1306	Paul Jennings	M50-54	 - GBR	00:32:46	03:00:29	02:20:36	06:03:18	1788
3 713	Rob Williams	M40-44	 - GBR	00:45:27	03:01:40	01:58:22	05:57:02	1745

### 22.- Bedford Harriers Ac (6413 points)

Start #	Athlete	AG	Country				Time	AGR
1 128	Dea Ditchfield	F55-59	 - GBR	00:36:38	03:02:05	01:50:12	05:38:21	3500
2 665	Ian Joyce	M60-64	 - GBR	00:39:32	02:50:47	02:05:48	05:46:52	2913

### 23.- Skb Racing Triathlon Team (6320 points)

Start #	Athlete	AG	Country				Time	AGR
1 105	Laura Heinonen	F35-39	 - FIN	00:30:42	02:38:49	01:37:35	04:53:16	3500
2 131	Kari Heinonen	M35-39	 - FIN	00:33:16	02:39:34	01:42:23	05:02:06	2820







### 24.- Swansea Vale Tri (6184 points)






## Age Groups - TriClub Results

Start #	Athlete	AG	Country				Time	AGR
1 152	Daren Davies	M40-44	 - GBR	00:35:15	02:28:06	01:29:26	04:40:44	3118
2 1153	Kyle Evans	M35-39	 - GBR	00:35:02	02:51:42	01:48:45	05:27:21	2366
3 731	Adam Rudall	M30-34	 - GBR	00:44:42	03:58:38	02:54:50	07:52:21	700

### 25.- Hampstead Triathlon Club (5910 points)

Start #	Athlete	AG	Country				Time	AGR
1 531	Steve Hill	M30-34	 - GBR	00:35:49	02:44:17	01:37:46	05:08:04	2469
2 533	Alexander Novicov	M35-39	 - CYP	00:37:23	03:07:39	01:53:18	05:52:45	1908
3 675	Cosimo Cherubini	M30-34	 - ITA	00:38:10	03:08:48	01:59:31	06:00:03	1533

### 26.- Three Counties Triathletes (5843 points)

Start #	Athlete	AG	Country				Time	AGR
1 1287	Andy Moran	M45-49	 - GBR	00:31:04	02:25:15	01:29:37	04:31:49	3500
2 1292	Louise Gubb	F45-49	 - GBR	00:33:47	03:35:45	01:59:07	06:18:35	2343



### 27.- Trisudbury (5689 points)

Start #	Athlete	AG	Country				Time	AGR
1 528	Joanne Pollett	F35-39	 - GBR	00:34:10	02:54:10	01:47:37	05:23:49	2950
2 538	Simon Miles	M35-39	 - GBR	00:36:29	02:39:39	01:43:50	05:06:35	2739

### 28.- Hereford Triathlon Club (5641 points)

Start #	Athlete	AG	Country				Time	AGR
1 1109	Giles Stokes	M45-49	 - GBR	00:42:09	02:57:54	02:04:14	05:54:59	2003
2 921	Darren Gibbons	M35-39	 - GBR	00:41:20	03:05:47	01:52:19	05:48:56	1977
3 1034	Mike Howard	M45-49	 - GBR	00:36:19	03:06:51	02:17:34	06:13:59	1661



### 29.- Tridubai (5603 points)

Start #	Athlete	AG	Country				Time	AGR
1 410	Sam Westhead	M55-59	 - GBR	00:38:51	02:42:21	01:39:08	05:07:15	2897
2 1099	Laura Friend	F35-39	 - ZAF	00:33:42	02:52:06	02:02:26	05:37:21	2706




### 30.- Optima Racing Team (Uk) (5578 points)

Start #	Athlete	AG	Country				Time	AGR
1 117	Lori Westcott	F40-44	 - GBR	00:29:55	02:44:58	01:45:57	05:08:37	3451
2 517	Samuel Crocker	M35-39	 - USA	00:39:21	02:58:47	01:52:09	05:40:35	2127

### 31.- Chippenham Triathlon Club (5487 points)

Start #	Athlete	AG	Country				Time	AGR
1 912	Mark Clayton	M60-64	 - GBR	00:32:01	02:54:13	02:01:06	05:36:15	3104
2 1149	Christine Mardle	F40-44	 - GBR	00:35:08	03:07:29	02:16:22	06:07:55	2383

### 32.- Ipswich Triathlon Club (5373 points)

Start #	Athlete	AG	Country				Time	AGR
1 135	Chris Tye	M55-59	 - GBR	00:34:42	02:40:38	01:36:07	05:01:32	2999
2 915	Daren Allen	M55-59	 - GBR	00:37:14	02:51:06	01:58:12	05:36:16	2374

## Age Groups - TriClub Results


### 33.- Telford Triathlon Club (5283 points)

Start #	Athlete	AG	Country				Time	AGR
1 768	Alex Hall	M30-34	 - GBR	00:34:15	02:37:42	01:37:58	04:56:22	2679
2 154	Paul Smith	M50-54	 - GBR	00:33:53	02:44:20	01:51:59	05:17:56	2604

### 34.- Brownlee Fitness (5057 points)

Start #	Athlete	AG	Country				Time	AGR
1 607	Lee Hewitt	M30-34	 - GBR	00:29:21	02:26:08	01:43:19	04:45:31	2875
2 150	Sam Bacon	M40-44	 - GBR	00:32:52	02:45:10	02:07:41	05:32:43	2182

### 35.- Yfenni Triathlon (4935 points)

Start #	Athlete	AG	Country				Time	AGR
1 646	Julie Davies	F50-54	 - GBR	00:50:52	03:29:53	02:19:11	06:54:00	2071
2 479	Zoe Anderson	F50-54	 - GBR	00:37:22	03:39:01	02:59:35	07:28:10	1456
3 480	Lorraine Wadley	F40-44	 - GBR	00:37:55	03:37:23	02:34:23	07:02:05	1408

### 36.- Sisu Racing (4906 points)

Start #	Athlete	AG	Country				Time	AGR
1 421	Paul Hewett	M35-39	 - GBR	00:30:46	02:41:57	01:38:10	04:58:08	2891
2 475	Sadie Barron	F45-49	 - GBR	00:51:50	03:12:43	02:20:33	06:36:49	2015




### 37.- Dctriathlon (4836 points)

Start #	Athlete	AG	Country				Time	AGR
1 137	Guto Jones	M25-29	 - GBR	00:35:25	02:36:29	01:39:23	04:59:01	2788
2 503	Abbie Sims	F25-29	 - GBR	00:35:32	02:56:47	02:17:52	05:58:04	2048



### 38.- Ful-On Tri (4701 points)

Start #	Athlete	AG	Country				Time	AGR
1 573	Dan Connell	M30-34	 - GBR	00:38:44	02:47:57	01:36:11	05:11:58	2399
2 1369	Harry Pacitti	M18-24	 - GBR	00:29:59	02:44:58	02:12:22	05:34:45	2302

### 39.- Tri-Anglia (4678 points)

Start #	Athlete	AG	Country				Time	AGR
1 1391	Annie Martin	F50-54	 - GBR	00:46:16	03:17:08	02:19:36	06:31:23	2478
2 839	Nick Warren	M30-34	 - GBR	00:36:43	03:06:47	02:13:20	06:06:40	1414
3 1021	Jon Shooter	M45-49	 - GBR	00:45:02	03:32:00	02:29:45	07:02:34	786

### 40.- Team Oxygenaddict (4513 points)

Start #	Athlete	AG	Country				Time	AGR
1 1218	Stacie Hodge	F30-34	 - GBR	00:37:10	02:50:56	02:09:14	05:45:50	2290
2 587	Richard Alcock	M55-59	 - GBR	00:44:51	02:49:05	02:01:41	05:44:41	2223

### 41.- Army Triathlon Association (4440 points)

Start #	Athlete	AG	Country				Time	AGR
1 1304	Chris Walton	M30-34	 - GBR	00:39:26	02:36:58	01:36:16	04:59:55	2615

## Age Groups - TriClub Results

### 41.- Army Triathlon Association (4440 points)

Start #	Athlete	AG	Country				Time	AGR
2 771	John Alecock	M50-54	- GBR	00:38:34	02:49:54	02:23:04	06:01:15	1825

### 42.- Southampton Triathlon Club (4311 points)

Start #	Athlete	AG	Country				Time	AGR
1 954	Scott Baxendale-White	M40-44	- GBR	00:35:08	02:45:34	01:52:15	05:30:56	2214
2 1211	Kleanthis Temiroglou	M25-29	- GRC	00:33:18	02:51:38	01:58:47	05:37:26	2097

### 43.- Havering Tri (4194 points)

Start #	Athlete	AG	Country				Time	AGR
1 855	Mark Birrell	M55-59	- GBR	00:35:55	02:52:03	01:36:12	05:13:07	2791
2 1107	Matt Schofield	M40-44	- GBR	00:42:13	03:07:40	02:14:52	06:16:01	1403

### 44.- Chasewater Tri Club (4109 points)

Start #	Athlete	AG	Country				Time	AGR
1 458	Elspeth Adamson-Woods	F30-34	- GBR	00:39:28	03:01:51	01:59:53	05:50:11	2212
2 469	Richard Harbron	M50-54	- GBR	00:46:06	03:07:33	02:41:43	06:49:30	956
3 1114	Abigail Wilkes	F30-34	- GBR	00:39:55	03:32:08	02:36:20	07:00:48	941

### 45.- Cork Triathlon Club (4042 points)

Start #	Athlete	AG	Country				Time	AGR
1 747	Eddie Butt	M45-49	- IRL	00:35:51	02:42:07	01:42:32	05:08:40	2836
2 756	Stephen Mohally	M40-44	- IRL	00:37:49	03:01:05	02:34:50	06:26:56	1206

### 46.- The Stp Collective (3944 points)

Start #	Athlete	AG	Country				Time	AGR
1 878	Fiona Houston	F40-44	- GBR	00:33:15	03:19:06	02:02:18	06:08:43	2369
2 1179	Ella Webley	F40-44	- GBR	00:47:30	03:41:51	02:47:05	07:31:41	875
3 733	Rebecca Green	F35-39	- GBR	00:47:07	03:59:33	02:57:22	08:11:34	700

### 47.- Windrush Triathlon Club (3897 points)

Start #	Athlete	AG	Country				Time	AGR
1 1255	Luke Kevan	M45-49	- GBR	00:34:08	02:56:07	02:09:04	05:48:05	2127
2 864	Matthew Brady	M25-29	- GBR	00:39:50	03:00:25	02:06:47	05:55:35	1770

### 48.- Derby Triathlon Club (3891 points)

Start #	Athlete	AG	Country				Time	AGR
1 754	Sarah Watts	F35-39	- GBR	00:35:47	02:47:28	01:40:01	05:10:24	3191
2 380	Daniel Brunning	M30-34	- GBR	00:38:30	03:36:41	02:20:59	06:52:15	700

### 49.- Monifieth Triathlon Club M3 (3500 points)

Start #	Athlete	AG	Country				Time	AGR
1 119	Robert Harrison	M50-54	- GBR	00:31:13	02:25:02	01:25:45	04:28:12	3500

### 49.- Team Orion (3500 points)



## Age Groups - TriClub Results

Start #	Athlete	AG	Country				Time	AGR
1 171	Jasmine Holmes	F18-24	 - GBR	00:27:11	02:37:12	01:35:23	04:46:35	3500

### 49.- Fremantle Triathlon Club (3500 points)

Start #	Athlete	AG	Country				Time	AGR
1 804	Tim Howley	M60-64	 - AUS	00:30:20	02:38:52	01:57:06	05:14:16	3500

### 49.- Stratford Upon Avon Triathlon Club (3500 points)

Start #	Athlete	AG	Country				Time	AGR
1 114	Emma Bexson	F45-49	 - GBR	00:32:42	02:49:47	01:40:50	05:14:19	3500

### 49.- Triavalon Club (3500 points)

Start #	Athlete	AG	Country				Time	AGR
1 298	Sherry Grewal	F60-64	 - CAN	00:42:21	03:42:15	02:35:26	07:12:19	3500

### 54.- Halo Id (3446 points)

Start #	Athlete	AG	Country				Time	AGR
1 132	Mark Fanning	M35-39	 - GBR	00:31:30	02:27:02	01:22:35	04:27:21	3446

### 55.- Picky Ambassadors (3440 points)

Start #	Athlete	AG	Country				Time	AGR
1 895	Matthias Wuest	M25-29	 - USA	00:27:51	02:24:34	01:23:52	04:22:47	3440

### 56.- Belvoir Triathlon Club (3422 points)

Start #	Athlete	AG	Country				Time	AGR
1 994	Paul Scott	M55-59	 - GBR	00:47:45	02:57:04	02:02:15	06:01:12	1925
2 992	Paul Smith	M50-54	 - GBR	00:44:40	02:48:49	02:25:38	06:19:26	1497


### 57.- Team Rugby Triathlon Club (3420 points)

Start #	Athlete	AG	Country				Time	AGR
1 967	Tony Johnson	M70-74	 - GBR	00:37:36	03:39:01	03:06:26	07:41:45	1900
2 360	Michael Langman	M50-54	 - GBR	00:44:21	03:06:54	02:13:41	06:18:11	1520

### 58.- Sytri (Shrewsbury Triathlon Uk) (3402 points)

Start #	Athlete	AG	Country				Time	AGR
1 588	Scott Bass	M35-39	 - GBR	00:40:39	02:41:26	01:54:58	05:28:29	2345
2 552	Richard Davies	M30-34	 - GBR	00:43:14	03:18:36	02:14:12	06:26:29	1057

### 59.- Westcroft Triathlon Club (3400 points)

Start #	Athlete	AG	Country				Time	AGR
1 1278	Ben James	M25-29	 - GBR	00:29:34	02:45:40	01:46:51	05:09:24	2601
2 933	Andy Long	M55-59	 - GBR	00:50:54	03:18:54	02:34:43	07:03:46	799

### 60.- Braveheart Racing (3285 points)

Start #	Athlete	AG	Country				Time	AGR
1 678	Henrietta Aitken	F40-44	 - GBR	00:32:54	02:51:57	01:44:46	05:17:48	3285

## Age Groups - TriClub Results

### 61.- Bayside Tri (3253 points)

Start #	Athlete	AG	Country				Time	AGR
1	483 Hayden Young	M40-44	 - GBR	00:40:10	02:47:52	01:57:00	05:37:02	2105
2	484 Christopher Mcfaul	M50-54	 - GBR	00:44:33	03:17:52	02:18:28	06:38:50	1148

### 62.- Wyn Republic (3238 points)

Start #	Athlete	AG	Country				Time	AGR
1	170 Mark Moloney	M40-44	 - IRL	00:28:58	02:32:15	01:25:38	04:34:03	3238

### 63.- Precision Race Team (3208 points)

Start #	Athlete	AG	Country				Time	AGR
1	478 Wayne Thursting	M55-59	 - GBR	00:31:36	02:27:26	01:44:51	04:49:58	3208

### 64.- Cr@Ptri (3205 points)

Start #	Athlete	AG	Country				Time	AGR
1	112 Emma Edworthy	F50-54	 - GBR	00:37:58	03:02:20	02:00:56	05:51:00	3205

### 65.- Tri-1St (3181 points)

Start #	Athlete	AG	Country				Time	AGR
1	118 Annie Byrne	F30-34	 - GBR	00:26:47	02:52:36	01:29:46	04:56:22	3181

### 66.- Team Carling (3172 points)

Start #	Athlete	AG	Country				Time	AGR
1	619 Jonathan Tindall	M35-39	 - GBR	00:33:17	02:34:30	01:28:06	04:42:34	3172

### 67.- Thetriguys (3155 points)

Start #	Athlete	AG	Country				Time	AGR
1	775 Elijah King	M25-29	 - GBR	00:28:31	02:25:22	01:38:25	04:38:37	3155

### 68.- Aycliffe Tri Club (3122 points)

Start #	Athlete	AG	Country				Time	AGR
1	419 David Wilkin	M45-49	 - GBR	00:36:46	02:52:36	01:58:24	05:38:23	2301
2	418 Richie Johnson	M50-54	 - GBR	00:42:55	03:19:45	02:38:50	06:57:01	821

### 69.- Jersey Tri Club (3111 points)

Start #	Athlete	AG	Country				Time	AGR
1	1333 Laurie Corbel	M18-24	 - JEY	00:30:43	02:33:28	01:38:39	04:49:48	3111

### 70.- Trinergy (3086 points)




Start #	Athlete	AG	Country				Time	AGR
1	910 Mariusz Burzycki	M45-49	 - POL	00:34:25	02:33:57	01:39:27	04:54:48	3086

### 71.- Team B3 (3079 points)

Start #	Athlete	AG	Country				Time	AGR
1	125 Ben Parker	M25-29	 - GBR	00:35:26	02:28:42	01:30:49	04:42:51	3079

## Age Groups - TriClub Results

### 72.- Team Milton Keynes (3077 points)

Start #	Athlete	AG	Country				Time	AGR
1 879	Joel Harfield	M25-29	 - GBR	00:32:11	02:59:24	02:22:57	06:06:04	1581
2 1168	Hilary Hutchinson	F45-49	 - GBR	00:42:54	03:17:42	02:45:29	07:05:38	1496

### 73.- Brat Club (Uk) (3068 points)

Start #	Athlete	AG	Country				Time	AGR
1 460	Richard Attwell	M35-39	 - GBR	00:43:20	03:10:41	02:00:57	06:06:07	1668
2 308	Carl Horton	M55-59	 - GBR	00:55:16	03:51:38	02:40:23	07:37:21	700
3 438	Steven Hodson	M40-44	 - GBR	00:42:59	03:55:38	02:55:16	07:52:40	700

### 74.- Drc Tri (2975 points)

Start #	Athlete	AG	Country				Time	AGR
1 153	Lee Morgan	M35-39	 - GBR	00:31:11	02:27:07	01:47:51	04:53:29	2975

### 75.- Kerhuon Triathlon (2959 points)

Start #	Athlete	AG	Country				Time	AGR
1 922	Bryan Minne	M30-34	 - FRA	00:33:24	02:35:09	01:24:57	04:40:50	2959

### 76.- St Helens Tri (2949 points)

Start #	Athlete	AG	Country				Time	AGR
1 389	Barry Parker	M40-44	 - GBR	00:36:54	03:04:41	02:00:03	05:52:58	1818
2 338	Paul McGregor	M60-64	 - GBR	00:59:45	03:22:21	02:46:31	07:25:52	1131

### 77.- Vector Racing (2942 points)

Start #	Athlete	AG	Country				Time	AGR
1 1377	Alessandro Marvaldi	M40-44	 - ITA	00:29:01	02:30:37	01:43:00	04:50:30	2942

### 78.- Velo\_Clinic (2936 points)

Start #	Athlete	AG	Country				Time	AGR
1 783	Teresa Robbins	F50-54	 - GBR	00:38:50	02:59:15	02:18:32	06:05:54	2936

### 79.- Stirling Triathlon Club (2894 points)

Start #	Athlete	AG	Country				Time	AGR
1 796	Cameron Burt	M35-39	 - GBR	00:31:14	02:37:25	01:42:15	04:57:59	2894

### 80.- Hadleigh Hares Ac (2877 points)

Start #	Athlete	AG	Country				Time	AGR
1 561	Deborah Stewart	F60-64	 - GBR	00:52:17	03:42:02	02:58:46	07:46:53	2877

### 81.- Tri Academy Squad (2863 points)

Start #	Athlete	AG	Country				Time	AGR
1 644	Magaly Mailland	F50-54	 - FRA	00:40:54	03:03:15	02:16:29	06:10:00	2863

### 82.- Sisu-Training (2836 points)

## Age Groups - TriClub Results

Start #	Athlete	AG	Country				Time	AGR
1 1275	Carl Gergs	M25-29	 - DEU	00:32:02	02:35:46	01:41:27	04:56:21	2836

### 83.- My Training Day (2825 points)

Start #	Athlete	AG	Country				Time	AGR
1 123	Timothy Barrow	M35-39	 - ZAF	00:32:24	02:37:46	01:43:49	05:01:48	2825

### 84.- Trythan (2820 points)

Start #	Athlete	AG	Country				Time	AGR
1 530	David Ferris	M40-44	 - GBR	00:31:16	02:31:56	01:45:18	04:57:18	2820

### 85.- Nuclear Phoenix (2756 points)

Start #	Athlete	AG	Country				Time	AGR
1 121	Nick Day	M40-44	 - GBR	00:36:52	02:28:51	01:47:03	05:00:52	2756

### 86.- Mvh Triathlon Club (2647 points)

Start #	Athlete	AG	Country				Time	AGR
1 279	Andrea Beaty	F55-59	 - GBR	00:53:39	03:11:14	02:06:23	06:25:42	2647

### 87.- Riot Racing Club (2639 points)

Start #	Athlete	AG	Country				Time	AGR
1 1035	Jose Miguel Cortes Gonzalez	M40-44	 - ESP	00:31:20	02:43:41	01:43:20	05:07:22	2639

### 88.- Lemon Grass Triathlon Team (2636 points)

Start #	Athlete	AG	Country				Time	AGR
1 764	Thibaut Minguet	M40-44	 - FRA	00:34:13	02:49:05	01:36:52	05:07:30	2636

### 89.- Nuneaton Triathlon Club (2624 points)

Start #	Athlete	AG	Country				Time	AGR
1 671	Jack Easthope	M35-39	 - GBR	00:37:45	02:44:56	01:42:08	05:13:00	2624

### 90.- Wigan Wheelers Triathlon Club (2623 points)

Start #	Athlete	AG	Country				Time	AGR
1 477	Tim Riding	M55-59	 - GBR	00:41:02	02:44:23	01:48:27	05:22:28	2623

### 91.- Gog Triathlon Club (2587 points)

Start #	Athlete	AG	Country				Time	AGR
1 1290	Lee Evans	M45-49	 - GBR	00:36:35	02:41:21	01:55:47	05:22:30	2587

### 92.- Mid Sussex Triathlon Club (2584 points)

Start #	Athlete	AG	Country				Time	AGR
1 777	James Martin	M35-39	 - GBR	00:34:44	02:51:43	01:39:58	05:15:12	2584

### 93.- Tri Limits (2565 points)

Start #	Athlete	AG	Country				Time	AGR
1 640	Clare Mcgee	F40-44	 - IRL	00:45:03	03:17:50	02:24:18	06:40:36	1795

## Age Groups - TriClub Results




### 93.- Tri Limits (2565 points)

Start #	Athlete	AG	Country				Time	AGR
2 643	Julie Flood	F45-49	 - IRL	00:58:43	03:54:10	02:35:44	07:45:58	770

### 94.- Peter Lloyd Coaching @Trilloidy (2530 points)

Start #	Athlete	AG	Country				Time	AGR
1 566	Nia Davies	F30-34	 - GBR	00:34:02	02:51:16	02:00:14	05:32:32	2530

### 95.- North Bolton Tri (2526 points)

Start #	Athlete	AG	Country				Time	AGR
1 1122	Jen Edlington	F45-49	 - GBR	00:44:42	03:31:46	02:53:57	07:26:12	1126
2 1113	Chris Aspinall	M40-44	 - GBR	00:45:21	03:16:19	02:46:01	07:02:30	700
3 1127	Martin Taylor	M55-59	 - GBR	00:40:40	03:34:36	02:53:59	07:26:15	700

### 96.- Portsmouth Triathletes (2520 points)

Start #	Athlete	AG	Country				Time	AGR
1 565	Sophie Needham	F35-39	 - GBR	00:35:39	02:58:30	02:02:30	05:47:41	2520

### 97.- Tri-Force Triathlon Club (2498 points)

Start #	Athlete	AG	Country				Time	AGR
1 1108	Stefan Rares Fabian	M35-39	 - ROU	00:45:09	03:01:40	01:59:03	05:58:52	1798
2 757	Chris Palmer	M40-44	 - GBR	00:40:43	03:43:13	02:20:30	06:55:41	700

### 98.- Cybelé (2461 points)

Start #	Athlete	AG	Country				Time	AGR
1 1378	Becky Brookes	F35-39	 - GBR	00:39:52	03:02:11	01:56:28	05:50:58	2461

### 99.- Endure Iq Squad (2457 points)

Start #	Athlete	AG	Country				Time	AGR
1 1380	Matthew Julier	M45-49	 - GBR	00:33:26	03:01:24	01:45:28	05:29:43	2457

### 100.- Enduro Team (2439 points)

Start #	Athlete	AG	Country				Time	AGR
1 252	Lee Spendlove	M45-49	 - GBR	00:38:32	02:36:48	02:06:12	05:30:44	2439

### 101.- Tri Fitness Performance (2409 points)

Start #	Athlete	AG	Country				Time	AGR
1 136	Louise Plevin	F35-39	 - GBR	00:36:25	03:04:40	02:04:29	05:53:50	2409

### 102.- Aura Triathlon Coaching (2365 points)

Start #	Athlete	AG	Country				Time	AGR
1 364	Andrew Bull	M40-44	 - GBR	00:30:33	02:57:54	01:44:23	05:22:33	2365

### 103.- Team Mk (2361 points)

Start #	Athlete	AG	Country				Time	AGR
---------	---------	----	---------	---	---	---	------	-----



## Age Groups - TriClub Results

### 103.- Team Mk (2361 points)

Start #	Athlete	AG	Country				Time	AGR
1 1174	Gary Hutchinson	M45-49	 - GBR	00:36:35	02:53:00	01:51:17	05:35:04	2361

### 104.- Leighton Buzzard Triathlon Club (2353 points)

Start #	Athlete	AG	Country				Time	AGR
1 803	Kyle Burgess	M25-29	 - GBR	00:39:01	02:48:29	01:46:48	05:23:11	2353

### 105.- Lincoln Triathlon Club (2348 points)

Start #	Athlete	AG	Country				Time	AGR
1 174	Anthony Tc Gerundini	M50-54	 - GBR	00:45:15	02:59:48	01:36:16	05:32:12	2348

### 106.- Team Tri Guru Triathlon Club (2344 points)

Start #	Athlete	AG	Country				Time	AGR
1 145	Paul Cane	M55-59	 - GBR	00:35:53	03:04:07	02:26:58	06:20:32	1577
2 763	Carl Wilson	M45-49	 - GBR	00:43:22	03:14:48	02:42:48	07:03:36	767

### 107.- Kinetic Sports (2337 points)

Start #	Athlete	AG	Country				Time	AGR
1 1222	Thomas Sherratt	M30-34	 - GBR	00:34:25	02:51:11	01:39:24	05:15:22	2337

### 108.- Courbevoie Triathlon (2276 points)

Start #	Athlete	AG	Country				Time	AGR
1 946	Etienne Remond	M35-39	 - FRA	00:42:59	02:49:56	01:52:10	05:32:18	2276

### 109.- Greenwich Tritons (2274 points)

Start #	Athlete	AG	Country				Time	AGR
1 1274	Amelia Wainwright	F25-29	 - GBR	00:34:30	03:00:50	02:01:17	05:45:30	2274

### 110.- Tri Training Harder (2259 points)

Start #	Athlete	AG	Country				Time	AGR
1 163	Stephen Pate	M50-54	 - GBR	00:37:13	02:48:49	01:59:06	05:37:08	2259

### 111.- Swim-1St Tri Club (2222 points)

Start #	Athlete	AG	Country				Time	AGR
1 1370	Carl Wright	M40-44	 - GBR	00:37:23	02:46:04	01:58:07	05:30:32	2222

### 112.- Team Huub (2172 points)

Start #	Athlete	AG	Country				Time	AGR
1 1089	Lee Barnfield	M45-49	 - GBR	00:35:51	02:57:55	02:01:51	05:45:33	2172

### 113.- Mptc (2150 points)

Start #	Athlete	AG	Country				Time	AGR
1 1348	John Church	M25-29	 - GBR	00:28:13	02:53:40	02:04:43	05:34:28	2150

### 114.- Athelite Triathlon Club (2146 points)

## Age Groups - TriClub Results

Start #	Athlete	AG	Country				Time	AGR
1 157	Wilson Kane	M55-59	 - GBR	00:35:51	02:47:19	02:16:36	05:48:56	2146

### 115.- Nantwich Triathlon Club (2116 points)

Start #	Athlete	AG	Country				Time	AGR
1 822	Samantha Lee	F40-44	 - GBR	00:50:52	03:17:22	02:40:16	07:01:39	1416
2 850	Paul McIntyre	M45-49	 - GBR	00:43:51	03:18:34	02:58:11	07:20:24	700

### 116.- Nottingham Triathlon Club (2092 points)

Start #	Athlete	AG	Country				Time	AGR
1 862	Tom Fell	M18-24	 - GBR	00:35:50	03:03:57	01:55:59	05:46:23	2092

### 117.- Manchester Triathlon Club (2071 points)

Start #	Athlete	AG	Country				Time	AGR
1 1241	Frances Barrand	F30-34	 - GBR	00:36:39	02:59:44	02:12:21	05:58:00	2071

### 118.- Melbourne Triathlon Club Inc (2061 points)

Start #	Athlete	AG	Country				Time	AGR
1 567	Ruichao Zhu	M18-24	 - CHN	00:41:49	02:57:20	01:59:41	05:48:06	2061

### 119.- B-Fit Racers (2056 points)

Start #	Athlete	AG	Country				Time	AGR
1 1338	Chris Mackay	M40-44	 - GBR	00:46:53	02:48:55	01:49:44	05:39:44	2056

### 120.- Rockingham Triathlon Club (2017 points)

Start #	Athlete	AG	Country				Time	AGR
1 797	Mark Jenkins	M45-49	 - AUS	00:39:54	03:00:37	02:01:07	05:54:11	2017

### 121.- Br Performance (2010 points)

Start #	Athlete	AG	Country				Time	AGR
1 660	Thomas Whitfield	M35-39	 - ARE	00:37:31	02:56:37	02:02:26	05:47:07	2010

### 122.- Serpentine (1982 points)

Start #	Athlete	AG	Country				Time	AGR
1 378	Mark Cogan	M60-64	 - GBR	00:47:20	03:13:10	02:21:35	06:38:35	1982

### 123.- Wikiwiki Tri Team (1916 points)

Start #	Athlete	AG	Country				Time	AGR
1 1014	Nicholas Plummer	M35-39	 - GBR	00:47:47	02:45:31	02:04:26	05:52:18	1916

### 124.- Harlow Tri Club (1913 points)

Start #	Athlete	AG	Country				Time	AGR
1 385	James Dowsett	M40-44	 - GBR	00:37:57	03:02:02	01:56:24	05:47:41	1913

### 125.- Grimsby Triathlon Club (1690 points)

Start #	Athlete	AG	Country				Time	AGR
---------	---------	----	---------	---	---	---	------	-----

## Age Groups - TriClub Results

### 125.- Grimsby Triathlon Club (1690 points)

Start #	Athlete	AG	Country				Time	AGR
1 1142	Paul Cockram	M35-39	 - GBR	00:39:49	03:02:41	02:07:10	06:04:52	1690

### 126.- Celtic Tri (1635 points)

Start #	Athlete	AG	Country				Time	AGR
1 945	John Davies	M35-39	 - GBR	00:33:58	02:58:52	02:20:15	06:07:56	1635

### 127.- Thames Valley Triathletes. (1598 points)

Start #	Athlete	AG	Country				Time	AGR
1 673	Stewart Hackman	M50-54	 - GBR	00:41:39	03:10:37	02:05:06	06:13:50	1598

### 128.- Torbay Tri Club (1515 points)

Start #	Athlete	AG	Country				Time	AGR
1 315	Bobby Singh	M55-59	 - IND	00:41:45	03:16:11	02:09:26	06:23:59	1515

### 129.- Sam Coxon Tri Coaching (1507 points)

Start #	Athlete	AG	Country				Time	AGR
1 328	Daniel Grace	M30-34	 - GBR	00:40:23	02:58:14	02:13:28	06:01:31	1507

### 130.- Fox Race Team (1506 points)

Start #	Athlete	AG	Country				Time	AGR
1 1346	Amanda Criscuolo	F25-29	 - GBR	00:38:43	03:33:13	02:07:04	06:28:11	1506

### 131.- Titan Triathlon Club (Uk) (1496 points)

Start #	Athlete	AG	Country				Time	AGR
1 359	Rich Holdsworth	M55-59	 - GBR	00:42:24	03:02:09	02:26:34	06:25:03	1496

### 132.- 10Ironwomen (1443 points)

Start #	Athlete	AG	Country				Time	AGR
1 873	Ruth Hand	F30-34	 - GBR	00:41:16	03:22:49	02:10:01	06:32:54	1443

### 133.- Glasgow Triathlon Club (1441 points)

Start #	Athlete	AG	Country				Time	AGR
1 832	Hazel Forgan	F25-29	 - GBR	00:36:32	03:22:43	02:20:37	06:31:48	1441

### 134.- Fleet Feet Triathletes (1440 points)

Start #	Athlete	AG	Country				Time	AGR
1 1240	Christopher Alves	M50-54	 - GBR	00:48:21	03:00:51	02:17:20	06:22:36	1440

### 135.- Chesterfield Tri Club (1424 points)

Start #	Athlete	AG	Country				Time	AGR
1 1286	Stu Chaffe	M40-44	 - GBR	00:45:00	03:17:59	01:59:30	06:14:51	1424

### 136.- Tri London (1393 points)

## Age Groups - TriClub Results

Start #	Athlete	AG	Country				Time	AGR
1 789	Edoardo Maria Lanzini	M25-29	 - ITA	00:34:57	02:58:07	02:26:31	06:16:31	1393

### 137.- Iron Navy (1370 points)

Start #	Athlete	AG	Country				Time	AGR
1 983	Boris Rodas	M55-59	 - ECU	00:49:56	03:17:53	02:06:44	06:32:04	1370

### 138.- Flying Monk Triathlon Club (1325 points)

Start #	Athlete	AG	Country				Time	AGR
1 1308	Geoff Owen	M55-59	 - GBR	00:43:24	03:06:57	02:27:03	06:34:32	1325

### 139.- Ayrodynamic Triathlon Club (1179 points)

Start #	Athlete	AG	Country				Time	AGR
1 779	Scott Strachan	M40-44	 - GBR	00:43:40	03:11:17	02:17:53	06:28:27	1179

### 140.- The Herd (1162 points)

Start #	Athlete	AG	Country				Time	AGR
1 906	Mark Lilley	M35-39	 - GBR	00:43:01	03:23:41	02:15:03	06:34:12	1162

### 141.- Recovery Lab Uk Triathlon Club (1130 points)

Start #	Athlete	AG	Country				Time	AGR
1 892	Chris Hill	M35-39	 - GBR	00:41:53	02:55:10	02:42:21	06:36:00	1130

### 142.- /Tri Club Denmark (1108 points)

Start #	Athlete	AG	Country				Time	AGR
1 953	Brian Nors Jensen	M45-49	 - DNK	00:42:58	03:33:48	02:13:59	06:44:40	1108

### 143.- Ten-Point Blackfish (1096 points)

Start #	Athlete	AG	Country				Time	AGR
1 746	Jason Smith	M50-54	 - GBR	00:52:52	02:50:59	02:40:54	06:41:43	1096

### 144.- Wootton Tri (1087 points)

Start #	Athlete	AG	Country				Time	AGR
1 1129	Kristopher Hawkins	M35-39	 - GBR	00:38:29	03:18:44	02:30:13	06:38:22	1087

### 145.- Lisburn Triathlon Club (1053 points)

Start #	Athlete	AG	Country				Time	AGR
1 668	Patrick Montgomery	M35-39	 - GBR	00:39:06	03:35:37	02:04:07	06:40:15	1053

### 146.- Glenrothes Triathlon Club (948 points)

Start #	Athlete	AG	Country				Time	AGR
1 563	Derek Mcdonald	M45-49	 - GBR	00:38:00	03:05:13	02:52:45	06:53:33	948

### 147.- Cleethorpes Tri Club (700 points)

Start #	Athlete	AG	Country				Time	AGR
1 816	Mark Jennings	M35-39	 - GBR	00:45:08	03:33:13	02:32:11	07:07:44	700

## Age Groups - TriClub Results

### 147.- Galway Triathlon Club (700 points)

Start #	Athlete	AG	Country				Time	AGR
1 876	Chris Quinn	M30-34	 - IRL	00:44:45	03:27:21	02:35:37	07:08:38	700

### 147.- Team Lsf (700 points)

Start #	Athlete	AG	Country				Time	AGR
1 1097	Xavier Robinson	M40-44	 - GBR	00:50:06	03:27:49	02:35:45	07:11:59	700

### 147.- Tried & Tested Triathlon Club (700 points)

Start #	Athlete	AG	Country				Time	AGR
1 299	Darren O Droma	M45-49	 - IRL	00:42:39	04:15:51	02:29:29	07:40:25	700

### 147.- Newcastle Triathlon Club (700 points)

Start #	Athlete	AG	Country				Time	AGR
1 1083	Ben Taylor	M40-44	 - GBR	00:49:46	03:48:38	02:50:28	07:41:18	700

### 147.- A13 Academy (700 points)

Start #	Athlete	AG	Country				Time	AGR
1 571	Khalid Albakri	M30-34	 - QAT	00:49:09	04:08:33	02:38:58	07:51:58	700

### 147.- In The Running (700 points)

Start #	Athlete	AG	Country				Time	AGR
1 1087	David Scott	M30-34	 - GBR	00:40:01	03:58:04	03:02:26	07:58:51	700

### 147.- Knutsford Tri Club (700 points)

Start #	Athlete	AG	Country				Time	AGR
1 1200	Robert Greenhalgh	M55-59	 - GBR	00:47:51	03:56:30	03:08:14	08:07:17	700

### 147.- Tri Potential (700 points)

Start #	Athlete	AG	Country				Time	AGR
1 759	Catherine Thomas	F50-54	 - GBR	00:38:11	03:57:11	03:23:25	08:15:30	700