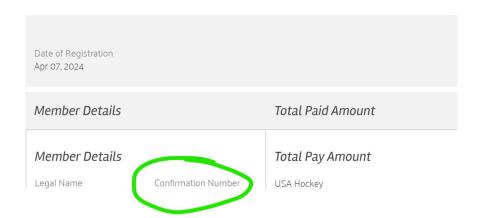
Step 1: Go to https://membership.usahockey.com/ and click Register Now.



Step 2: Complete all steps of the USA Hockey registration. Once complete, you will need the Confirmation Number next to your players name on the confirmation page (image below).

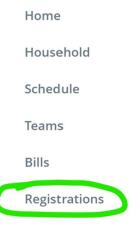
Payment Receipt

You have completed the 2024-2025 registration successfully.



Step 3: Go to https://my.sportngin.com/user/registrations and sign in using the same SportsEngine parent account that you used for registering your player.

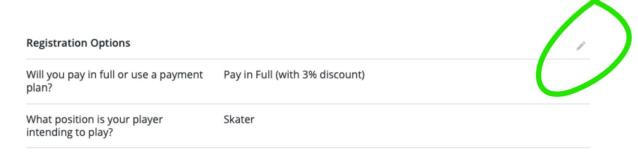
OR Sign into your account and then click on Registrations (image below)



Step 4: Click on the current year registration link which looks like the below.

DYH 24-25 Season Registration

Step 5: Scroll to the bottom section and click on the pencil to edit the Registration Options section.



Step 6: Copy and paste your USA Hockey number into the field and click on SAVE REGISTRATION ENTRY.

DIT
USA Hockey Confirmation Number
In order to continue registering you must have a current year (2024-2025) USA Hockey confirmation number. If you do not have a confirmation number please first <u>register at USA Hockey</u> then return back to this page to complete registration with your organization.
USA Hockey Number:
SAVE REGISTRATION ENTRY