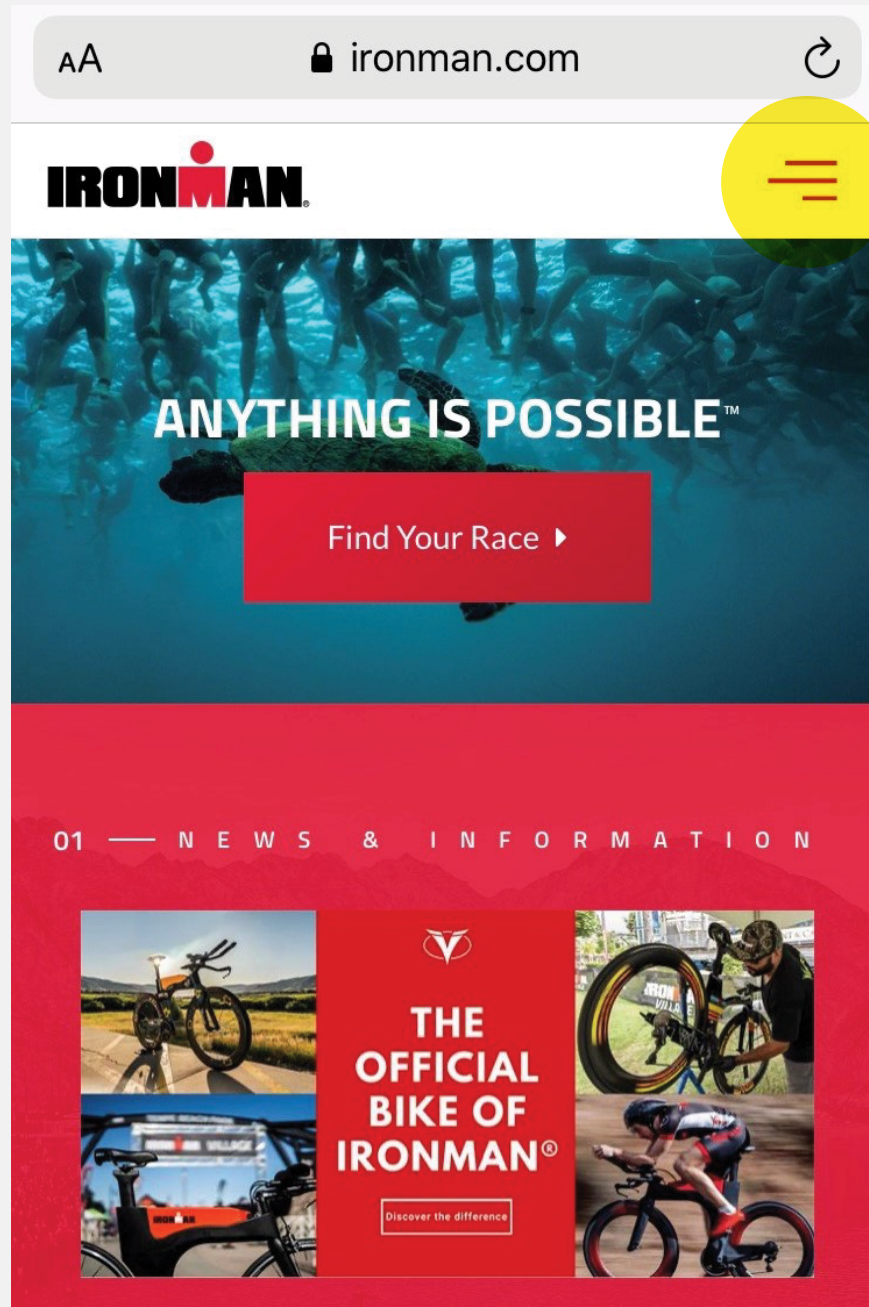


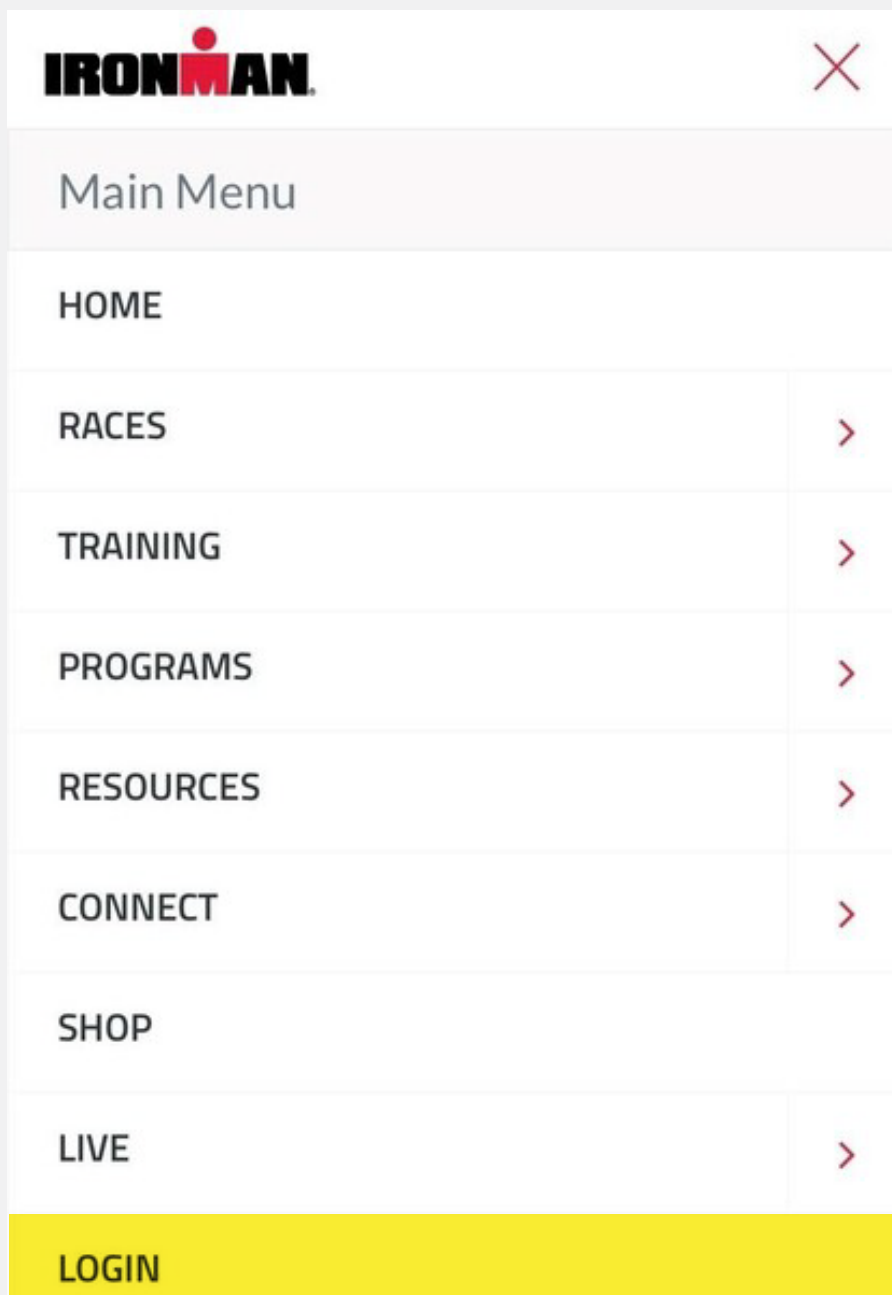
1

GO TO **IRONMAN.COM** AND CLICK THE **NAVIGATION BAR** IN THE UPPER RIGHT HAND CORNER



2


CLICK ON **LOGIN**




**3** INPUT YOUR INFORMATION TO SIGN INTO YOUR **IRONMAN** **PROFILE** OR CLICK **SIGN UP** TO CREATE A NEW ACCOUNT

**THE** **IRONMAN** **GROUP**

Login

 Login with Google

 Login with Facebook

or

Email Address

Password

[show](#)

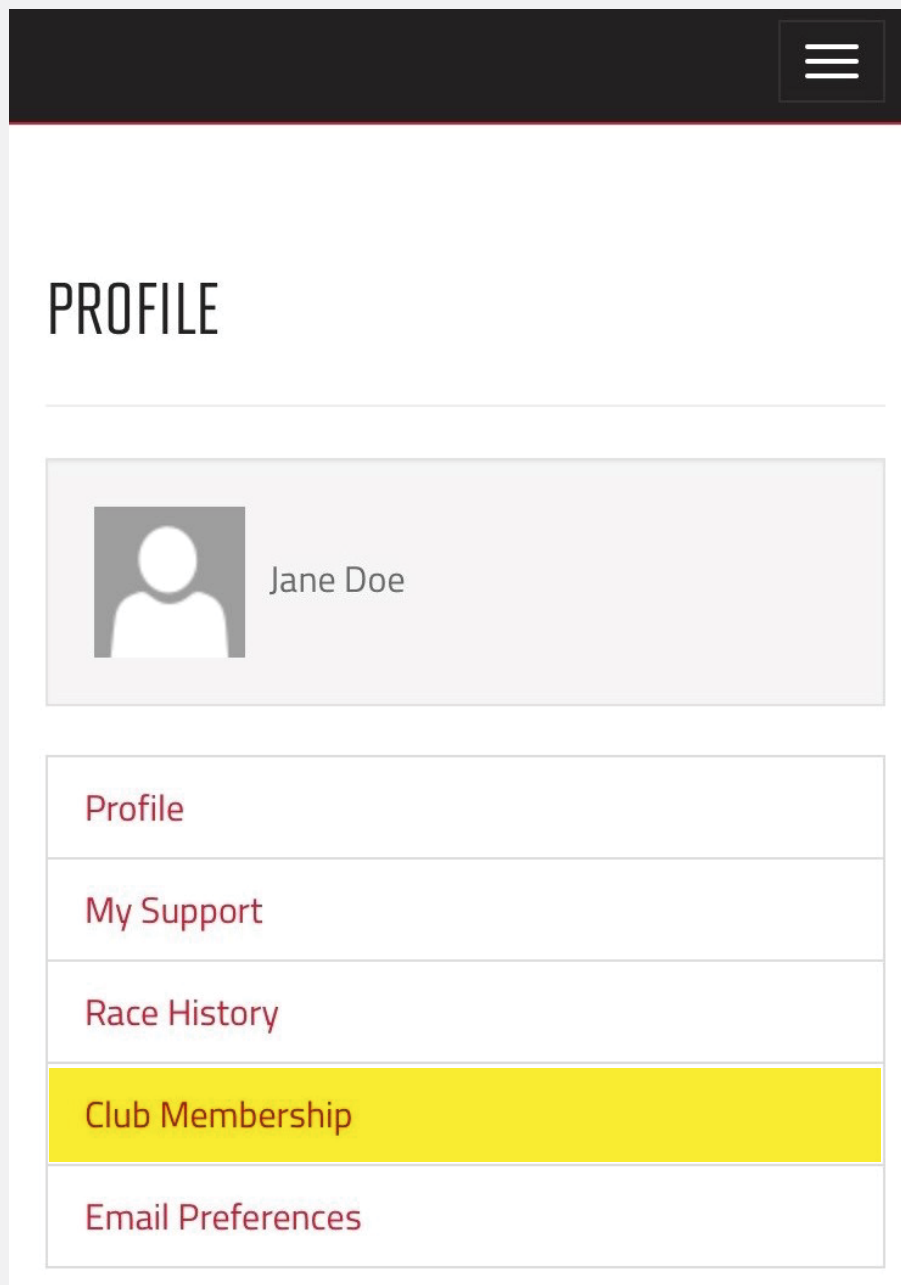
[Forgot Password](#)

Login

Don't have an account? [Sign Up](#)


4

ONCE LOGGED IN, CLICK **CLUB MEMBERSHIP**



## 5

### CLICK **ADD CLUB**



Jane Doe

Profile

My Support

Race History

Club Membership

Email Preferences



To view your club roster, click on the club name

Add Club

There are no records to display.

6

CLICK THE **SEARCH FIELD BUTTON**

 Create 

---


## Membership

---

**Contact \***

Jane Doe

**Club \***



---

**SUBMIT**

**7**

**TYPE YOUR CLUB NAME IN THE SEARCH BAR**

**\*TEXT IS CASE SENSITIVE**

Lookup records

Search

Select	✓
Name	PO/YPO TRIATHLETES
Club Division	V
Club Type	Tri
City	Osaka
State or Province	Osaka
Country	Japan
Zip/Postal Code	545-0053

<

1

2

3

4

## 8

### CLICK **SELECT**

Lookup records

Jane doe triclub

Q

Select	✓
Name	Jane Doe TriClub
Club Division	V
Club Type	Tri
City	Tampa
State or Province	FL
Country	United States
Zip/Postal Code	33703


SELECT

Cancel



9

CLICK **SUBMIT**

 Create ×

---

## Membership

---

**Contact \***

Jane Doe


**Club \***

Jane Doe TriClub

×


Q

---



## 10

### YOU ARE NOW AFFILIATED WITH YOUR TRICLUB



Jane Doe

Profile

My Support

Race History

Club Membership

Email Preferences

To view your club roster, click on the club name

Add Club

Club	<u>Jane Doe TriClub</u>
Type	Tri
	▼