# 2014-2015 8 & Under Membership Report





# TABLE OF CONTENTS

Background	Page 1
National Analysis	Page 2
Colorado Analysis	Pages 3-4
2 and 2 Challenge	Pages 5-6
Colorado's 2014-15 Association Performance	Pages 7-8
Local Association Analysis	Pages 9-19
Program Services Contact for Affiliate	Aike Lukken
(719) 538-1115/ mikel@us	sahockey.org







This report focuses on the foundation of USA Hockey's player base – the 8 & under age category. It examines the entry-level age group both at the National and Affiliate level for the past five seasons, as well as the past three seasons at the association level. The objective is to help all levels of USA Hockey's structure understand their past performance and create achievable growth goals for the 2015-16 season.

Recently, concentrated growth efforts in the 8 & under age category have produced positive results:

- 8 & under participation saw an increase for the second year in a row and four out of the last five seasons.
- During the 2014-15 season there were 105,925 players; the 2<sup>nd</sup> highest total in USA Hockey history.

To continue increasing participation, USA Hockey's efforts remain focused on these key initiatives:

- Attracting new players each season
- Retaining players from one season to the next

By increasing the number of players at the 8 & under age level, associations are positively impacting growth at the older age levels. The table below demonstrates that recent growth at the 8 & under age level is improving the larger 9 to 14 age groups, thus supplementing long-term growth.

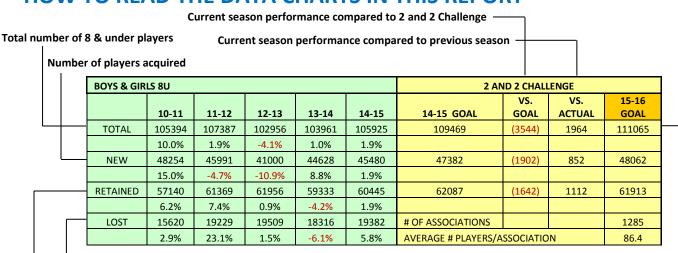
#### **TOTAL BOYS & GIRLS HOCKEY PARTICIPATION: AGES 9 THROUGH 14**

	2010-11	2011-12	2012-13	2013-14	2014-15
Participants	171,826	174,884	175,867	177,906	181,107
% increase	1.7%	1.8%	0.6%	1.2%	1.8%

Putting growth initiatives into action requires a coordinated effort between USA Hockey national staff and local youth hockey volunteers. In an effort to work more closely with local associations, USA Hockey has instituted the 2 and 2 Challenge. The 2 and 2 Challenge, further explained on page 5, is a comprehensive program that utilizes existing national growth programs, resources, and tools to help youth hockey leaders grow participation with their local associations. To achieve these growth goals, the 2 and 2 Challenge asks participating associations to add two new players and retain two additional players than the previous season's total.

Combining established growth initiatives with USA Hockey's American Development Model will ensure greater skill development and increased participation.

## HOW TO READ THE DATA CHARTS IN THIS REPORT



Number of players that left youth hockey

2 and 2 Challenge goals for the upcoming season, see pages 6 & 7 for more information



## 2014-15 KEY TAKEAWAYS—NATIONAL

## Total

- In 2014-15, the total number of players ages 8 & under increased by 1,964 (1.9%) to 105,925.
- With this increase, the 2014-15 season represents the 2nd largest total of players at the 8 & under level in USA Hockey history.

## **Acquisition**

- New players increased from 44,628 to 45,480 in 2014-15, an addition of 852 (1.9%).
- This is the second consecutive season of growth in new players.

#### Retention

• Retained players increased by 1,112 (1.9%) to a total of 60,445.

#### **NATIONAL BOYS AND GIRLS 8U**

	10-11	11-12	12-13	13-14	14-15
TOTAL	105394	107387	102956	103961	105925
%	10.0%	1.9%	-4.1%	1.0%	1.9%
NEW	48254	45991	41000	44628	45480
%	15.0%	-4.7%	-10.9%	8.8%	1.9%
RETAINED	57140	61396	61956	59333 60	60445
%	6.2%	7.4%	0.9%	-4.2%	1.9%
LOST	15620	19229	19509	18316	19382
%	2.9%	23.1%	1.5%	-6.1%	5.8%

## **NATIONAL BOYS 8U**

	10-11	11-12	12-13	13-14	14-15
TOTAL	89907	91199	87805	88168	89386
%	9.7%	1.4%	-3.7%	0.4%	1.4%
NEW	40058	37875	33917	36744	37184
%	15.0%	-5.4%	-10.5%	8.3%	1.2%
RETAINED	49849	53324	53888	51424	52202
%	5.7%	7.0%	1.1%	-4.6%	1.5%
LOST	12350	15149	15308	14559	15304
%	3.5%	22.7%	1.0%	-4.9%	5.1%

#### **NATIONAL GIRLS 8U**

	10-11	11-12	12-13	13-14	14-15
TOTAL	15487	16188	15152	15794	16539
%	-1.9%	4.5%	-6.4%	4.2%	4.7%
NEW	8197	8116	7085	7887	8299
%	3.9%	-1.0%	-12.7%	11.3%	5.2%
RETAINED	7290	8072	8067	7907 8	8240
%	-7.8%	10.7%	-0.1%	-2.0%	4.2%
LOST	3272	4081	4201	3759	4082
%	-13.0%	24.7%	2.9%	-10.5%	8.6%



## 2014-15 KEY TAKEAWAYS—COLORADO

## Total

• The total number of players ages 8 & under in Colorado increased by 52 (2.4%) to 2,235.

## Acquisition

- New players decreased by 14 (-1.4%) to 981.
- This marked the third decrease in new players in the previous five seasons.

## Retention

- Retained players increased by 66 (5.6%) from 2013-14 to 1,254.
- Colorado saw growth in retention for the first time since the 2011-12 season.

## **COLORADO BOYS AND GIRLS 8U**

	10-11	11-12	12-13	13-14	14-15
TOTAL	2164	2251	2152	2183	2235
%	9.8%	4.0%	-4.4%	1.4%	2.4%
NEW	1022	991	935	995	981
%	20.8%	-3.0%	-5.7%	6.4%	-1.4%
RETAINED	1142	1260	1217	1188	1254
%	1.6%	10.3%	-3.4%	-2.4%	5.6%
LOST	271	310	328	315	336
%	-4.9%	14.4%	5.8%	-4.0%	6.7%

## **COLORADO BOYS 8U**

	10-11	11-12	12-13	13-14	14-15
TOTAL	1932	1985	1901	1916	1957
%	9.8%	2.7%	-4.2%	0.8%	2.1%
NEW	898	835	804	860	834
%	23.7%	-7.0%	-3.7%	7.0%	-3.0%
RETAINED	1034	1150	1097	1056	1123
%	0.1%	11.2%	-4.6%	-3.7%	6.3%
LOST	227	260	268	259	273
%	-1.3%	14.5%	3.1%	-3.4%	5.4%

## **COLORADO GIRLS 8U**

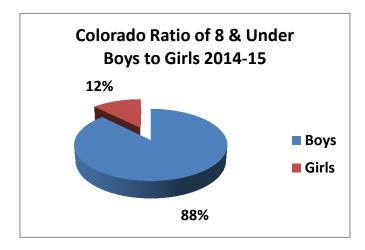
	10-11	11-12	12-13	13-14	14-15
TOTAL	232	267	251	267	278
%	10.0%	15.1%	-6.0%	6.4%	4.1%
NEW	124	156	131	135	147
%	3.3%	25.8%	-16.0%	3.1%	8.9%
RETAINED	108	111	120	132	131
%	18.7% 2	2.8%	8.1%	10.0%	-0.8%
LOST	44	50	60	56	63
%	-20.0%	13.6%	20.0%	-6.7%	12.5%

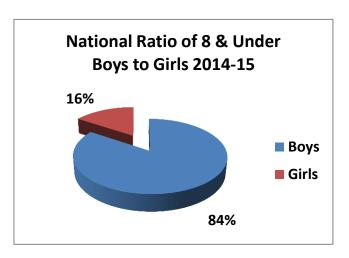


## **RATIO OF BOYS TO GIRLS—8 & UNDERS**

Colorado: Boys represented 88% of all 8 & under youth hockey participants, while girls represented 12%.

National: Boys represented 84% of all 8 & under youth hockey participants, while girls represented 16%.





## **RETENTION INCREASES WITH AGE**

Youth hockey retention increases with both age and seasons accrued. While retention rates increase from 10 & under on up, the overall growth of hockey relies on acquiring more 8 & under players.

Colorado's retention results for 2014-15 by age segment:

•	25.6% of all 4 Year Olds returned as 5 Year Olds	National Average 37.4%
•	46.7% of all 5 Year Olds returned as 6 Year Olds	National Average 55.2%

• 64.5% of all 6 Year Olds returned as 7 Year Olds

National Average 70.1%

**74.0% of all 7 Year Olds returned as 8 Year Olds**National Average 77.2%

82.0% of all 10 & Under returned in 2014-15 National Average 86.0%

**88.2% of all 12 & Under returned in 2014-15**National Average 91.6%

**89.5% of all 14 & Under returned in 2014-15**National Average 94.5%



## 2 AND 2 CHALLENGE

The 2 and 2 Challenge is a comprehensive growth program for local associations. It is a blueprint that guides youth hockey leadership through national programs and tools to reach their growth goals of acquiring two new players and retaining two additional players than the previous season's total.

To complete the 2 and 2 Challenge, associations utilize three programs that drive growth – Retention, Acquisition & Conversion.

## **RETENTION**—Welcome Back Week September 14<sup>th</sup>- 20<sup>th</sup>

Reaching out with a personal invitation to return to youth hockey is crucial. For this program, associations coordinate phone calls inviting families back to youth hockey.



## **ACQUISITION—Try Hockey For Free Days** November 7<sup>th</sup> & February 20<sup>th</sup>

Try Hockey events provide associations the opportunity to attract new families to the rink. Last season over 25,000 kids were introduced to youth hockey through this program.



## **CONVERSION**—Transition Program

Children that sample youth hockey don't always become new hockey players. A low-cost, low-commitment program to easily transition families from trying hockey to participating in youth hockey programs will significantly increase the likelihood of adding more players. Examples of how this can be achieved is offering a Learn-to-Play program or mixing prospective players into existing beginner programs.



By taking advantage of these national programs, participating associations will be nationally recognized as achieving the 2 and 2 Challenge and be rewarded for their efforts.

To learn more and to accept the 2 and 2 Challenge, visit www.2and2Challenge.com or call (719) 538-1124.





## 2 AND 2 CHALLENGE GOALS

## **ASSOCIATION**

The 2 and 2 Challenge goals for every association are to add two new players and retain two additional players than the previous season's 8 & under player total.

Below is an example of an association that achieved their 2 and 2 Challenge goals from this past season and their new goals for 2015-16:

Previous three seasons results —			2 and 2	Challenge	results and go	oals	
BOYS & GIRLS 8 & UNDER					2 AND 2	CHALLENGE	
DO13 & GINL3_8 &	12-13	13-14	14-15	14-15 GOAL	VS. GOAL	VS. ACTUAL	15-16 GOAL
TOTAL	71	64	79	68	11	15	83
NEW	37	32	42	34	8	10	44
RETAINED	34	32	37	34	3	5	39
LOST	23	25	15				

If the 2 and 2 Challenge goals are achieved again in 2015-16, this program will enjoy a 5.1% increase.

• TOTAL: 44 new + 39 retained = 83 total players

• **NEW:** 42 + 2 = 44 new players

• **RETAINED:** 37+ 2 = 39 retained players

## **COLORADO**

COLORADO	2014-15 GOAL	2014-15 ACTUAL	2015-16 GOAL
TOTAL	2,295	2,235	2,367
NEW	1,051	981	1,047
RETAINED	RETAINED 1,244		1,320

Based on 33 associations that registered 5 players or more, the 2015-16 goals are:

• TOTAL: 2,235 + 132 = 2,367 (5.9%)

• **NEW**: 981 + 66 = **1,047 (6.7%)** 

**RETAINED:** 1,254 + 66 = **1,320 (5.3%)** 

## **NATIONAL**

NATIONAL	2014-15 GOAL	2014-15 ACTUAL	2015-16 GOAL
TOTAL	109,469	105,925	111,065
NEW	47,382	45,480	48,050
RETAINED	62,087	60,445	63,015

Based on 1,285 associations that registered 5 players or more, the 2015-16 goals are:

• TOTAL: 105,925 +5,140 = **111,065 (4.9%)** 

• **NEW:** 45,480 +2,570= **48,050 (5.7%)** 

• **RETAINED:** 60,445 +2,570 = **63,015 (4.3%)** 



## **ASSOCIATIONS ACCOMPLISHING THEIR 2 AND 2 CHALLENGE GOALS**

While many associations experienced growth, only Aspen Junior Hockey successfully met their 2 and 2 Challenge goals of growing by two for both new and retained players.

# **COLORADO'S 2014-15 ASSOCIATION PERFORMANCE**

<u>Ass</u>	<u>sociation</u>	Net Growth
1.	Boulder Hockey Club	+71
2.	West Elk Adult	+70
3.	Wehockey	+61
4.	University of Denver Jr Pioneers	+15
5.	Aspen Junior Hockey	+14
6.	Evolution Elite	+13
7.	Greeley Youth Hockey Association	+13
8.	Colorado Jr Eagles Youth Hockey	+11
9.	Arapahoe Youth Hockey League	+7
10.	Foothills Hockey Association	+6
11.	Nederland Youth Hockey	+6
12.	Pueblo Youth Hockey	+6
13.	Glacier Ice Sports Association	+5
14.	Glenwood Springs Youth Hockey	+4
15.	Colorado Springs Amateur Hockey Rec	+3
16.	Oak Creek Hockey Association	+3
17.	Rocky Mountain Special Hockey	+3
18.	Krivo School of Hockey	+2
19.	Thunder Hockey YMCA of Boulder Valley	+2
20.	Hyland Hills Jr Hockey Association	+1
21.	Woodland Park	+1
22.	Denver Country Club Hockey	-1
23.	Colorado Select Girls Hockey Association	-4



24. Telluride Lizard Heads	-4
25. Littleton Hockey	-6
26. Arvada Hockey Association	-7
27. Air Force Academy Youth Center	-8
28. Colorado Hockey Club	-8
29. Summit Hockey	-8
30. Craig Youth Hockey League	-12
31. Durango Area Youth Hockey Association	-18
32. Northern Colorado Youth Hockey	-21
33. Steamhoat Springs Youth Hockey Association	-21



#### COH0029 AIR FORCE ACADEMY YOUTH CENTER

BOYS & GIRLS_8 & U	2 AND 2 CHALLENGE						
	14-15 GOAL	VS. GOAL	VS. ACTUAL	15-16 GOAL			
TOTAL	25	24	16	28	(12)	(8)	20
NEW	15	14	9	16	(7)	(5)	11
RETAINED	10	10	7	12	(5)	(3)	9
LOST	10	5	6				

BOYS_8 & UNDER			GIRLS_8 & UNDER				
	12-13	13-14	14-15		12-13	13-14	14-15
TOTAL	24	21	14	TOTAL	1	3	2
NEW	14	12	8	NEW	1	2	1
RETAINED	10	9	6	RETAINED	0	1	1
LOST	9	5	6	LOST	1	0	0
RATIO BOYS TO							
GIRLS			87.5%				12.5%

## COH1070 ARAPAHOE YOUTH HOCKEY LEAGUE

BOYS & GIRLS_8 & U	2 AND 2 CHALLENGE						
	14-15 GOAL	VS. GOAL	VS. ACTUAL	15-16 GOAL			
TOTAL	130	125	132	129	3	7	136
NEW	66	64	76	66	10	12	78
RETAINED	64	61	56	63	(7)	(5)	58
LOST	24	23	18				

BOYS_8 & UNDER			GIRLS_8 & UNDER				
	12-13	13-14	14-15		12-13	13-14	14-15
TOTAL	126	118	115	TOTAL	4	7	17
NEW	63	58	64	NEW	3	6	12
RETAINED	63	60	51	RETAINED	1	1	5
LOST	23	23	11	LOST	1	0	7
RATIO BOYS TO							
GIRLS			87.1%				12.9%

#### COH1031 ARVADA HOCKEY ASSOCIATION

BOYS & GIRLS_8 & U	2 AND 2 CHALLENGE						
	14-15 GOAL	VS. GOAL	VS. ACTUAL	15-16 GOAL			
TOTAL	112	109	102	113	(11)	(7)	106
NEW	54	37	36	39	(3)	(1)	38
RETAINED	58	72	66	74	(8)	(6)	68
LOST	7	6	10				

BOYS_8 & UNDER			GIRLS_8 & UNDER				
	12-13	13-14	14-15		12-13	13-14	14-15
TOTAL	103	97	93	TOTAL	9	12	9
NEW	48	31	34	NEW	6	6	2
RETAINED	55	66	59	RETAINED	3	6	7
LOST	7	4	7	LOST	0	2	3
RATIO BOYS TO							
GIRLS			91.2%				8.8%



COH0032 ASPEN JUNIOR HOCKEY

BOYS & GIRLS_8 & U	2 AND 2 CHALLENGE						
12-13 13-14 14-15				14-15 GOAL	VS. GOAL	VS. ACTUAL	15-16 GOAL
TOTAL	94	83	97	87	10	14	101
NEW	34	39	48	41	7	9	50
RETAINED	60	44	49	46	3	5	51
LOST	30	16	18				

BOYS_8 & UNDER	GIRLS_8 & UNDER						
	12-13	13-14	14-15		12-13	13-14	14-15
TOTAL	74	66	79	TOTAL	20	17	18
NEW	24	28	38	NEW	10	11	10
RETAINED	50	38	41	RETAINED	10	6	8
LOST	23	9	13	LOST	7	7	5
RATIO BOYS TO							
GIRLS			81.4%				18.6%

COH1002 BOULDER HOCKEY CLUB

BOYS & GIRLS_8 & U	NDER		2 AND 2 CHALLENGE				
	14-15 GOAL	VS. GOAL	VS. ACTUAL	15-16 GOAL			
TOTAL	0	0	71	4	67	71	75
NEW	0	0	58	2	56	58	60
RETAINED	0	0	13	2	11	13	15
LOST	0	0	0				

BOYS_8 & UNDER			GIRLS_8 & UNDER				
	12-13	13-14	14-15		12-13	13-14	14-15
TOTAL	0	0	66	TOTAL	0	0	5
NEW	0	0	55	NEW	0	0	3
RETAINED	0	0	11	RETAINED	0	0	2
LOST	0	0	0	LOST	0	0	0
RATIO BOYS TO							
GIRLS			93.0%				7.0%

COH1028 COLORADO HOCKEY CLUB

BOYS & GIRLS_8 & U	BOYS & GIRLS_8 & UNDER			2 AND 2 CHALLENGE			
	12-13 13-14 14-15			14-15 GOAL	VS. GOAL	VS. ACTUAL	15-16 GOAL
TOTAL	99	83	75	87	(12)	(8)	79
NEW	84	44	33	46	(13)	(11)	35
RETAINED	15	39	42	41	1	3	44
LOST	4	26	16				

BOYS_8 & UNDER				GIRLS_8 & UNDER			
	12-13	13-14	14-15		12-13	13-14	14-15
TOTAL	95	77	73	TOTAL	4	6	2
NEW	80	39	32	NEW	4	5	1
RETAINED	15	38	41	RETAINED	0	1	1
LOST	4	24	15	LOST	0	2	1
RATIO BOYS TO							
GIRLS			97.3%				2.7%



BOYS & GIRLS_8 & U	BOYS & GIRLS_8 & UNDER				2 AND 2 CHALLENGE			
12-13 13-14 14-15				14-15 GOAL	VS. GOAL	VS. ACTUAL	15-16 GOAL	
TOTAL	6	12	23	16	7	11	27	
NEW	3	12	22	14	8	10	24	
RETAINED	3	0	1	2	(1)	1	3	
LOST	4	0	9					

BOYS_8 & UNDER			GIRLS_8 & UNDER				
	12-13	13-14	14-15		12-13	13-14	14-15
TOTAL	6	10	20	TOTAL	0	2	3
NEW	3	10	19	NEW	0	2	3
RETAINED	3	0	1	RETAINED	0	0	0
LOST	4	0	8	LOST	0	0	1
RATIO BOYS TO							
GIRLS			87.0%				13.0%

## COH1027 COLORADO SELECT GIRLS HOCKEY ASSOCIATION

BOYS & GIRLS_8 & U	BOYS & GIRLS_8 & UNDER			2 AND 2 CHALLENGE			
12-13 13-14 14-15				14-15 GOAL	VS. GOAL	VS. ACTUAL	15-16 GOAL
TOTAL	19	23	19	27	(8)	(4)	23
NEW	15	9	8	11	(3)	(1)	10
RETAINED	4	14	11	16	(5)	(3)	13
LOST	2	1	2				

BOYS_8 & UNDER				GIRLS_8 & UNDER			
12-13 13-14 14-15					12-13	13-14	14-15
TOTAL	0	0	0	TOTAL	19	23	19
NEW	0	0	0	NEW	15	9	8
RETAINED	0	0	0	RETAINED	4	14	11
LOST	0	0	0	LOST	2	1	2
RATIO BOYS TO							
GIRLS			0.0%				100.0%

## COH1043 COLORADO SPRINGS AMATEUR HOCKEY REC

BOYS & GIRLS_8 & U	BOYS & GIRLS_8 & UNDER				2 AND 2 CHALLENGE			
12-13 13-14 14-15			14-15 GOAL	VS. GOAL	VS. ACTUAL	15-16 GOAL		
TOTAL	142	159	162	163	(1)	3	166	
NEW	63	75	67	77	(10)	(8)	69	
RETAINED	79	84	95	86	9	11	97	
LOST	32	21	24					

BOYS_8 & UNDER				GIRLS_8 & UNDER				
	12-13	13-14	14-15		12-13	13-14	14-15	
TOTAL	125	140	141	TOTAL	17	19	21	
NEW	50	67	57	NEW	13	8	10	
RETAINED	75	73	84	RETAINED	4	11	11	
LOST	25	18	21	LOST	7	3	3	
RATIO BOYS TO								
GIRLS			87.0%				13.0%	



BOYS & GIRLS_8 & U	NDER			2 AND 2 CHALLENGE			
12-13 13-14 14-15				14-15 GOAL	VS. GOAL	VS. ACTUAL	15-16 GOAL
TOTAL	0	17	5	21	(16)	(12)	9
NEW	0	17	1	19	(18)	(16)	3
RETAINED	0	0	4	2	2	4	6
LOST	0	0	8				

BOYS_8 & UNDER				GIRLS_8 & UNDER				
	12-13	13-14	14-15		12-13	13-14	14-15	
TOTAL	0	16	5	TOTAL	0	1	0	
NEW	0	16	1	NEW	0	1	0	
RETAINED	0	0	4	RETAINED	0	0	0	
LOST	0	0	8	LOST	0	0	0	
RATIO BOYS TO								
GIRLS			100.0%				0.0%	

## COH0034 DENVER COUNTRY CLUB HOCKEY

BOYS & GIRLS_8 & UNDER				2 AND 2 CHALLENGE				
	12-13	13-14	14-15	14-15 GOAL	VS. GOAL	VS. ACTUAL	15-16 GOAL	
TOTAL	43	58	57	62	(5)	(1)	61	
NEW	15	29	17	31	(14)	(12)	19	
RETAINED	28	29	40	31	9	11	42	
LOST	2	5	5					

BOYS_8 & UNDER	BOYS_8 & UNDER				GIRLS_8 & UNDER				
	12-13	13-14	14-15		12-13	13-14	14-15		
TOTAL	39	50	48	TOTAL	4	8	9		
NEW	12	24	13	NEW	3	5	4		
RETAINED	27	26	35	RETAINED	1	3	5		
LOST	2	4	4	LOST	0	1	1		
RATIO BOYS TO									
GIRLS			84.2%				15.8%		

#### COH0048 DURANGO AREA YOUTH HOCKEY ASSOCIATION

	CONTROL DO NAME OF THE OWNER OF THE OWNER OF THE OWNER									
BOYS & GIRLS_8 & UNDER				2 AND 2 CHALLENGE						
12-13 13-14 14-15				14-15 GOAL	VS. GOAL	VS. ACTUAL	15-16 GOAL			
TOTAL	48	23	5	27	(22)	(18)	9			
NEW	24	5	2	7	(5)	(3)	4			
RETAINED	24	18	3	20	(17)	(15)	5			
LOST	4	20	6							

BOYS_8 & UNDER	BOYS_8 & UNDER				GIRLS_8 & UNDER				
	12-13	13-14	14-15		12-13	13-14	14-15		
TOTAL	39	19	5	TOTAL	9	4	0		
NEW	16	2	2	NEW	8	3	0		
RETAINED	23	17	3	RETAINED	1	1	0		
LOST	4	18	5	LOST	0	2	1		
RATIO BOYS TO									
GIRLS			100.0%				0.0%		



COH1046 EVOLUTION ELITE

BOYS & GIRLS_8 & UNDER				2 AND 2 CHALLENGE			
12-13 13-14 14-15				14-15 GOAL	VS. GOAL	VS. ACTUAL	15-16 GOAL
TOTAL	0	8	21	12	9	13	25
NEW	0	7	2	9	(7)	(5)	4
RETAINED	0	1	19	3	16	18	21
LOST	0	0	2				

BOYS_8 & UNDER	BOYS_8 & UNDER				GIRLS_8 & UNDER				
	12-13	13-14	14-15		12-13	13-14	14-15		
TOTAL	0	8	19	TOTAL	0	0	2		
NEW	0	7	2	NEW	0	0	0		
RETAINED	0	1	17	RETAINED	0	0	2		
LOST	0	0	2	LOST	0	0	0		
RATIO BOYS TO									
GIRLS			90.5%				9.5%		

COH1050 FOOTHILLS HOCKEY ASSOCIATION

BOYS & GIRLS_8 & UNDER				2 AND 2 CHALLENGE				
12-13 13-14 14-15				14-15 GOAL	VS. GOAL	VS. ACTUAL	15-16 GOAL	
TOTAL	65	81	87	85	2	6	91	
NEW	27	43	44	45	(1)	1	46	
RETAINED	38	38	43	40	3	5	45	
LOST	12	3	9					

BOYS_8 & UNDER	BOYS_8 & UNDER				GIRLS_8 & UNDER				
	12-13	13-14	14-15		12-13	13-14	14-15		
TOTAL	60	74	83	TOTAL	5	7	4		
NEW	23	38	42	NEW	4	5	2		
RETAINED	37	36	41	RETAINED	1	2	2		
LOST	11	3	6	LOST	1	0	3		
RATIO BOYS TO									
GIRLS			95.4%				4.6%		

COH0076 GLACIER ICE SPORTS ASSOCIATION

BOYS & GIRLS_8 & UNDER				2 AND 2 CHALLENGE				
12-13 13-14 14-15				14-15 GOAL	VS. GOAL	VS. ACTUAL	15-16 GOAL	
TOTAL	0	0	5	4	1	5	9	
NEW	0	0	5	2	3	5	7	
RETAINED	0	0	0	2	(2)	0	2	
LOST	0	0	0					

BOYS_8 & UNDER				GIRLS_8 & UNDER				
	12-13	13-14	14-15		12-13	13-14	14-15	
TOTAL	0	0	3	TOTAL	0	0	2	
NEW	0	0	3	NEW	0	0	2	
RETAINED	0	0	0	RETAINED	0	0	0	
LOST	0	0	0	LOST	0	0	0	
RATIO BOYS TO								
GIRLS			60.0%				40.0%	



COH0082 GLENWOOD SPRINGS YOUTH HOCKEY

BOYS & GIRLS_8 & UNDER				2 AND 2 CHALLENGE				
12-13 13-14 14-15				14-15 GOAL	VS. GOAL	VS. ACTUAL	15-16 GOAL	
TOTAL	55	58	62	62	0	4	66	
NEW	23	19	25	21	4	6	27	
RETAINED	32	39	37	41	(4)	(2)	39	
LOST	5	5	5					

BOYS_8 & UNDER	BOYS_8 & UNDER				GIRLS_8 & UNDER				
	12-13	13-14	14-15		12-13	13-14	14-15		
TOTAL	49	55	58	TOTAL	6	3	4		
NEW	22	18	23	NEW	1	1	2		
RETAINED	27	37	35	RETAINED	5	2	2		
LOST	4	4	5	LOST	1	1	0		
RATIO BOYS TO									
GIRLS			93.5%				6.5%		

COH1042 GREELEY YOUTH HOCKEY ASSOCIATION

BOYS & GIRLS_8 & UNDER				2 AND 2 CHALLENGE			
	12-13	13-14	14-15	14-15 GOAL	VS. GOAL	VS. ACTUAL	15-16 GOAL
TOTAL	0	0	13	4	9	13	17
NEW	0	0	13	2	11	13	15
RETAINED	0	0	0	2	(2)	0	2
LOST	0	0	0				

BOYS_8 & UNDER				GIRLS_8 & UNDER			
	12-13	13-14	14-15		12-13	13-14	14-15
TOTAL	0	0	13	TOTAL	0	0	0
NEW	0	0	13	NEW	0	0	0
RETAINED	0	0	0	RETAINED	0	0	0
LOST	0	0	0	LOST	0	0	0
RATIO BOYS TO							
GIRLS			100.0%				0.0%

COH1035 HYLAND HILLS JR HOCKEY ASSOCIATION

BOYS & GIRLS_8 & UNDER				2 AND 2 CHALLENGE			
	12-13	13-14	14-15	14-15 GOAL	VS. GOAL	VS. ACTUAL	15-16 GOAL
TOTAL	147	138	139	142	(3)	1	143
NEW	57	55	56	57	(1)	1	58
RETAINED	90	83	83	85	(2)	0	85
LOST	17	22	17				

BOYS_8 & UNDER				GIRLS_8 & UNDER			
	12-13	13-14	14-15		12-13	13-14	14-15
TOTAL	134	123	126	TOTAL	13	15	13
NEW	49	45	51	NEW	8	10	5
RETAINED	85	78	75	RETAINED	5	5	8
LOST	14	19	15	LOST	3	3	2
RATIO BOYS TO							
GIRLS			90.6%				9.4%



COH1047	KRIVO SCHOOL OF HOCKEY

BOYS & GIRLS_8 & UNDER				2 AND 2 CHALLENGE			
	12-13	13-14	14-15	14-15 GOAL	VS. GOAL	VS. ACTUAL	15-16 GOAL
TOTAL	23	26	28	30	(2)	2	32
NEW	21	22	20	24	(4)	(2)	22
RETAINED	2	4	8	6	2	4	10
LOST	1	0	1				

BOYS_8 & UNDER				GIRLS_8 & UNDER			
	12-13	13-14	14-15		12-13	13-14	14-15
TOTAL	22	25	26	TOTAL	1	1	2
NEW	20	22	18	NEW	1	0	2
RETAINED	2	3	8	RETAINED	0	1	0
LOST	1	0	1	LOST	0	0	0
RATIO BOYS TO							
GIRLS			92.9%				7.1%

#### COH1036 LITTLETON HOCKEY

BOYS & GIRLS_8 & UNDER				2 AND 2 CHALLENGE			
	12-13	13-14	14-15	14-15 GOAL	VS. GOAL	VS. ACTUAL	15-16 GOAL
TOTAL	180	181	175	185	(10)	(6)	179
NEW	80	71	75	73	2	4	77
RETAINED	100	110	100	112	(12)	(10)	102
LOST	21	14	22				

BOYS_8 & UNDER				GIRLS_8 & UNDER			
	12-13	13-14	14-15		12-13	13-14	14-15
TOTAL	163	166	162	TOTAL	17	15	13
NEW	72	66	71	NEW	8	5	4
RETAINED	91	100	91	RETAINED	9	10	9
LOST	19	13	19	LOST	2	1	3
RATIO BOYS TO							
GIRLS			92.6%				7.4%

## COH0084 NEDERLAND YOUTH HOCKEY

BOYS & GIRLS_8 & UNDER				2 AND 2 CHALLENGE			
	12-13	13-14	14-15	14-15 GOAL	VS. GOAL	VS. ACTUAL	15-16 GOAL
TOTAL	13	11	17	15	2	6	21
NEW	6	6	12	8	4	6	14
RETAINED	7	5	5	7	(2)	0	7
LOST	0	0	1				

BOYS_8 & UNDER				GIRLS_8 & UNDER			
	12-13	13-14	14-15		12-13	13-14	14-15
TOTAL	12	10	14	TOTAL	1	1	3
NEW	6	6	9	NEW	0	0	3
RETAINED	6	4	5	RETAINED	1	1	0
LOST	0	0	1	LOST	0	0	0
RATIO BOYS TO							
GIRLS			82.4%				17.6%



COH1038	NORTHERN COLORADO YOUTH HOCKEY
COH1038	NORTHERN COLORADO YOUTH HOCI

BOYS & GIRLS_8 & UNDER				2 AND 2 CHALLENGE				
	12-13	13-14	14-15	14-15 GOAL	VS. GOAL	VS. ACTUAL	15-16 GOAL	
TOTAL	66	142	121	146	(25)	(21)	125	
NEW	17	91	53	93	(40)	(38)	55	
RETAINED	49	51	68	53	15	17	70	
LOST	50	8	31					

BOYS_8 & UNDER	BOYS_8 & UNDER				GIRLS_8 & UNDER				
	12-13	13-14	14-15		12-13	13-14	14-15		
TOTAL	64	127	108	TOTAL	2	15	13		
NEW	16	79	47	NEW	1	12	6		
RETAINED	48	48	61	RETAINED	1	3	7		
LOST	46	7	25	LOST	4	1	6		
RATIO BOYS TO									
GIRLS			89.3%				10.7%		

## COH0047 OAK CREEK HOCKEY ASSOCIATION

BOYS & GIRLS_8 & U	BOYS & GIRLS_8 & UNDER				2 AND 2 CHALLENGE				
	12-13	13-14	14-15	14-15 GOAL	VS. GOAL	VS. ACTUAL	15-16 GOAL		
TOTAL	15	15	18	19	(1)	3	22		
NEW	8	6	5	8	(3)	(1)	7		
RETAINED	7	9	13	11	2	4	15		
LOST	1	2	0						

BOYS_8 & UNDER	BOYS_8 & UNDER				GIRLS_8 & UNDER				
	12-13	13-14	14-15		12-13	13-14	14-15		
TOTAL	13	13	16	TOTAL	2	2	2		
NEW	8	5	4	NEW	0	1	1		
RETAINED	5	8	12	RETAINED	2	1	1		
LOST	1	1	0	LOST	0	1	0		
RATIO BOYS TO									
GIRLS			88.9%				11.1%		

## COH0041 PUEBLO YOUTH HOCKEY

BOYS & GIRLS_8 & U	BOYS & GIRLS_8 & UNDER				2 AND 2 CHALLENGE				
	12-13	13-14	14-15	14-15 GOAL	VS. GOAL	VS. ACTUAL	15-16 GOAL		
TOTAL	41	35	41	39	2	6	45		
NEW	21	14	14	16	(2)	0	16		
RETAINED	20	21	27	23	4	6	29		
LOST	9	11	8						

BOYS_8 & UNDER	BOYS_8 & UNDER				GIRLS_8 & UNDER				
	12-13	13-14	14-15		12-13	13-14	14-15		
TOTAL	37	32	36	TOTAL	4	3	5		
NEW	19	13	12	NEW	2	1	2		
RETAINED	18	19	24	RETAINED	2	2	3		
LOST	9	10	8	LOST	0	1	0		
RATIO BOYS TO									
GIRLS			87.8%				12.2%		



COH0086 ROCKY MOUNTAIN SPECIAL HOCK
-------------------------------------

BOYS & GIRLS_8 & UNDER				2 AND 2 CHALLENGE				
	12-13	13-14	14-15	14-15 GOAL	VS. GOAL	VS. ACTUAL	15-16 GOAL	
TOTAL	0	5	8	9	(1)	3	12	
NEW	0	3	4	5	(1)	1	6	
RETAINED	0	2	4	4	0	2	6	
LOST	0	0	0					

BOYS_8 & UNDER	BOYS_8 & UNDER				GIRLS_8 & UNDER				
	12-13	13-14	14-15		12-13	13-14	14-15		
TOTAL	0	4	6	TOTAL	0	1	2		
NEW	0	2	3	NEW	0	1	1		
RETAINED	0	2	3	RETAINED	0	0	1		
LOST	0	0	0	LOST	0	0	0		
RATIO BOYS TO									
GIRLS			75.0%				25.0%		

## COH0024 STEAMBOAT SPRINGS YOUTH HOCKEY ASSOCIATION

BOYS & GIRLS_8 & U	NDER			2 AND 2 CHALLENGE							
	12-13	13-14	14-15	14-15 GOAL	VS. GOAL	VS. ACTUAL	15-16 GOAL				
TOTAL	0	38	17	42	(25)	(21)	21				
NEW	0	26	9	28	(19)	(17)	11				
RETAINED	0	12	8	14	(6)	(4)	10				
LOST	0	0	9								

BOYS_8 & UNDER	BOYS_8 & UNDER				GIRLS_8 & UNDER				
	12-13	13-14	14-15		12-13	13-14	14-15		
TOTAL	0	34	15	TOTAL	0	4	2		
NEW	0	22	7	NEW	0	4	2		
RETAINED	0	12	8	RETAINED	0	0	0		
LOST	0	0	8	LOST	0	0	1		
RATIO BOYS TO									
GIRLS			88.2%				11.8%		

#### COH0009 SUMMIT HOCKEY

BOYS & GIRLS_8 & U	BOYS & GIRLS_8 & UNDER					2 AND 2 CHALLENGE				
	12-13	13-14	14-15	14-15 GOAL	VS. GOAL	VS. ACTUAL	15-16 GOAL			
TOTAL	48	58	50	62	(12)	(8)	54			
NEW	30	34	19	36	(17)	(15)	21			
RETAINED	18	24	31	26	5	7	33			
LOST	14	7	15							

BOYS_8 & UNDER				GIRLS_8 & UN	DER		
	12-13	13-14	14-15		12-13	13-14	14-15
TOTAL	43	47	39	TOTAL	5	11	11
NEW	27	28	13	NEW	3	6	6
RETAINED	16	19	26	RETAINED	2	5	5
LOST	9	7	10	LOST	5	0	5
RATIO BOYS TO							
GIRLS			78.0%				22.0%



BOYS & GIRLS_8 & U	BOYS & GIRLS_8 & UNDER				2 AND 2 (	HALLENGE	
	12-13 13-14 14-15			14-15 GOAL	VS. GOAL	VS. ACTUAL	15-16 GOAL
TOTAL	59	71	67	75	(8)	(4)	71
NEW	25	30	14	32	(18)	(16)	16
RETAINED	34	41	53	43	10	12	55
LOST	14	12	9				

BOYS_8 & UNDER				GIRLS_8 & UN	DER		
	12-13	13-14	14-15		12-13	13-14	14-15
TOTAL	49	61	64	TOTAL	10	10	3
NEW	20	27	14	NEW	5	3	0
RETAINED	29	34	50	RETAINED	5	7	3
LOST	8	8	4	LOST	6	4	5
RATIO BOYS TO							
GIRLS			95.5%				4.5%

## COH0104 THUNDER HOCKEY YMCA OF BOULDER VALLEY

BOYS & GIRLS_8 & U	BOYS & GIRLS_8 & UNDER				2 AND 2 (	CHALLENGE	<b>15-16 GOAL</b>		
	12-13 13-14 14-15				VS. GOAL	VS. ACTUAL	15-16 GOAL		
TOTAL	0	10	12	14	(2)	2	16		
NEW	0	10	9	12	(3)	(1)	11		
RETAINED	0	0	3	2	1	3	5		
LOST	0	0	3						

BOYS_8 & UNDER	BOYS_8 & UNDER				DER		
	12-13	13-14	14-15		12-13	13-14	14-15
TOTAL	0	10	12	TOTAL	0	0	0
NEW	0	10	9	NEW	0	0	0
RETAINED	0	0	3	RETAINED	0	0	0
LOST	0	0	3	LOST	0	0	0
RATIO BOYS TO							
GIRLS			100.0%				0.0%

#### COH1040 UNIVERSITY OF DENVER JR PIONEERS

BOYS & GIRLS_8 & UNDER					2 AND 2 C	CHALLENGE	
	12-13 13-14 14-15			14-15 GOAL	VS. GOAL	VS. ACTUAL	15-16 GOAL
TOTAL	0	78	93	82	11	15	97
NEW	0	32	49	34	15	17	51
RETAINED	0	46	44	48	(4)	(2)	46
LOST	0	21	12				

BOYS_8 & UNDER	BOYS_8 & UNDER				DER		
	12-13	13-14	14-15		12-13	13-14	14-15
TOTAL	0	78	87	TOTAL	0	0	6
NEW	0	32	44	NEW	0	0	5
RETAINED	0	46	43	RETAINED	0	0	1
LOST	0	20	12	LOST	0	1	0
RATIO BOYS TO							
GIRLS			93.5%				6.5%



COH0019	WEHOCKEY
---------	----------

BOYS & GIRLS_8 & U	BOYS & GIRLS_8 & UNDER				2 AND 2 (	HALLENGE			
	12-13 13-14 14-15			14-15 GOAL	VS. GOAL	VS. ACTUAL	15-16 GOAL		
TOTAL	0	0	61	4	57	61	65		
NEW	0	0	25	2	23	25	27		
RETAINED	0	0	36	2	34	36	38		
LOST	0	0	10						

BOYS_8 & UNDER	BOYS_8 & UNDER				DER		
	12-13	13-14	14-15		12-13	13-14	14-15
TOTAL	0	0	48	TOTAL	0	0	13
NEW	0	0	18	NEW	0	0	7
RETAINED	0	0	30	RETAINED	0	0	6
LOST	0	0	9	LOST	0	0	1
RATIO BOYS TO							
GIRLS			78.7%				21.3%

## COH0077 WEST ELK ADULT

BOYS & GIRLS_8 & UNDER					2 AND 2 CHALLENGE			
	12-13 13-14 14-15			14-15 GOAL	VS. GOAL	VS. ACTUAL	15-16 GOAL	
TOTAL	0	0	70	4	66	70	74	
NEW	0	0	70	2	68	70	72	
RETAINED	0	0	0	2	(2)	0	2	
LOST	0	0	0					

BOYS_8 & UNDER				GIRLS_8 & UNDER				
	12-13	13-14	14-15		12-13	13-14	14-15	
TOTAL	0	0	53	TOTAL	0	0	17	
NEW	0	0	53	NEW	0	0	17	
RETAINED	0	0	0	RETAINED	0	0	0	
LOST	0	0	0	LOST	0	0	0	
RATIO BOYS TO								
GIRLS			75.7%				24.3%	

#### COH0074 WOODLAND PARK

BOYS & GIRLS_8 & UNDER				2 AND 2 CHALLENGE			
	12-13	13-14	14-15	14-15 GOAL	VS. GOAL	VS. ACTUAL	15-16 GOAL
TOTAL	18	17	18	21	(3)	1	22
NEW	3	12	6	14	(8)	(6)	8
RETAINED	15	5	12	7	5	7	14
LOST	25	2	1				

BOYS_8 & UNDER				GIRLS_8 & UNDER			
	12-13	13-14	14-15		12-13	13-14	14-15
TOTAL	16	12	15	TOTAL	2	5	3
NEW	3	8	5	NEW	0	4	1
RETAINED	13	4	10	RETAINED	2	1	2
LOST	24	2	0	LOST	1	0	1
RATIO BOYS TO							
GIRLS			83.3%				16.7%