



























































































## Individual - Overall Results

Pos	Start #	Athlete	Gender	Division	Country		T1		T2		Time
1	1861	Mateusz Gajewski	M	M	 - SWE	00:07:15	00:01:42	00:25:47	00:01:00	00:12:39	00:48:22
2	1871	Cristopher Gustafsson	M	M	 - SWE	00:10:30	00:02:57	00:16:05	00:02:18	00:17:08	00:48:56
3	1927	Ted Aas	M	M	 - SWE	00:08:12	00:01:47	00:29:14	00:01:02	00:15:12	00:55:25
4	1545	Per Markus Jönsson	M	M	 - SWE	00:08:57	00:01:40	00:29:17	00:00:49	00:15:10	00:55:50
5	1751	Anton Nyborg	M	M	 - SWE	00:10:47	00:02:06	00:28:42	00:01:05	00:14:27	00:57:05
6	1399	Elin Brink	F	F	 - SWE	00:09:13	00:01:36	00:30:53	00:01:34	00:14:31	00:57:46
7	1131	Jakob Nilsson	M	M	 - SWE	00:10:59	00:02:00	00:26:57	00:01:19	00:16:47	00:58:01
8	1339	Pétur Sturla Bjarnason	M	M	 - SWE	00:10:31	00:02:32	00:29:20	00:01:36	00:14:14	00:58:11
9	1115	Carl Johan Rydh	M	M	 - SWE	00:09:04	00:01:16	00:29:56	00:00:54	00:17:07	00:58:14
10	1497	Per-Anders Axlund	M	M	 - SWE	00:10:13	00:01:45	00:28:18	00:01:04	00:17:37	00:58:55
11	1441	David Axelsson	M	M	 - SWE	00:10:07	00:01:50	00:31:12	00:01:28	00:15:25	01:00:01
12	1865	Magnus Bremefors	M	M	 - SWE	00:08:23	00:02:03	00:29:33	00:01:33	00:18:45	01:00:15
13	1847	Kasper Appelqvist	M	M	 - SWE	00:09:55	00:01:53	00:31:16	00:00:53	00:16:53	01:00:48
14	1479	Mats Karlsson	M	M	 - SWE	00:10:35	00:01:54	00:30:38	00:00:45	00:17:25	01:01:15
15	1543	Maja Jägerbrink	F	F	 - SWE	00:09:18	00:01:28	00:30:45	00:00:56	00:19:02	01:01:27
16	1771	Marcus Petersson	M	M	 - SWE	00:10:55	00:01:53	00:30:18	00:01:11	00:17:15	01:01:29
17	1733	Johan Högström	M	M	 - SWE	00:08:58	00:02:12	00:29:04	00:01:42	00:19:40	01:01:34
18	1725	David Eriksson	M	M	 - SWE	00:09:26	00:02:19	00:30:34	00:01:04	00:18:29	01:01:51
19	1697	Sophie Deleau	F	F	 - SWE	00:12:43	00:03:29	00:19:50	00:01:29	00:24:24	01:01:54
20	1213	Robin Nilsson	M	M	 - SWE	00:11:09	00:02:05	00:31:23	00:00:58	00:16:49	01:02:23
21	1875	Thomas Rehn	M	M	 - SWE	00:10:24	00:01:52	00:29:13	00:01:20	00:19:37	01:02:24
22	1187	Staffan Berg	M	M	 - SWE	00:11:48	00:01:33	00:30:36	00:01:14	00:17:19	01:02:28
23	1517	Henrik Johansson	M	M	 - SWE	00:10:37	00:02:06	00:31:36	00:01:21	00:16:57	01:02:34
24	1327	Sebastian Berg	M	M	 - SWE	00:10:09	00:02:00	00:30:50	00:01:25	00:18:19	01:02:41
25	1357	Conny Sjöbäck	M	M	 - SWE	00:11:26	00:02:35	00:29:53	00:01:14	00:17:44	01:02:50
26	1889	Tobias Johansson	M	M	 - SWE	00:12:41	00:01:46	00:32:27	00:01:10	00:14:56	01:02:58
27	1707	Mats-Erik Malmberg	M	M	 - SWE	00:11:21	00:01:52	00:31:04	00:01:40	00:17:05	01:02:59































## Individual - Overall Results

Pos	Start #	Athlete	Gender	Division	Country		T1		T2		Time
28	1873	Annika Rehn	F	F	 - SWE	00:09:59	00:01:51	00:31:44	00:01:27	00:18:01	01:03:00
29	1217	Jonas Gustafsson	M	M	 - SWE	00:09:48	00:02:35	00:29:34	00:01:38	00:19:38	01:03:11
30	1641	Anders Tillquist	M	M	 - SWE	00:11:06	00:01:53	00:31:40	00:01:02	00:17:37	01:03:15
31	1171	Cecilia Skånstad	F	F	 - SWE	00:10:53	00:02:54	00:30:53	00:01:30	00:17:20	01:03:29
32	1453	Nathalie Pettersson	F	F	 - SWE	00:09:55	00:02:41	00:30:42	00:01:04	00:19:12	01:03:32
33	1855	Robin Larmerus	M	M	 - SWE	00:11:10	00:02:01	00:30:46	00:01:37	00:18:03	01:03:35
34	1515	Ulrika Hjort	F	F	 - SWE	00:11:12	00:01:57	00:31:19	00:01:18	00:17:59	01:03:42
35	1919	Pija Lavås	F	F	 - SWE	00:09:44	00:02:12	00:31:32	00:01:26	00:19:10	01:04:04
36	1259	William Miller	M	M	 - SWE	00:09:28	00:02:05	00:32:31	00:01:22	00:18:47	01:04:10
37	1179	Christoffer Nilsson	M	M	 - SWE	00:11:08	00:01:43	00:31:39	00:01:19	00:18:25	01:04:11
38	1305	Stefan Håkansson	M	M	 - SWE	00:12:02	00:02:04	00:31:46	00:01:12	00:17:19	01:04:22
39	1687	Pawel DOBEK	M	M	 - SWE	00:11:21	00:02:00	00:30:05	00:01:26	00:19:34	01:04:25
40	1113	Johan Carlstroem	M	M	 - SWE	00:10:32	00:02:01	00:32:25	00:01:06	00:18:24	01:04:27
41	1287	Thomas Steinschaden	M	M	 - SWE	00:14:26	00:02:23	00:29:32	00:01:07	00:17:17	01:04:44
42	1715	Stefan Ericsson	M	M	 - SWE	00:09:27	00:02:41	00:31:01	00:01:46	00:19:59	01:04:51
43	1595	Simon Gottfridsson	M	M	 - SWE	00:09:25	00:02:17	00:31:08	00:01:43	00:20:22	01:04:53
44	1839	Niklas Heinvall	M	M	 - SWE	00:11:51	00:03:15	00:31:16	00:01:28	00:17:16	01:05:04
45	1931	Kantawat Chawaldit	M	M	 - SWE	00:11:33	00:01:59	00:31:43	00:01:07	00:18:50	01:05:09
46	1121	Rebecca Mikkelsen	F	F	 - SWE	00:10:05	00:01:40	00:32:24	00:01:17	00:19:56	01:05:20
47	1623	Urban Kjellin	M	M	 - SWE	00:10:19	00:02:46	00:31:26	00:01:31	00:19:32	01:05:32
48	1803	Jonatan Svahn Dahl	M	M	 - SWE	00:11:54	00:02:39	00:32:26	00:01:56	00:16:40	01:05:33
49	1261	Oskar Beyerböck	M	M	 - SWE	00:09:44	00:01:52	00:34:02	00:01:23	00:18:38	01:05:38
50	1903	Martin Stenvall	M	M	 - SWE	00:10:40	00:02:19	00:32:33	00:01:28	00:18:42	01:05:40
51	1809	Erik Carlson	M	M	 - SWE	00:12:52	00:02:09	00:30:59	00:01:35	00:18:17	01:05:50
52	1565	Lars-Olof Lundquist	M	M	 - SWE	00:12:00	00:02:12	00:30:08	00:01:24	00:20:10	01:05:53
53	1491	Lucas Hallgren	M	M	 - SWE	00:10:39	00:01:45	00:31:41	00:01:23	00:20:31	01:05:56
54	1257	Lars Johansson	M	M	 - SWE	00:11:31	00:02:15	00:29:14	00:01:28	00:21:36	01:06:03































## Individual - Overall Results

Pos	Start #	Athlete	Gender	Division	Country		T1		T2		Time
55	1175	Rickard Horst	M	M	 - SWE	00:10:03	00:01:51	00:32:35	00:01:10	00:20:28	01:06:04
56	1253	David Olsson	M	M	 - SWE	00:10:20	00:03:35	00:32:51	00:01:17	00:18:14	01:06:14
57	1899	Monika Karlsson	F	F	 - SWE	00:10:35	00:02:13	00:31:08	00:01:36	00:20:50	01:06:20
58	1255	ivar carlson	M	M	 - SWE	00:14:27	00:02:42	00:31:57	00:00:53	00:16:25	01:06:22
59	1879	Mats Samuelsson	M	M	 - SWE	00:11:10	00:02:10	00:32:11	00:01:37	00:19:19	01:06:26
60	1239	Stig Wolfgang	M	M	 - SWE	00:11:11	00:02:11	00:32:02	00:01:08	00:19:57	01:06:27
61	1935	Alexander Nilsson	M	M	 - SWE	00:11:02	00:02:21	00:29:41	00:02:30	00:21:00	01:06:32
62	1581	Dominika Zielińska	F	F	 - SWE	00:08:41	00:01:49	00:34:01	00:00:59	00:21:06	01:06:33
63	1199	Sara Strand	F	F	 - SWE	00:10:17	00:02:28	00:32:16	00:01:30	00:20:05	01:06:34
64	1793	Viktor Emlund	M	M	 - SWE	00:11:18	00:02:48	00:33:00	00:01:34	00:18:08	01:06:46
65	1173	Maria Jansson	F	F	 - SWE	00:12:01	00:02:34	00:31:53	00:01:35	00:19:09	01:07:09
66	1649	Jimi Ljungqvist	M	M	 - SWE	00:12:46	00:02:15	00:32:23	00:01:06	00:18:45	01:07:13
67	1909	Lars Emilsson	M	M	 - SWE	00:10:28	00:02:26	00:34:39	00:01:02	00:18:46	01:07:18
68	1669	John Eliasson	M	M	 - SWE	00:12:04	00:02:03	00:31:29	00:01:19	00:20:50	01:07:43
69	1689	Göran Bergström	M	M	 - SWE	00:13:21	00:03:04	00:31:06	00:01:54	00:18:26	01:07:49
70	1503	stefan isaksson	M	M	 - SWE	00:10:46	00:02:30	00:32:00	00:01:53	00:20:52	01:07:59
71	1159	Karl Nordström	M	M	 - SWE	00:12:03	00:01:55	00:34:05	00:01:24	00:18:35	01:08:00
72	1425	Thomas Andersson	M	M	 - SWE	00:11:25	00:04:11	00:31:56	00:01:58	00:18:40	01:08:07
73	1907	Malin Månsson	F	F	 - SWE	00:11:14	00:03:12	00:31:31	00:01:30	00:20:42	01:08:08
74	1347	Jonas Svensson	M	M	 - SWE	00:12:32	00:02:48	00:31:38	00:01:46	00:19:26	01:08:08
75	1645	Christer Bäck	M	M	 - SWE	00:09:34	00:02:03	00:34:53	00:01:44	00:19:57	01:08:08
76	1895	Madeleine Dunsäter	F	F	 - SWE	00:10:58	00:02:14	00:30:39	00:01:21	00:23:03	01:08:13
77	1563	Annah Dusenlund	F	F	 - SWE	00:09:18	00:02:21	00:32:54	00:01:37	00:22:12	01:08:20
78	1177	Johan Kaldner	M	M	 - SWE	00:10:53	00:02:23	00:32:57	00:01:59	00:20:19	01:08:28
79	1695	Hugo Rydeberg	M	M	 - SWE	00:10:21	00:03:43	00:33:51	00:02:25	00:18:11	01:08:29
80	1857	Martin Hornfeldt	M	M	 - SWE	00:11:49	00:02:19	00:31:20	00:02:26	00:20:39	01:08:30
81	1683	David Svensson	M	M	 - SWE	00:12:21	00:02:56	00:36:29	00:01:13	00:15:43	01:08:40































## Individual - Overall Results

Pos	Start #	Athlete	Gender	Division	Country		T1		T2		Time
82	1165	Peter Andersson	M	M	 - SWE	00:09:58	00:01:50	00:33:04	00:01:07	00:22:47	01:08:44
83	1811	Jens Bergh	M	M	 - SWE	00:10:21	00:02:12	00:33:33	00:01:35	00:21:14	01:08:52
84	1533	Olivia Ceréus	F	F	 - SWE	00:08:39	00:01:56	00:34:21	00:01:13	00:22:49	01:08:57
85	1869	Max Nonnen	M	M	 - SWE	00:11:12	00:02:48	00:32:31	00:01:51	00:20:39	01:08:58
86	1461	Linnéa Skärkarl	F	F	 - SWE	00:09:43	00:01:44	00:36:41	00:01:21	00:19:33	01:09:00
87	1585	Malin Persson	F	F	 - SWE	00:11:06	00:03:05	00:32:41	00:01:39	00:20:33	01:09:01
88	1863	Pernilla Svahn	F	F	 - SWE	00:12:51	00:02:13	00:31:56	00:01:46	00:20:19	01:09:04
89	1693	Fredrik Waldemarsson	M	M	 - SWE	00:10:38	00:03:25	00:34:22	00:01:32	00:19:11	01:09:06
90	1127	Annie Jonsson	F	F	 - SWE	00:11:04	00:02:27	00:34:43	00:01:56	00:19:03	01:09:11
91	1559	Daniel Smedjebrink	M	M	 - SWE	00:11:39	00:02:30	00:31:38	00:01:55	00:21:35	01:09:15
92	1639	David Leandersson	M	M	 - SWE	00:09:25	00:03:43	00:33:07	00:03:49	00:19:17	01:09:20
93	1499	Emelie Karlsson	F	F	 - SWE	00:12:33	00:02:27	00:31:27	00:01:17	00:21:42	01:09:24
94	1663	nathalie gilbert	F	F	 - SWE	00:11:18	00:01:33	00:34:30	00:01:09	00:20:57	01:09:25
95	1297	Alva Bäck	F	F	 - SWE	00:10:59	00:01:47	00:32:56	00:01:37	00:22:17	01:09:35
96	1141	Daniel Rydevång	M	M	 - SWE	00:12:32	00:01:57	00:34:31	00:01:18	00:19:21	01:09:36
97	1825	Eyvindur Mandal	M	M	 - SWE	00:10:18	00:01:44	00:35:14	00:01:24	00:21:08	01:09:47
98	1791	Christian Sjöman	M	M	 - SWE	00:10:15	00:02:15	00:33:16	00:02:28	00:21:38	01:09:50
99	1501	kristoffer axelsson	M	M	 - SWE	00:13:24	00:02:39	00:30:36	00:01:42	00:21:39	01:09:56
100	1345	Christina Iwarson	F	F	 - SWE	00:11:58	00:02:07	00:34:25	00:01:29	00:20:17	01:10:13
101	1775	Sara Kristina Charlotta Pfaff	F	F	 - SWE	00:10:14	00:02:44	00:34:47	00:01:39	00:20:54	01:10:17
102	1821	Angeline Elfström	F	F	 - SWE	00:12:17	00:03:03	00:34:10	00:01:30	00:19:20	01:10:17
103	1635	Ludvig Nilsson	M	M	 - SWE	00:10:45	00:03:40	00:33:39	00:01:58	00:20:25	01:10:25
104	1309	Ulf Karlsson	M	M	 - SWE	00:10:50	00:02:06	00:32:45	00:00:58	00:24:09	01:10:45
105	1447	Petter Miller	M	M	 - SWE	00:11:01	00:02:37	00:33:30	00:01:58	00:21:43	01:10:46
106	1887	Fredrik Rahm	M	M	 - SWE	00:11:31	00:04:32	00:34:50	00:01:58	00:17:57	01:10:46
107	1823	Jan Larsson	M	M	 - SWE	00:12:47	00:04:05	00:32:57	00:01:43	00:19:22	01:10:52
108	1389	Jesper Jaensson	M	M	 - SWE	00:11:49	00:02:19	00:34:45	00:01:43	00:20:21	01:10:56































## Individual - Overall Results

Pos	Start #	Athlete	Gender	Division	Country		T1		T2		Time
109	1705	Kristin Sjö	F	F	 - SWE	00:13:24	00:02:40	00:35:09	00:01:01	00:18:51	01:11:03
110	1701	Marcus Printz	M	M	 - SWE	00:12:52	00:02:14	00:33:24	00:01:31	00:21:05	01:11:04
111	1859	Jeannette Lebouille	F	F	 - SWE	00:10:39	00:02:23	00:34:32	00:01:20	00:22:23	01:11:15
112	1485	Jacob Kristoffersson	M	M	 - SWE	00:10:56	00:02:47	00:34:05	00:01:57	00:21:35	01:11:17
113	1815	Eyvindur Hrannar Gunnarsson	M	M	 - SWE	00:11:50	00:03:08	00:36:48	00:01:16	00:18:22	01:11:22
114	1157	Josefine Johansson	F	F	 - SWE	00:14:24	00:02:51	00:34:22	00:01:58	00:17:51	01:11:24
115	275	Jakob Högström	M	Yo2-M	 - SWE	00:11:02	00:03:12	00:35:35	00:01:16	00:20:23	01:11:26
116	1317	Mikael Harmander Salleke	M	M	 - SWE	00:14:27	00:02:28	00:33:06	00:02:14	00:19:15	01:11:27
117	1361	Kristin Bäck	F	F	 - SWE	00:10:51	00:02:19	00:36:06	00:01:20	00:20:59	01:11:33
118	1411	Kalle Elmes	M	M	 - SWE	00:12:00	00:03:01	00:33:57	00:01:20	00:21:38	01:11:55
119	1129	Oskar Josefsson	M	M	 - SWE	00:10:05	00:02:53	00:33:13	00:01:48	00:24:02	01:12:00
120	1939	Johan Klintberg	M	M	 - SWE	00:13:02	00:02:23	00:35:55	00:00:53	00:19:49	01:12:00
121	1459	David Lokrantz	M	M	 - SWE	00:13:11	00:01:48	00:33:37	00:01:38	00:21:48	01:12:01
122	1897	Susanna Zdolsek	F	F	 - SWE	00:09:22	00:02:32	00:36:19	00:01:31	00:22:29	01:12:11
123	1139	Henrik Hansson	M	M	 - SWE	00:11:27	00:03:03	00:33:52	00:01:56	00:21:56	01:12:12
124	1885	Linda Wahlin	F	F	 - SWE	00:10:29	00:02:49	00:35:04	00:01:51	00:22:09	01:12:19
125	1789	Monika Crona	F	F	 - SWE	00:13:04	00:03:06	00:34:30	00:01:52	00:19:52	01:12:22
126	1841	Oscar Lundblad	M	M	 - SWE	00:13:10	00:02:18	00:34:13	00:01:10	00:21:37	01:12:27
127	1251	Therese Karlsson	F	F	 - SWE	00:11:07	00:02:17	00:35:50	00:01:46	00:21:36	01:12:34
128	1851	Linus Kjellsson	M	M	 - SWE	00:11:31	00:02:31	00:34:59	00:01:06	00:22:30	01:12:35
129	1181	Sebastian Lavergren	M	M	 - SWE	00:12:32	00:01:49	00:32:39	00:01:11	00:24:33	01:12:42
130	1431	Per Dahlgren	M	M	 - SWE	00:12:31	00:03:19	00:32:20	00:02:01	00:22:33	01:12:42
131	1535	Sofia Nordbeck	F	F	 - SWE	00:10:17	00:01:55	00:40:11	00:01:26	00:19:00	01:12:47
132	1831	Robert Andersson	M	M	 - SWE	00:09:33	00:04:24	00:33:08	00:02:25	00:23:19	01:12:48
133	1137	Anna Wallin	F	F	 - SWE	00:11:08	00:02:38	00:33:51	00:01:38	00:23:39	01:12:52
134	1901	Lova Jönsson	F	F	 - SWE	00:11:11	00:02:27	00:34:53	00:01:28	00:22:56	01:12:52
135	1703	Jonas Hellberg	M	M	 - SWE	00:12:15	00:02:50	00:33:58	00:01:53	00:22:07	01:13:01

## Individual - Overall Results































Pos	Start #	Athlete	Gender	Division	Country		T1		T2		Time
136	1495	Johan Olsson	M	M	 - SWE	00:10:04	00:03:27	00:37:40	00:02:15	00:19:38	01:13:03
137	1589	Sandra Stark	F	F	 - SWE	00:12:19	00:02:07	00:36:14	00:01:27	00:20:59	01:13:05
138	1579	Thorbjörn Widén	M	M	 - SWE	00:12:14	00:01:38	00:34:31	00:01:42	00:23:03	01:13:06
139	1729	vilmer wikstrom	M	M	 - SWE	00:13:01	00:03:03	00:35:53	00:01:03	00:20:10	01:13:09
140	1929	Jennie Juneberg	F	F	 - SWE	00:14:08	00:02:06	00:34:56	00:01:13	00:20:50	01:13:11
141	1881	Lukas Henningsson	M	M	 - SWE	00:13:17	00:03:26	00:36:06	00:02:04	00:18:20	01:13:11
142	1787	Eric Svensson	M	M	 - SWE	00:12:25	00:04:17	00:32:14	00:02:09	00:22:22	01:13:25
143	1613	Daniel Magnusson Lundgren	M	M	 - SWE	00:12:29	00:02:46	00:35:08	00:02:26	00:20:38	01:13:25
144	1457	Jenny Lindqvist	F	F	 - SWE	00:12:46	00:01:53	00:35:20	00:01:26	00:22:04	01:13:28
145	1275	Samuel Petersson	M	M	 - SWE	00:15:05	00:03:20	00:36:37	00:01:59	00:16:30	01:13:29
146	1149	Andreas Helgesson	M	M	 - SWE	00:11:45	00:02:05	00:38:20	00:00:57	00:20:38	01:13:43
147	1147	Josefin Helgesson	F	F	 - SWE	00:13:32	00:02:16	00:36:23	00:01:10	00:20:25	01:13:44
148	1209	Thelma Olofsson	F	F	 - SWE	00:13:26	00:02:54	00:36:28	00:01:29	00:19:42	01:13:57
149	1395	Stefan Olsson	M	M	 - SWE	00:13:52	00:03:18	00:34:49	00:02:04	00:20:04	01:14:06
150	1483	Fredrik Blomdahl	M	M	 - SWE	00:12:24	00:03:08	00:35:18	00:01:46	00:21:39	01:14:14
151	1731	Ludvig Våpnare	M	M	 - SWE	00:14:21	00:03:32	00:32:36	00:01:45	00:22:05	01:14:17
152	1415	Jörgen Karlsson	M	M	 - SWE	00:14:58	00:02:17	00:35:03	00:01:57	00:20:23	01:14:37
153	1757	Tove Dolff	M	M	 - SWE	00:11:46	00:03:23	00:37:11	00:02:10	00:20:11	01:14:40
154	1245	Martin Breider	M	M	 - SWE	00:10:59	00:02:28	00:33:51	00:01:53	00:25:32	01:14:42
155	1265	Annemari Johansson	F	F	 - SWE	00:11:56	00:03:11	00:33:22	00:01:34	00:24:46	01:14:47
156	1289	John Broman	M	M	 - SWE	00:10:11	00:02:42	00:38:09	00:01:22	00:22:35	01:14:57
157	1373	Madeleine Jarnang	F	F	 - SWE	00:11:45	00:02:53	00:34:52	00:01:30	00:24:15	01:15:14
158	1647	Marcus Johansson	M	M	 - SWE	00:13:49	00:03:39	00:34:05	00:01:23	00:22:23	01:15:17
159	1925	Cristina Fattori	F	F	 - SWE	00:12:54	00:02:27	00:35:15	00:02:09	00:22:36	01:15:21
160	1445	Emma Dahlgren	F	F	 - SWE	00:12:12	00:02:38	00:37:58	00:01:35	00:21:01	01:15:22
161	1709	Pernilla Ek Kalla	F	F	 - SWE	00:14:15	00:03:27	00:35:29	00:01:39	00:20:35	01:15:23
162	1679	Ola Malmkvist	M	M	 - SWE	00:13:36	00:03:14	00:35:04	00:01:24	00:22:09	01:15:25

## Individual - Overall Results

Pos	Start #	Athlete	Gender	Division	Country		T1		T2		Time
163	1355	Torbjörn Madeling	M	M	 - SWE	00:12:27	00:03:14	00:35:41	00:02:04	00:22:15	01:15:39
164	1443	Linda Granlöv	F	F	 - SWE	00:12:15	00:03:02	00:36:14	00:01:53	00:22:20	01:15:42
165	1477	Ola Sjö	M	M	 - SWE	00:16:11	00:03:12	00:32:00	00:02:36	00:21:48	01:15:44
166	1675	Alva Steinvall	F	F	 - SWE	00:11:49	00:02:42	00:38:39	00:01:13	00:21:23	01:15:44
167	1921	Winston Chiang	M	M	 - SWE	00:08:05	00:05:47	00:36:04	00:04:03	00:22:02	01:16:00
168	1727	Fanny Flygare	F	F	 - SWE	00:14:14	00:02:44	00:36:29	00:01:45	00:21:00	01:16:09
169	1193	Malin Gardesten	F	F	 - SWE	00:12:38	00:03:08	00:37:51	00:01:31	00:21:16	01:16:23
170	1523	Emma Gustavsson	F	F	 - SWE	00:10:34	00:02:15	00:37:30	00:01:45	00:24:32	01:16:35
171	1833	Christian Thorssell	M	M	 - SWE	00:12:53	00:03:20	00:35:32	00:01:15	00:23:39	01:16:36
172	1759	Malou Hallström	F	F	 - SWE	00:13:46	00:02:44	00:36:36	00:01:33	00:22:06	01:16:43
173	1237	Stina Svedenås	F	F	 - SWE	00:13:41	00:02:55	00:36:11	00:03:38	00:20:20	01:16:43
174	1439	Tanja Lohtander	F	F	 - SWE	00:12:43	00:02:17	00:35:21	00:01:33	00:24:53	01:16:46
175	1219	Lena Lyrstrand	F	F	 - SWE	00:11:55	00:03:44	00:34:36	00:02:39	00:23:55	01:16:46
176	1933	Fredrik Jonsson	M	M	 - SWE	00:13:13	00:02:58	00:32:57	00:01:45	00:26:02	01:16:54
177	1467	Fredrik Röhl Mohlin	M	M	 - SWE	00:11:49	00:05:14	00:34:35	00:02:13	00:23:12	01:17:00
178	1619	Annie Lejervall	F	F	 - SWE	00:14:16	00:02:37	00:38:17	00:01:38	00:20:13	01:17:00
179	1435	Therese Grandin Nyström	F	F	 - SWE	00:12:09	00:02:47	00:38:48	00:02:01	00:21:19	01:17:02
180	1627	Richard Johansson	M	M	 - SWE	00:14:37	00:02:44	00:35:38	00:01:45	00:22:36	01:17:17
181	1293	Emil Lindström	M	M	 - SWE	00:15:12	00:02:06	00:37:20	00:03:59	00:18:47	01:17:21
182	1681	Lars Larsson	M	M	 - SWE	00:13:25	00:03:06	00:35:51	00:02:09	00:22:59	01:17:28
183	1843	Kajsa Jonsson	F	F	 - SWE	00:12:49	00:02:16	00:38:10	00:01:31	00:22:44	01:17:28
184	1427	Mia Fredriksson	F	F	 - SWE	00:13:06	00:02:27	00:38:07	00:01:49	00:22:08	01:17:34
185	1587	Marie Stigson	F	F	 - SWE	00:15:01	00:02:54	00:34:38	00:02:10	00:22:54	01:17:35
186	1313	Lina Carlsson	F	F	 - SWE	00:10:12	00:03:52	00:39:40	00:01:24	00:22:30	01:17:36
187	1521	Andreas Höglund	M	M	 - SWE	00:13:50	00:02:19	00:35:51	00:01:48	00:24:11	01:17:57
188	1243	Maja Herdinius	F	F	 - SWE	00:17:16	00:02:16	00:35:26	00:01:14	00:21:47	01:17:57
189	1407	Emma Herrlin	F	F	 - SWE	00:13:47	00:03:14	00:37:43	00:02:32	00:20:44	01:17:59

































## Individual - Overall Results































Pos	Start #	Athlete	Gender	Division	Country		T1		T2		Time
190	1183	linus franzen	M	M	 - SWE	00:13:45	00:04:02	00:37:38	00:01:49	00:20:47	01:17:59
191	1267	Cornelia Nilsson	F	F	 - SWE	00:13:12	00:04:53	00:38:37	00:01:45	00:19:37	01:18:02
192	1465	Hans Lundgren	M	M	 - SWE	00:11:15	00:02:49	00:36:25	00:01:58	00:25:41	01:18:06
193	1391	Felix Prag	M	M	 - SWE	00:15:32	00:03:56	00:33:25	00:02:35	00:22:45	01:18:11
194	1249	Emelie Karlsson	F	F	 - SWE	00:12:18	00:03:09	00:38:14	00:01:08	00:23:26	01:18:14
195	1541	Inger Bergström	F	F	 - SWE	00:13:31	00:03:43	00:39:42	00:02:02	00:19:26	01:18:22
196	1569	Yngve Frederich	M	M	 - SWE	00:13:13	00:02:43	00:35:24	00:01:38	00:25:29	01:18:26
197	1629	Hampus Rosvall	M	M	 - SWE	00:13:54	00:02:55	00:37:19	00:02:11	00:22:11	01:18:28
198	1307	Michael Håkansson	M	M	 - SWE	00:13:32	00:03:23	00:39:13	00:01:19	00:21:05	01:18:29
199	1241	Alfred Svensson	M	M	 - SWE	00:14:39	00:02:59	00:38:02	00:01:30	00:21:35	01:18:43
200	1397	Claes Bertilsson	M	M	 - SWE	00:13:06	00:03:38	00:38:46	00:01:08	00:22:08	01:18:44
201	1463	Malin Lundqvist G	F	F	 - SWE	00:13:14	00:03:12	00:37:27	00:00:54	00:23:59	01:18:45
202	1201	Madeleine Löhr Henriksson	F	F	 - SWE	00:17:04	00:02:56	00:34:39	00:01:46	00:22:23	01:18:46
203	1519	Louise Hellström	F	F	 - SWE	00:13:32	00:02:56	00:37:14	00:02:23	00:22:54	01:18:57
204	1125	Johan Norlin	M	M	 - SWE	00:12:07	00:03:10	00:33:29	00:01:59	00:28:15	01:18:58
205	1573	Mike Hjertqvist	M	M	 - SWE	00:12:32	00:03:05	00:38:41	00:01:20	00:23:27	01:19:03
206	1685	Beatrice Edgren	F	F	 - SWE	00:14:22	00:03:08	00:38:12	00:01:50	00:21:34	01:19:04
207	1891	Therese Andersson	F	F	 - SWE	00:15:24	00:03:04	00:37:23	00:01:13	00:22:06	01:19:08
208	1555	per Hallbäcken	M	M	 - SWE	00:14:47	00:03:17	00:37:46	00:01:39	00:21:43	01:19:11
209	1133	Emelie Jacobsson	F	F	 - SWE	00:12:09	00:02:07	00:38:08	00:01:24	00:25:25	01:19:12
210	1227	Terese Pettersson	F	F	 - SWE	00:13:14	00:03:04	00:39:50	00:01:01	00:22:09	01:19:16
211	1487	Fredrik Hellström	M	M	 - SWE	00:14:26	00:03:33	00:33:47	00:02:10	00:25:23	01:19:17
212	1893	Clas Dahlberg	M	M	 - SWE	00:12:41	00:04:09	00:36:52	00:02:09	00:23:30	01:19:18
213	1337	Sara Rosén	F	F	 - SWE	00:13:35	00:03:06	00:40:15	00:00:58	00:21:30	01:19:23
214	1207	Andreas Roos	M	M	 - SWE	00:13:46	00:02:30	00:37:28	00:01:29	00:24:14	01:19:24
215	1711	Nea Fredholm	F	F	 - SWE	00:11:59	00:03:15	00:38:09	00:02:06	00:23:58	01:19:25
216	1387	Marie-louise Lindblom	F	F	 - SWE	00:12:46	00:02:29	00:34:34	00:02:30	00:27:12	01:19:28

































## Individual - Overall Results

Pos	Start #	Athlete	Gender	Division	Country		T1		T2		Time
217	1575	Johan Ceedigh	M	M	 - SWE	00:14:34	00:02:11	00:35:52	00:02:05	00:24:52	01:19:32
218	1923	LI Persson	F	F	 - SWE	00:14:18	00:02:56	00:36:15	00:02:01	00:24:10	01:19:38
219	1229	Anton Roos	M	M	 - SWE	00:13:01	00:02:51	00:39:04	00:01:12	00:23:32	01:19:38
220	1835	Minna Alves	F	F	 - SWE	00:12:15	00:02:39	00:38:12	00:01:43	00:25:00	01:19:47
221	1221	Kim Petersson	M	M	 - SWE	00:13:56	00:02:21	00:38:28	00:00:59	00:24:13	01:19:54
222	1699	Johan Ljungholm	M	M	 - SWE	00:13:13	00:03:37	00:34:48	00:02:21	00:26:03	01:20:01
223	1583	Bo Sundstedt	M	M	 - SWE	00:13:02	00:05:37	00:37:06	00:01:39	00:22:44	01:20:05
224	1283	Jakob Windfors	M	M	 - SWE	00:13:58	00:03:32	00:40:08	00:01:29	00:21:02	01:20:07
225	1325	Nina Bergöö	F	F	 - SWE	00:14:01	00:03:30	00:40:03	00:01:46	00:20:50	01:20:09
226	1781	Noah Ask	M	M	 - SWE	00:15:20	00:07:34	00:35:47	00:03:27	00:18:08	01:20:15
227	1917	Elna Hägglund	F	F	 - SWE	00:13:15	00:02:57	00:38:58	00:01:59	00:23:12	01:20:18
228	1763	Christina Eriksson	F	F	 - SWE	00:12:34	00:02:53	00:40:00	00:01:05	00:23:55	01:20:24
229	1653	Annelie Franzén-Eriksson	F	F	 - SWE	00:14:07	00:03:08	00:35:30	00:01:30	00:26:12	01:20:25
230	1197	Niclas Frank	M	M	 - SWE	00:16:09	00:03:51	00:34:18	00:01:59	00:24:14	01:20:28
231	1777	Cecilia Tillgren	F	F	 - SWE	00:11:49	00:02:56	00:42:05	00:01:57	00:21:43	01:20:29
232	1143	Jill Lundin	F	F	 - SWE	00:13:52	00:02:41	00:34:40	00:01:49	00:27:45	01:20:44
233	1215	Lovisa Johnsson	F	F	 - SWE	00:12:48	00:02:33	00:37:58	00:01:52	00:25:52	01:21:01
234	1659	Alma Hodzic	F	F	 - SWE	00:11:19	00:03:53	00:38:34	00:02:04	00:25:14	01:21:02
235	1151	Manda Andreasson Haglund	F	F	 - SWE	00:14:39	00:03:13	00:37:23	00:01:58	00:23:55	01:21:07
236	1371	Peter Röhl	M	M	 - SWE	00:12:21	00:03:39	00:35:21	00:02:31	00:27:21	01:21:10
237	1827	Björn Relefors	M	M	 - SWE	00:16:31	00:04:09	00:34:50	00:02:17	00:23:30	01:21:16
238	1469	Jesper Lindberg	M	M	 - SWE	00:11:51	00:03:35	00:39:07	00:01:43	00:25:13	01:21:28
239	1163	Daniel Björnsson	M	M	 - SWE	00:13:30	00:04:15	00:37:20	00:02:09	00:24:21	01:21:33
240	1765	Helena Kullman	F	F	 - SWE	00:12:41	00:03:12	00:38:14	00:01:57	00:25:36	01:21:39
241	1511	Emma Nilsson	F	F	 - SWE	00:12:07	00:02:51	00:39:46	00:01:43	00:25:24	01:21:48
242	1455	Hanna Ivarsson	F	F	 - SWE	00:13:25	00:02:39	00:41:21	00:02:00	00:22:28	01:21:51
243	1853	Carina Strand	F	F	 - SWE	00:14:28	00:04:45	00:36:32	00:02:59	00:23:11	01:21:52































## Individual - Overall Results

Pos	Start #	Athlete	Gender	Division	Country		T1		T2		Time
244	1723	Elin Wiklander	F	F	 - SWE	00:14:00	00:03:07	00:38:05	00:02:50	00:23:57	01:21:57
245	1599	Timmy Hall	M	M	 - SWE	00:13:02	00:03:42	00:38:30	00:01:43	00:25:26	01:22:20
246	1153	Johan Fransson	M	M	 - SWE	00:15:54	00:02:57	00:41:42	00:01:52	00:20:05	01:22:29
247	1273	Sandra Wesslund	F	F	 - SWE	00:13:03	00:02:25	00:39:49	00:02:17	00:25:01	01:22:33
248	1717	Moa Ahlin	F	F	 - SWE	00:14:15	00:02:49	00:36:24	00:01:07	00:28:06	01:22:39
249	1807	Póra Matthíasdóttir	F	F	 - SWE	00:10:59	00:04:05	00:44:52	00:02:06	00:20:49	01:22:50
250	1161	Evelina Magnusson	F	F	 - SWE	00:14:30	00:04:05	00:38:16	00:01:40	00:24:30	01:22:58
251	1655	Jonna Helgesson	F	F	 - SWE	00:15:06	00:02:41	00:41:34	00:01:14	00:22:34	01:23:06
252	1401	Madeleine Jonsson	F	F	 - SWE	00:13:14	00:02:29	00:38:43	00:02:25	00:26:19	01:23:08
253	1877	Stina Främst	F	F	 - SWE	00:13:44	00:04:56	00:38:12	00:02:38	00:23:41	01:23:09
254	1755	Josefin Holmersson	F	F	 - SWE	00:14:49	00:03:00	00:40:55	00:01:13	00:23:19	01:23:14
255	1753	Mikael Johansson	M	M	 - SWE	00:13:38	00:04:10	00:40:21	00:01:41	00:23:30	01:23:18
256	1475	Tomas Österström	M	M	 - SWE	00:14:06	00:02:40	00:38:49	00:02:27	00:25:42	01:23:42
257	1591	Anders Sävenryd	M	M	 - SWE	00:15:12	00:04:17	00:37:41	00:02:39	00:24:17	01:24:04
258	1607	Amanda Axelsson	F	F	 - SWE	00:11:34	00:04:03	00:41:41	00:02:18	00:24:29	01:24:04
259	1295	Annelie Pettersson	F	F	 - SWE	00:13:30	00:02:48	00:38:12	00:01:39	00:28:01	01:24:09
260	1195	Helena Henriksson	F	F	 - SWE	00:14:51	00:02:51	00:40:24	00:01:55	00:24:09	01:24:09
261	1291	Karin Fransson	F	F	 - SWE	00:14:33	00:03:48	00:40:51	00:01:32	00:23:30	01:24:11
262	1335	Ola Hasselbom	M	M	 - SWE	00:17:24	00:04:01	00:38:21	00:02:06	00:22:21	01:24:11
263	1417	Benny Lindblom	M	M	 - SWE	00:16:14	00:03:50	00:35:18	00:02:23	00:26:37	01:24:19
264	1331	Lotta Lövenklev	F	F	 - SWE	00:14:15	00:03:07	00:39:10	00:01:17	00:26:41	01:24:28
265	1223	Malin Snygg Fagéus	F	F	 - SWE	00:13:32	00:03:46	00:39:31	00:02:33	00:25:33	01:24:53
266	1489	Jennie Sjö	F	F	 - SWE	00:16:11	00:03:56	00:37:05	00:02:11	00:25:33	01:24:54
267	1611	Kent Sening	M	M	 - SWE	00:17:38	00:03:03	00:35:35	00:01:34	00:27:15	01:25:02
268	1603	Jens Hägerbrand	M	M	 - SWE	00:14:49	00:03:26	00:39:18	00:01:38	00:26:06	01:25:15
269	1529	Anna Åstrand	F	F	 - SWE	00:15:15	00:03:12	00:41:12	00:01:32	00:24:32	01:25:41
270	1247	Jörgen Gustafsson	M	M	 - SWE	00:15:52	00:04:22	00:36:51	00:02:19	00:26:20	01:25:42































## Individual - Overall Results

Pos	Start #	Athlete	Gender	Division	Country		T1		T2		Time
271	1311	Per Håkansson	M	M	 - SWE	00:16:45	00:06:44	00:37:25	00:02:30	00:22:26	01:25:47
272	1343	Carina Herdinius	F	F	 - SWE	00:14:34	00:02:55	00:41:36	00:02:10	00:24:39	01:25:52
273	1617	Lovisa Klang	F	F	 - SWE	00:15:33	00:03:26	00:42:28	00:01:35	00:22:53	01:25:53
274	1615	Johanna Strümpel	F	F	 - SWE	00:15:36	00:03:18	00:41:30	00:01:25	00:24:06	01:25:53
275	1203	Karolina Johansson	F	F	 - SWE	00:15:59	00:02:50	00:40:41	00:02:06	00:24:21	01:25:55
276	1277	Viktoria Franzén	F	F	 - SWE	00:17:04	00:03:07	00:39:46	00:02:04	00:23:58	01:25:56
277	1883	Mikael Petersson	M	M	 - SWE	00:14:58	00:04:59	00:37:04	00:03:02	00:25:58	01:26:00
278	1369	Moa Gustavsson	F	F	 - SWE	00:15:08	00:02:55	00:41:34	00:01:36	00:25:01	01:26:13
279	1783	Henrik Ling	M	M	 - SWE	00:16:29	00:03:25	00:37:29	00:01:32	00:27:20	01:26:13
280	1233	Kristin Sjögren	F	F	 - SWE	00:13:41	00:03:12	00:41:25	00:02:32	00:25:42	01:26:30
281	1231	Maria Askebring	F	F	 - SWE	00:14:06	00:02:58	00:43:28	00:01:58	00:24:01	01:26:30
282	1795	Camilla Olofsson	F	F	 - SWE	00:14:17	00:03:14	00:41:32	00:02:38	00:25:03	01:26:42
283	1481	AnnaCarin Karlsson Arvidsson	F	F	 - SWE	00:14:08	00:03:54	00:37:55	00:01:49	00:29:01	01:26:45
284	1867	Elsa Mandal Hreggvidsdottir	F	F	 - SWE	00:14:54	00:02:43	00:41:20	00:01:39	00:26:12	01:26:47
285	1351	Wilma Silvander	F	F	 - SWE	00:11:24	00:03:20	00:40:07	00:02:08	00:29:50	01:26:48
286	1281	Ulric Ågren	M	M	 - SWE	00:13:11	00:04:45	00:37:30	00:02:36	00:28:48	01:26:48
287	1329	Kristina Konigsson	F	F	 - SWE	00:13:27	00:03:10	00:40:55	00:01:32	00:28:12	01:27:14
288	1493	Daniel Karlsson	M	M	 - SWE	00:13:41	00:04:22	00:42:58	00:02:22	00:24:01	01:27:23
289	1509	Josef Anderberg	M	M	 - SWE	00:13:35	00:03:34	00:40:46	00:03:03	00:26:56	01:27:52
290	1135	Gustav Andersson	M	M	 - SWE	00:17:00	00:08:10	00:40:34	00:01:57	00:20:14	01:27:54
291	1849	Aleksandar Pajevic	M	M	 - SWE	00:15:45	00:04:09	00:41:48	00:01:19	00:25:00	01:27:58
292	1365	Helene Siwertson	F	F	 - SWE	00:12:38	00:04:00	00:40:11	00:02:45	00:28:36	01:28:08
293	1363	Gitten Gleisner	F	F	 - SWE	00:13:04	00:03:41	00:38:42	00:02:44	00:29:59	01:28:09
294	1271	Silvana Lundgren	F	F	 - SWE	00:14:40	00:03:09	00:37:30	00:01:38	00:31:29	01:28:24
295	1561	Serhat Aslan	M	M	 - SWE	00:18:44	00:04:11	00:42:32	00:02:43	00:20:44	01:28:52
296	1191	Petra Gustafsson	F	F	 - SWE	00:14:33	00:02:55	00:39:51	00:02:09	00:29:28	01:28:53
297	1739	Per Styrilin	M	M	 - SWE	00:10:14	00:02:51	00:37:34	00:01:29	00:37:00	01:29:07







## Individual - Overall Results

Pos	Start #	Athlete	Gender	Division	Country		T1		T2		Time
298	1609	Peter Agnehamn	M	M	 - SWE	00:17:22	00:03:41	00:35:53	00:02:57	00:29:39	01:29:30
299	1785	Sofia Näslund	F	F	 - SWE	00:15:07	00:04:27	00:42:12	00:02:22	00:25:26	01:29:32
300	1745	Marie-Louise Larsson	F	F	 - SWE	00:13:52	00:03:16	00:42:17	00:01:41	00:28:40	01:29:44
301	1743	Ulf Eriksson	M	M	 - SWE	00:13:53	00:03:18	00:42:21	00:02:38	00:27:35	01:29:44
302	1813	Helena Norrgård	F	F	 - SWE	00:14:24	00:03:58	00:42:03	00:02:18	00:27:08	01:29:49
303	1315	Kerstin Krogager	F	F	 - SWE	00:13:39	00:03:43	00:42:33	00:02:32	00:27:27	01:29:51
304	1671	Maria Weister	F	F	 - SWE	00:13:00	00:03:20	00:39:37	00:01:53	00:32:11	01:29:58
305	1691	Anna Rydeberg	F	F	 - SWE	00:13:29	00:05:05	00:41:39	00:02:24	00:27:38	01:30:13
306	1393	Margot Prag	F	F	 - SWE	00:15:35	00:04:19	00:40:50	00:01:56	00:27:42	01:30:21
307	1429	Sofi Hellström	F	F	 - SWE	00:15:50	00:03:17	00:39:42	00:02:59	00:29:15	01:31:00
308	1593	Pamela Nilsson	F	F	 - SWE	00:15:14	00:04:15	00:39:36	00:02:57	00:29:01	01:31:02
309	1913	Nellie Hanberger	F	F	 - SWE	00:12:34	00:04:41	00:43:49	00:01:37	00:28:51	01:31:30
310	1539	Sara Smedjebrink	F	F	 - SWE	00:14:21	00:04:12	00:42:46	00:01:46	00:28:35	01:31:38
311	1225	Per-Ola Olofsson	M	M	 - SWE	00:14:42	00:04:22	00:38:49	00:02:43	00:31:22	01:31:57
312	1747	Lena Elmdahl	F	F	 - SWE	00:14:02	00:04:04	00:41:02	00:03:07	00:30:04	01:32:17
313	1601	Pontus Hägerbrand	M	M	 - SWE	00:13:15	00:04:47	00:44:06	00:02:05	00:28:19	01:32:30
314	1385	Emelie Manfred	F	F	 - SWE	00:14:24	00:03:56	00:42:02	00:02:25	00:29:46	01:32:31
315	1713	Petronella Artebrant	F	F	 - SWE	00:15:01	00:02:52	00:44:06	00:01:10	00:29:40	01:32:46
316	1367	Margaretha Bodén	F	F	 - SWE	00:16:40	00:04:15	00:40:51	00:01:38	00:29:49	01:33:12
317	1643	Sylwia Rogowicz	F	F	 - SWE	00:14:21	00:03:38	00:46:18	00:02:29	00:26:38	01:33:23
318	1527	Magnus Fransson	M	M	 - SWE	00:14:02	00:02:15	00:43:15	00:02:09	00:32:08	01:33:46
319	1189	sisse Handrup	F	F	 - SWE	00:17:32	00:04:09	00:40:15	00:02:42	00:29:16	01:33:52
320	1637	Joakim Olsson	M	M	 - SWE	00:17:35	00:04:59	00:39:59	00:02:14	00:29:12	01:33:57
321	1551	Simon Karlsson	M	M	 - SWE	00:16:32	00:03:35	00:43:53	00:02:19	00:28:07	01:34:24
322	1169	Daniel Hultenius	M	M	 - SWE	00:15:59	00:07:04	00:37:23	00:02:04	00:32:39	01:35:07
323	1761	Tobias Conwaliemark	M	M	 - SWE	00:18:38	00:04:02	00:39:29	00:02:44	00:30:16	01:35:07
324	1279	Kristina Lundin	F	F	 - SWE	00:14:46	00:05:21	00:47:21	00:02:13	00:27:06	01:36:46

## Individual - Overall Results

Pos	Start #	Athlete	Gender	Division	Country		T1		T2		Time
325	1505	Tina Kempe	F	F	 - SWE	00:16:46	00:03:24	00:43:55	00:01:49	00:30:57	01:36:48
326	1507	Ingegerd Kristoffersson	F	F	 - SWE	00:23:41	00:04:17	00:38:43	00:03:38	00:26:37	01:36:53
327	1721	Simon Karlsson	M	M	 - SWE	00:18:14	00:07:53	00:40:47	00:01:40	00:28:31	01:37:02
328	1353	Anja Danielsson	F	F	 - SWE	00:18:33	00:04:18	00:40:36	00:01:22	00:32:36	01:37:22
329	1433	Hans Andersson	M	M	 - SWE	00:19:58	00:04:14	00:39:45	00:03:01	00:30:42	01:37:38
330	1421	Johan Andersson	M	M	 - SWE	00:19:57	00:04:17	00:38:53	00:03:57	00:30:36	01:37:38
331	1719	Robin Sevborn	M	M	 - SWE	00:17:24	00:07:39	00:39:12	00:02:45	00:30:42	01:37:41
332	1379	Lisa Gjein	F	F	 - SWE	00:17:39	00:04:50	00:41:10	00:02:26	00:32:04	01:38:07
333	1525	Susanne Palmberg	F	F	 - SWE	00:18:12	00:04:13	00:43:26	00:02:36	00:30:04	01:38:28
334	1409	Martin Jonsson	M	M	 - SWE	00:14:39	00:07:03	00:38:56	00:05:26	00:32:46	01:38:48
335	1381	Mats Jonsson	M	M	 - SWE	00:15:01	00:04:28	00:37:14	00:07:42	00:34:40	01:39:03
336	1741	Ann-Louise Forsström	F	F	 - SWE	00:14:28	00:04:27	00:42:26	00:03:01	00:35:02	01:39:22
337	1263	Judie Månsson	F	F	 - SWE	00:16:57	00:06:22	00:42:29	00:01:25	00:32:15	01:39:26
338	1423	Anneli Hellgren	F	F	 - SWE	00:26:09	00:04:52	00:43:06	00:01:40	00:24:02	01:39:45
339	1403	Annette Tuneskog	F	F	 - SWE	00:16:22	00:05:03	00:43:25	00:01:49	00:33:24	01:40:01
340	1631	Göran Almqvist	M	M	 - SWE	00:21:47	00:09:12	00:37:24	00:06:39	00:26:19	01:41:20
341	1805	Madeleine Carlqvist	F	F	 - SWE	00:17:05	00:06:16	00:48:03	00:01:48	00:28:12	01:41:22
342	1437	Marielle Svensson	F	F	 - SWE	00:19:32	00:04:15	00:42:43	00:02:01	00:33:25	01:41:55
343	1817	Lars Andersson	M	M	 - SWE	00:15:11	00:06:01	00:44:08	00:02:59	00:38:02	01:46:20
344	1819	Linda Andersson	F	F	 - SWE	00:15:13	00:06:01	00:44:08	00:02:57	00:38:03	01:46:20
345	1769	Frida Stenlund	F	F	 - SWE	00:14:09	00:07:52	00:48:42	00:02:15	00:36:30	01:49:26
346	1773	Lena Stenlund	F	F	 - SWE	00:14:08	00:07:56	00:48:37	00:02:17	00:36:30	01:49:27
347	1829	Fredrik Almqvist	M	M	 - SWE	00:21:47	00:06:14	00:49:39	00:03:35	00:29:32	01:50:46
348	1657	Gentiana Ibishi	F	F	 - SWE	00:20:53	00:04:32	00:50:52	00:02:08	00:36:14	01:54:37
349	1557	Katrin Karlsson	F	F	 - SWE	00:22:11	00:04:55	00:51:40	00:01:39	00:40:57	02:01:20
DNF	1597	Emelie Nordquist	F	F	 - SWE	00:14:18	00:04:05	00:39:27			
DNF	1837	Kornelia Petersson	F	F	 - SWE	00:08:56	00:04:05		20:13:15		

## Individual - Overall Results

Pos	Start #	Athlete	Gender	Division	Country		T1		T2		Time
DNF	1845	Hans Nilsson	M	M	 - SWE						
DNS	1211	Maria Almstedt	F	F	 - SWE						
DNS	1537	Marcus Palmberg	M	M	 - SWE						